

TOWN OF DURHAM 8 Newmarket Road Durham, NH 03824 Tel: 603-868-5571 Fax: 603-868-1858 www.ci.durham.nh.us

<u>NOTICE:</u> Although members of the Town Council will be meeting in the Council chambers, the Council meetings are still available for members of the public to participate via Zoom or in-person.

AGENDA

DURHAM TOWN COUNCIL Monday, September 11, 2023 Durham Town Hall - Council Chambers <u>7:00 PM</u>

- <u>NOTE:</u> The Town of Durham requires 48 hours notice if special communication aids are needed.
- I. Call to Order
- II. Town Council grants permission for fewer than a majority of Councilors to participate remotely
- **III. Roll Call of Members.** Those members participating remotely state why it is not reasonably practical for them to attend the meeting in-person
- IV. Approval of Agenda
- V. Special Announcements Moment of silence for 9/11 victims & families
- VI. Public Comments (*) Please state your name and address before speaking
- VII. Report from the UNH Student Senate External Affairs Chair or Designee
- **VIII. Unanimous Consent Agenda** (*Requires unanimous approval. Individual items may be removed by any councilor for separate discussion and vote*)
 - A. Shall the Town Council upon recommendation of the Assessor and consent of the Administrator, approve the included FY 2023 property tax abatement recommendations in the total amount of \$27,221.00?
 - B. Shall the Town Council, upon recommendation of the Administrator, approve a Supplemental Property Tax Warrant for FY 2023 and authorize the Administrator to sign said Supplemental Property Tax Warrant to commit a supplemental tax bill totaling \$20,648.00 on properties owned by Young Drive LLC, located at 29 & 31 Young Drive, 34 & 36 Young Drive, 30 & 32 Young Drive and 18 & 20 Young Drive, Durham, NH, Tax Map 107, Lots 96, 98, 99, and 102?
 - C. Shall the Town Council cancel the Town Council meeting of September 18, 2023?
 - D. Shall The Town Council schedule Special Meeting Dates on November 13 and December 11, 2023 for the Purpose of Deliberating the Proposed FY 2024 Operating, Capital, and Special Fund Budgets and the 2024-2033 Capital Improvement Plan, and schedule a Public Hearing on the Proposed FY 2024 Budget and 2024-2033 Capital Improvement Plan for Monday, November 13, 2023?

IX. Committee Appointments – None

X. Presentation Items

- A. Receive report on Land Stewardship Subcommittee activities and projects Ann Welsh, Chair
- B. Receive report on Parks & Recreation Committee activities and projects Cathy Leach, Chair
- C. Presentation on Police Department Survey results by Andrew E. Smith, Ph.D. Director, UNH Survey Center

XI. Unfinished Business

Public Hearing & Action on Ordinance #2023-07 to Amend Section 132-1 "Blind Exemption" and Section 132-2 "Disabled Exemption" and Section 132-3 "Elderly Exemption", Chapter 132 "Tax Exemptions and Credits" of the Durham Town Code Relating to Exemption Amounts, Income Thresholds, and Asset.

- XII. Approval of Minutes August 14, 2023
- XIII. Councilor and Town Administrator Roundtable
- XIV. New Business
- XV. Nonpublic Session (if required)
- XVI. Extended Councilor and Town Administrator Roundtable (if required)
- XVII. Adjourn (NLT 10:30 PM)

(*) The public comment portion of the Council meeting is to allow members of the public to address matters of public concern regarding town government for up to 5 minutes. Obscene, violent, disruptive, disorderly comments, or those likely to induce violence, disruption or disorder are not permitted and will not be tolerated. Complaints regarding Town staff should be directed to the Administrator.



TOWN OF DURHAM

8 Newmarket Road Durham, NH 03824 Tel: 603-868-5571 Fax: 603-868-1858 www.ci.durham.nh.us

AGENDA ITEM: #8A&B TS

DATE: September 11, 2023

COUNCIL COMMUNICATION

INITIATED BY: Jim Rice, Assessor

AGENDA ITEM: A. SHALL THE TOWN COUNCIL UPON RECOMMENDATION OF THE ASSESSOR AND CONSENT OF THE ADMINISTRATOR, APPROVE THE INCLUDED FY 2023 PROPERTY TAX ABATEMENT RECOMMENDATIONS IN THE TOTAL AMOUNT OF \$27,221.00?

> B. SHALL THE TOWN COUNCIL, UPON RECOMMENDATION OF THE ADMINISTRATOR, APPROVE A SUPPLEMENTAL PROPERTY TAX WARRANT FOR FY 2023 AND AUTHORIZE THE ADMINISTRATOR TO SIGN SAID SUPPLEMENTAL PROPERTY TAX WARRANT TO COMMIT A SUPPLEMENTAL TAX BILL TOTALING \$20,648.00 ON PROPERTIES OWNED BY YOUNG DRIVE LLC, LOCATED AT 29 & 31 YOUNG DRIVE, 34 & 36 YOUNG DRIVE, 30 & 32 YOUNG DRIVE AND 18 & 20 YOUNG DRIVE, DURHAM, NH, TAX MAP 107, LOTS 96, 98, 99, AND 102?

<u>CC PREPARED BY:</u>	Jim Rice, Assessor

<u>CC PRESENTED BY:</u> Todd Selig, Town Administrator Jim Rice, Assessor

AGENDA DESCRIPTION:

On January 11, 2023, the Durham Planning Board approved the "conversion of five existing duplexes on separate lots to two-unit condominiums" on Young Drive in Durham. According to the "terms and conditions" of the Board's approval under section 2 "<u>Recording</u>" the "Notice of Decision shall be recorded at the Strafford County Register of Deeds with each set of the condominium documents".

The Planning Boards Notice of Decision was recorded at the Strafford County Registry of Deeds on January 26, 2023 (Book 5091, Page 445) by Mr. Francis Chase, Agent for the owner Young Drive

Council Communication, 9/11/2023 – Page 2 Re: Approve FY 2023 Property Tax Abatements

LLC. However, the condominium documents were <u>not</u> recorded with the Notice of Decision as a condition of approval.

Based on the recorded Notice of Decision without realizing the condo documents were not recorded, the Durham Assessing Office converted each duplex building into condominiums and the 2023 preliminary property tax bills were issued for each condominium. All property tax bills have been paid in full.

It was recently brought to the attention of the Assessor's Office from the sale of 34 & 36 Young Drive as a duplex, that the owner has chosen to sell these buildings as duplexes and not condominiums. After conferring with Durham's legal counsel, it has been advised that since the owner never recorded the condominium documents as ordered, the buildings are not legally condominiums. They are still duplexes.

For accurate billing and accounting purposes, each building must be converted from 8 condexes back to 4 duplexes in the assessing software, revising the assessments as duplexes. Due to these revised assessments, a supplemental warrant must also be issued to the tax collector to collect what the actual property tax should have been for each duplex. Any overage that has been paid from the preliminary bill will be credited toward the final property tax bill.

Therefore, it is requested that the Durham Town Council grant the following abatement amounts in the "2023 Preliminary Tax Collected as Condex" column and apply the collected taxes to the "Revised Duplex" according to their new map/lot numbers and associated building addresses. Any overages paid from their preliminary payment will be credited as a pre-payment toward their final 2023 property tax bill in December.

Map/Lot as Condex	Address as Condex	Assessment as Condex	2023 Tax Rate June Bill	2023 Preliminary Tax Collected as Condex	Revised Map/Lot as Duplex	Revised Address as Duplex	Revised Assessment as Duplex	2023 Tax Rate June Bill	Supplemental Tax to be Collected	Tax Credit to be Applied to 2023 Final Tax Bill
107-96-1-A	29 Young Drive	\$225,500		\$3,276	107.05	30 2 31 V	£353.300	*****	44.444	£1.407
107-96-1-8	31 Young Drive	\$230,200	\$14.525	\$3,344	107-96	29 & 31 Young Drive	\$352,700	\$14.525	\$5,123	\$1,497
			Total:	\$6,620		10 S				
107-98-1-A	34 Young Drive	\$244,400		\$3,551						
107-98-1-8	36 Young Drive	\$241,000	\$14.525	\$3,500	107-98	34 & 36 Young Drive	\$359,900	\$14.525	\$5,228	\$1,823
			Total:	\$7,051						
107-99-1-A	30 Young Drive	\$232,800		\$3,381	107.00					
107-99-1-B	32 Young Drive	\$233,900	\$14.525	\$3,398	107-99	30 & 32 Young Drive	\$355,500	\$14.525	\$5,164	\$1,615
			Total:	\$6,779						
107-102-1-A	18 Young Drive	\$233,400		\$3,391						44.644
107-102-1-8	20 Young Drive	\$232,700	\$14.525	\$3,380	107-102	18 & 20 Young Drive	\$353,400	\$14.525	\$5,133	\$1,638
			Total:	\$6,771		840 - CA		Total:	\$20,648	\$6,573

LEGAL AUTHORITY:

RSA 76:16 describes the process for the apportionment, assessment, and abatement of property taxes.

LEGAL OPINION:

N/A

FINANCIAL DETAILS:

As part of the FY 2023 budget, the Town of Durham has appropriated \$75,000 to be used for tax abatement/appeal purposes. To date, the Town has abated \$6,195.09 to taxpayers who have appealed their assessments with the municipality, to the Board of Tax and Land Appeals or Superior Court.

SUGGESTED ACTION OR RECOMMENDATIONS:

MOTION #1:

The Durham Town Council does hereby, upon recommendation of the Assessor and consent of the Administrator, approve the included FY 2023 property tax abatement recommendations in the total amount of \$27,221.00.

<u>MOTION #2:</u>

The Durham Town Council does hereby, upon recommendation of the Administrator, approve a Supplemental Property Tax Warrant for FY 2023 and authorize the Administrator to sign said Supplemental Property Tax Warrant to commit a supplemental tax bill totaling \$20,648.00 on properties owned by Young Drive LLC, located at 29 & 31 Young Drive, 34 & 36 Young Drive, 30 & 32 Young Drive and 18 & 20 Young Drive, Durham, NH, Tax Map 107, Lots 96, 98, 99, and 102.

ABATEMENT OF REAL ESTATE TAX

DATE: August 31, 2023

TOWN OF: Durham

FROM: Jim Rice, CNHA

OWNER: Young Drive, LLC PO Box 2815 Seabrook, NH 03874

PID(S):	PROPERTY LOCATION(S) :
107-96-1-A&B	29 & 31 Young Drive
107-98-1-A&B	34 & 36 Young Drive
107-99-1-A&B	30 & 32 Young Drive
107-102-1-A&B	18 & 20 Young Drive

On January 11, 2023, the Durham Planning Board approved the "conversion of five existing duplexes on separate lots to two-unit condominiums" on Young Drive in Durham. According to the "terms and conditions" of the Board's approval under section 2 "<u>Recording</u>" the "Notice of Decision shall be recorded at the Strafford County Register of Deeds with each set of the condominium documents".

The Planning Boards Notice of Decision was recorded at the Strafford County Registry of Deeds on January 26, 2023 (Book 5091, Page 445) by Mr. Francis Chase, Agent for the owner Young Drive LLC. However, the condominium documents were <u>not</u> recorded with the Notice of Decision as a condition of approval.

Based on the recorded Notice of Decision without realizing the condo documents were not recorded, the Durham Assessing Office converted each duplex building into condominiums and the 2023 preliminary property tax bills were issued for each condominium. All property tax bills have been paid in full.

It was recently brought to the attention of the Assessor's Office from the sale of 34 & 36 Young Drive as a duplex, that the owner has chosen to sell these buildings as duplexes and not condominiums. After conferring with Durham's legal counsel, it has been advised that since the owner never recorded the condominium documents as ordered, the buildings are not legally condominiums. They are still duplexes.

For accurate billing and accounting purposes, each building must be converted back to duplexes, generating only one property tax bill instead of two per building. The property taxes collected for each building as condos will be applied to each building as a duplex. Any changes to the property taxes because of the change in assessment will self-correct when the final tax bill is issued in December with the new 2023 tax rate.

Therefore, it is requested that the Durham Town Council grant the following abatement amounts in the "2023 Preliminary Tax Collected as Condex" column and apply the collected taxes to the "Revised Duplex" according to their new map/lot numbers and associated building addresses. Any overages paid from their preliminary payment will be credited toward their final 2023 property tax bill in December.

Map/Lot as Condex	Address as Condex	Assessment as Condex	2023 Tax Rate June Bill	2023 Preliminary Tax Collected as Condex	Revised Map/Lot as Duplex	Revised Address as Duplex	Revised Assessment as Duplex	2023 Tax Rate June Bill	Supplemental Tax to be Collected	Tax Credit to be Applied to 2023 Final Tax Bill
107-96-1-A	29 Young Drive	\$225,500	*****	\$3,276	101.05	Sector on succession	6 14 T 1 1000	*****	22.045	41.007
107-96-1-B	31 Young Drive	\$230,200	\$14.525	\$3,344	107-96	29 & 31 Young Drive	\$352,700	\$14.525	\$5,123	\$1,497
			Total:	\$6,620						
107-98-1-A	34 Young Drive	\$244,400		\$3,551						
107-98-1-B	36 Young Drive	\$241,000	\$14.525	\$3,500	107-98	34 & 35 Young Drive	\$359,900	\$14.525	\$5,228	\$1,823
			Total	\$7,051		a				
107-99-1-A	30 Young Drive	\$232,800		\$3,381				*****		
107-99-1-8	32 Young Drive	\$233,900	\$14.525	\$3,398	107-99	30 & 32 Young Drive	\$355,500	\$14.525	\$5,164	\$1,615
			Total:	\$6,779						
107-102-1-A	18 Young Drive	\$233,400		53,391	107.107		4 4 4 4 4 4 M 10 10 10 10 10 10 10 10 10 10 10 10 10		er	41.648
	20 Young Drive	\$232,700	\$14.525	\$3,380	107-102	18 & 20 Young Drive	\$353,400	\$14.525	\$5,133	\$1,638
	2		Total:	56,771	1		S	Total:	\$20,648	\$6,573

Abatement Request: GRANTED/DENIED

Date: _____

_

(Selectmen/Assessor Signature)

Map/Lot as Condex	Address as Condex	Assessment as Condex	2023 Tax Rate June Bill	2023 Preliminary Tax Collected as Condex	Map	vised /Lot as ıplex	Revised Address as Duplex	Revised Assessment as Duplex	2023 Tax Rate June Bill	Supplemental Tax to be Collected	Tax Credit to be Applied to 2023 Final Tax Bill
107-96-1-A 107-96-1-B	29 Young Drive 31 Young Drive	\$225,500 \$230,200	\$14.525	\$3,276 \$3,344	10	7-96	29 & 31 Young Drive	\$352,700	\$14.525	\$5,123	\$1,497
	51 Toung Drive	9230,200	Total:	\$6,620		ļ					
107-98-1-A 107-98-1-B	34 Young Drive 36 Young Drive		\$14.525	\$3,551 \$3,500	10	7-98	34 & 36 Young Drive	\$359,900	\$14.525	\$5,228	\$1,823
			Total:	\$7,051							
107-99-1-A 107-99-1-B	30 Young Drive 32 Young Drive	\$232,800 \$233,900	\$14.525	\$3,381 \$3,398	10	7-99	30 & 32 Young Drive	\$355,500	\$14.525	\$5,164	\$1,615
			Total:	\$6,779							
107-102-1-A 107-102-1-B	18 Young Drive 20 Young Drive	\$233,400 \$232,700	\$14.525	\$3,391 \$3,380	107	7-102	18 & 20 Young Drive	\$353,400	\$14.525	\$5,133	\$1,638
			Total:	\$6,771					Total:	\$20,648	\$6,573



TOWN OF DURHAM

8 Newmarket Road Durham, NH 03824 Tel: 603-868-5571 Fax: 603-868-1858 www.ci.durham.nh.us



DATE: September 11, 2023

COUNCIL COMMUNICATION

INITIATED BY: Todd I. Selig, Administrator

AGENDA ITEM: C. SHALL THE TOWN COUNCIL CANCEL THE TOWN COUNCIL MEETING OF SEPTEMBER 18, 2023?

> D. SHALL THE TOWN COUNCIL SCHEDULE SPECIAL MEETING DATES ON NOVEMBER 13 AND DECEMBER 11, 2023 FOR THE PURPOSE OF DELIBERATING THE PROPOSED FY 2024 OPERATING, CAPITAL, AND SPECIAL FUND BUDGETS AND THE 2024-2033 CAPITAL IMPROVEMENT PLAN, AND SCHEDULE A PUBLIC HEARING ON THE PROPOSED FY 2024 BUDGET AND 2024-2033 CAPITAL IMPROVEMENT PLAN FOR MONDAY, NOVEMBER 13, 2023?

<u>CC PREPARED BY:</u> Karen Edwards, Administrative Assistant

PRESENTED BY: Todd I. Selig, Administrator

AGENDA DESCRIPTION:

Due to the fact that there is no pending business for the September 18, 2023 Town Council meeting, it is recommended that the meeting be cancelled.

The proposed FY 2024 Operating Budgets and 2024-2033 Capital Improvement Plan are in the development phase and will be ready for presentation to the Town Council for the meeting on Monday, November 6, 2023.

Historically, the Town Council has held meetings on Monday evenings as needed throughout the months of November and December, excluding holidays, until the budget and CIP have been adopted.

Council Communication, 09/11/23 - Page 2

Re: Schedule Special Meeting Dates for Budget Deliberations and Schedule Budget Public Hearing

LEGAL AUTHORITY:

Section 5.3 "Budget hearings" of the Durham Town Charter:

"The Town Council shall hold in convenient places as many public hearings on the budget as it deems necessary, but at least one (1) public hearing on the budget shall be held at least fourteen (14) days before its final adoption by the Council at such time and place, convenient to the public, as the Council shall direct. Notice of such public hearing, together with a copy of the budget as submitted, shall be posted in two (2) public places and published once at least one (1) week in advance by the Town Clerk."

Section 5.4 "Final date for budget adoption" of the Durham Town Charter:

"The budget shall be adopted not later than the last workday of the preceding fiscal year....Failure by the Council to adopt a budget by the deadline established in this section will establish the budget as recommended by the Administrator as the adopted budget."

Section 5.8 "Capital Improvement Plan" of the Durham Town Charter:

- "A. The Town Administrator, after consultation with the Planning Board, shall prepare and submit to the Council a capital improvements plan at least one (1) month prior to the final date for submission of the budget. The capital improvements program shall include:
 - 1. A clear summary of its contents.
 - 2. A list of all capital improvements, including major replacements, which are proposed to be undertaken during the next six (6) fiscal years, including but not limited to equipment, sewer and water mains or facilities, roads, sidewalks, bicycle paths or lanes, public open spaces and recreation facilities, new police and/or fire stations and other new public facilities and major items of equipment, with appropriate supporting information as to the necessity for such improvements.
 - 3. Cost estimates methods of financing and a recommended time schedule for each such improvement.
 - 4. The estimated annual cost of operating and maintaining the facilities to be constructed or acquired.
- B. The capital improvements plan shall be based on a period of not less than six (6) years and shall include reference to or be influenced by, where appropriate, the Town Master/Comprehensive Plan.
- C. The above information may be revised and extended each year with regard to capital improvements still pending or in process of construction or acquisition.

LEGAL OPINION:

N/A

FINANCIAL DETAILS:

N/A

Council Communication, 09/11/23 - Page 3

Re: Schedule Special Meeting Dates for Budget Deliberations and Schedule Budget Public Hearing

SUGGESTED ACTION OR RECOMMENDATIONS:

MOTION #1:

The Durham Town Council does hereby cancel the Town Council meeting for September 18, 2023.

MOTION #2:

The Durham Town Council does hereby set Monday, November 13, 2023 and Monday, December 11, 2023, as Budget Worksessions in addition to its regular legislative meeting dates, to deliberate, discuss, and take action on the proposed FY 2024 Operating, Capital, and Special Fund Budgets and 2024-2033 Capital Improvement Plan.

<u>MOTION #3:</u>

The Durham Town Council does hereby schedule a Public Hearing for the proposed FY 2023 Operating, Capital, and Special Fund Budgets and the 2024-2033 Capital Improvement Plan for Monday, November 13, 2023, in accordance with Section 5.3 "Budget Hearings" of the Durham Town Charter.



TOWN OF DURHAM

8 Newmarket Road Durham, NH 03824 Tel: 603-868-5571 Fax: 603-868-1858 www.ci.durham.nh.us

AGENDA ITEM: #10A TS

DATE: September 11, 2023

COUNCIL COMMUNICATION

INITIATED BY: Todd Selig, Administrator

AGENDA ITEM: RECEIVE ANNUAL REPORT FROM THE LAND STEWARDSHIP SUBCOMMITTEE – ANN WELSH, CHAIR

<u>CC PREPARED BY:</u> Karen Edwards, Administrative Assistant

PRESENTED BY: Ann Welsh, Chair, Land Stewardship Subcommittee

AGENDA DESCRIPTION:

Section 11.1 (I) of the Durham Town Charter used to require that the Town Council meet annually with all Chairpersons of standing Town committees to review significant actions taken by the committees, projects currently under discussion, and anticipated activities for the coming year. At the March 10, 2020 Town Election, Charter amendment (Article 16 on the ballot) was adopted which amended the language within this section to now read:

I. On an annual basis, Chairs of the Town of Durham committees will be provided the opportunity to present to the Town Council any significant actions or projects taken by their respective committee. This report can be in the form of a written summary or a formal presentation. No action is required if there is nothing of significance to report, although the Town Council can ask for a presentation if there is interest.

Ann Welsh has been invited to attend Monday night's Town Council meeting to provide a brief update to Council members regarding the Land Stewardship Subcommittee's current activities.

LEGAL AUTHORITY:

Section 11.1 (I) of the Durham Town Charter.

LEGAL OPINION: N/A

FINANCIAL DETAILS: N/A

SUGGESTED ACTION OR RECOMMENDATIONS:

No formal action required. Receive presentation from Land Stewardship Subcommittee Chair, Ann Welsh, and hold question and answer session if desired.



8 Newmarket Road Durham, NH 03824 Tel: 603-868-5571 Fax: 603-868-1858 www.ci.durham.nh.us

AGENDA ITEM: #10B TS

DATE: September 11, 2023

COUNCIL COMMUNICATION

INITIATED BY: Todd Selig, Administrator

AGENDA ITEM: RECEIVE ANNUAL REPORT FROM THE PARKS & RECREATION COMMITTEE – CATHY LEACH, CHAIR

<u>CC PREPARED BY:</u> Karen Edwards, Administrative Assistant

PRESENTED BY: Cathy Leach, Chair, Parks & Recreation Committee

AGENDA DESCRIPTION:

Section 11.1 (I) of the Durham Town Charter used to require that the Town Council meet annually with all Chairpersons of standing Town committees to review significant actions taken by the committees, projects currently under discussion, and anticipated activities for the coming year. At the March 10, 2020 Town Election, Charter amendment (Article 16 on the ballot) was adopted which amended the language within this section to now read:

I. On an annual basis, Chairs of the Town of Durham committees will be provided the opportunity to present to the Town Council any significant actions or projects taken by their respective committee. This report can be in the form of a written summary or a formal presentation. No action is required if there is nothing of significance to report, although the Town Council can ask for a presentation if there is interest.

Cathy Leach has been invited to attend Monday night's Town Council meeting to provide a brief update to Council members regarding the Parks & Recreation Committee's current activities.

LEGAL AUTHORITY:

Section 11.1 (I) of the Durham Town Charter.

LEGAL OPINION: N/A

FINANCIAL DETAILS: N/A

SUGGESTED ACTION OR RECOMMENDATIONS:

No formal action required. Receive presentation from Parks & Recreation Committee Chair, Cathy Leach, and hold question and answer session if desired.

DURHAM PARKS & RECREATION COMMITTEE

REPORT TO TOWN COUNCIL – January – August 2023 September 11, 2023

Accomplishments:

- Supported the Parks & Recreation Department by volunteering at community events such as the Annual Egg Hunt, Memorial Day, Durham Day, Downtown Trick or Treat, Frost Fest, and the new Durham Dash 5k road race.
- Developed committee goals that align with and support Town Council goals.
- Committee spent much of its time from fall 2022 April 2023 reviewing a comprehensive proposal from the UNH Applied Recreation Research Collaborative (ARRC) for a Community Needs Assessment and Visitor Use Management Study. The primary focus will be on Jackson's Landing and Woodridge Park; community input will also be gathered regarding recreational programming.
 - Extensive review and questions to ARRC directors: Nov April
 - ARRC Directors attend committee meeting: February
 - Committee voted unanimously to recommend the DPR Director request approval of the ARRC proposal to the Town Administrator: April
 - \circ $\,$ DPR Director reported that Administrator Selig approved the proposal: June
- Approved request from DPR Director to use committee funds for the purchase of an inflatable Gaga Pit for use in summer camps, additional youth programs and community events.
- As of April, the committee is at full membership (7 regular members; 3 alternate members).

Meetings:

- Receive report and notice of upcoming events from DPR Director at each meeting. Some information/data highlights (Jan Aug):
 - Summary of DPR programs (reported at August meeting):
 - 40 youth opportunities/566 youth registrations (excluding summer camp)
 - 45 adult opportunities/372 adult registrations
 - 11 community events through 2023
 - 215 families participated in a DPR partnership with Gunstock Ski Area
 - Summer Camp:
 - 10 weeks/469 registrations
 - Collaborations with ORCSD REACH, Seven Rivers Paddling, Let Go Your Mind
 - Department Partnerships: work with over 12 schools/orgs to offer broad programming, after-school programs, and teacher workshop days
 - o Over 4,000 members on Rec Desk, departmental registration system
 - o 1,000 members subscribed to email newsletter

PARKS & RECREATION COMMITTEE – Town Council Report – 2

- Received season-end report (Oct 2022-March 2023) from Bill Page, Churchill Rink manager, at April meeting. Some information/data highlights:
 - Failure and repair of chiller barrel (refrigeration) resulted in a delayed opening and an unbudgeted cost; no use of reserve funding was necessary.
 - Programming/services include public skating, skate rental, stick & puck, pond hockey, drop-in hockey, concessions, skate sharpening, Slush Cup event, and Teen, All Ages, and Family Skates. Also host skating lessons offered by ORYA.
 - Some Stats:
 - Attendance at all public sessions: over 11,000
 - Hours Rented for Hockey: 718
 - Private Party Rentals: 35
 - Season Pass Holders: 334
 - Net profit (unaudited): \$5,401 (decrease due to chiller barrel repair)
- The committee receives regular Land Stewardship Subcommittee reports from member Mike Drooker.

2023 Continuing Work:

- Support the Director in working with UNH ARRC for community needs assessment.
- Provide advisory support for Director and staff in budget & CIP planning.
- Support the Director and Rink Manager in forming a working & fundraising group for future rink renovation planning.
- Collaborate with Durham Businesses for Community Events.
- Develop programmatic and data reporting for Town staff, Town Council, and residents.

Submitted 9/7/23 Cathy Leach, Chair



TOWN OF DURHAM 8 Newmarket Road

Durham, NH 03824 Tel: 603-868-5571 Fax: 603-868-1858 www.ci.durham.nh.us



DATE: September 11, 2023

COUNCIL COMMUNICATION

INITIATED BY:	Rene Kelley, Chief of Police
	PRESENTATION BY DR ANDREW SMITH I

AGENDA ITEM: PRESENTATION BY DR. ANDREW SMITH, UNH SURVEY CENTER, REGARDING THE FINDINGS OF THE 2023 DURHAM POLICE DEPARTMENT COMMUNITY SURVEY

<u>CC PREPARED BY:</u> Rene Kelley, Chief of Police

PRESENTED BY:Rene Kelley, Chief of Police
Dr. Andrew Smith, UNH Survey Center

AGENDA DESCRIPTION:

The Durham Police Department has conducted a survey exercise that is designed to offer anonymous responses to questions pertaining to the delivery of law enforcement services in Durham. This process has been accomplished eight times since 1999 in cooperation on and off with the Survey Department at the University of New Hampshire.

Dr. Andrew Smith, a Durham resident, is the Director of the UNH Survey Center. The Survey Center is a non-partisan, academic public opinion research center for governments, not for profits, and faculty researchers. Historically, the Survey Center has assisted the police with its community survey by assigning a graduate student to conduct the survey, correlate data, and compile the report, which is attached for the Council's information. Council Communication, 09/11/2223 – Page 2 Re: Presentation of 2023 Police Community Survey

Dr. Smith is also an Associate Research Professor in the UNH Department of Political Science. His research has focused on survey methodology, elections, and public policy. The Survey Center is nationally known for its election polling and has consistently conducted the most accurate polling in New Hampshire elections. In recent years, the Survey Center has conducted polls for CNN, Fox News, WCVB in Boston, WMUR in Manchester, KYW in Philadelphia, USA Today, the Boston Globe, and the Philadelphia Inquirer.

Dr. Smith and UNH Student Matthew Demarest, also a Durham resident and ORHS graduate, will attend Monday evening's meeting to provide a brief overview of the survey results to Councilors.

LEGAL AUTHORITY:

N/A

LEGAL OPINION: N/A

FINANCIAL DETAILS:

N/A

SUGGESTED ACTION OR RECOMMENDATIONS:

No formal action is required. Receive presentation by Dr. Smith of the UNH Survey Center relative to the findings of the 2023 Durham Police Community Survey, hold a discussion, and ask questions accordingly.



The Survey Center

2023 Durham Police Department Community Survey

By

Matthew Demarest J. Mitchell Scacchi, M.A. Zachary S. Azem, M.A. Andrew E. Smith, Ph.D. University of New Hampshire Survey Center

May 2023

The University of New Hampshire Survey Center

The UNH Survey Center is an independent, non-partisan academic survey research organization and division of the UNH College of Liberal Arts.

The Survey Center conducts telephone, mail, web, and intercept surveys, as well as focus groups and other qualitative research for university researchers, government agencies, public non-profit organizations, private businesses and media clients.

Our senior staff have over 50 years' experience in designing and conducting custom research on a broad range of political, social, health care, and other public policy issues.

Dr. Andrew E. Smith, Director UNH Survey Center 9 Madbury Road, Suite 402 Durham, New Hampshire 03824 603-862-2226 Andrew.Smith@unh.edu

Table of Contents

Executive Summary	3
Key Findings	3
Appendix A: Charts	8
Appendix B: Detailed Tabular Results	52
Appendix C: Survey Instruments	138

2023 Durham Police Department Community Survey

Executive Summary

The University of New Hampshire Survey Center conducted a community survey on behalf of the Durham Police Department to better understand the community's attitudes toward safety issues in Durham. This survey has been conducted several times since 2000, most of the questions included on the survey have been asked on every iteration of the survey although there have been minor modifications of the questionnaire for the most recent survey.

Survey invitations were mailed to 3,742 Durham households on March 10th, 2023, followed by an email invitation to the 3,457 members of the Town's newsletter email list on March 13th. Reminders were sent on March 20th, March 27th, and March 31st, and the survey was closed on April 10th. Nine hundred forty (940) respondents completed the survey, yielding a response rate of 25%. Three in five (63%) completed the survey from the mail, or links to the online version, which were included on the mail version, social media, or the *Friday Updates*. The remainder (37%) responded from the town's email list.

An analysis was done to understand if there are any significant differences based on the methodology used to interview respondents, only 7 of 79 questions showed a significant difference between mail and town list respondents, about what would be expected at random.

The following figures display survey results for each question. Appendix A contains charts, Appendix B contains detailed tabular results, Appendix C contains the open-ended responses, and Appendix D contains both the online and mail survey instruments. Due to rounding, percentages may not sum to 100%.

Key Findings

Section 1: How safe do you consider yourself in Durham?

Overall, residents of Durham maintain they feel safe in Durham, with an increase in residents reporting they feel "very safe". (Figure 1)
Virtually all Durham residents (100%) reported they felt "safe" or "very safe" in their homes. (Figure 2)
Most Durham residents believe that crime in Durham has stayed the same over the last year (88%) (Figure 6)
Most Durham residents (97%) have not changed their activities in Durham because of crime.

(*Figure 7*) *(Figure 7*) *(Figure 7)*

Virtually no Durham residents have considered moving (<1%) due to crime in Durham. (*Figure 8*)

<u>Section 2: How concerned are you about the following situations in Durham during *daytime* hours?</u>

Overall, residents of Durham report they don't feel concerned about many of the asked situations during the day and feel less concerned than 2016.

More Durham residents reported they were "not concerned" compared to the 2016 version of the survey when asked about their concern regarding "having your home burglarized" 81% from 68% and "driving through Durham" during the day 81% from 70%. (*Figure 10 & 13*)

Durham residents are most concerned about "children being exposed to drugs" with 48% responding they are "concerned" or "very concerned", however this is a drop from 2016 when 63% of respondents responded the same way. (*Figure 9 & 15*)

Residents of Durham also have some concerns over "bicycling in Durham" and "having their vehicle vandalized, broken into, or stolen" with 28% and 27% respectively responding they are "concerned" or "very concerned". (*Figure 12 & 21*)

Section 3: How concerned are you about the following situations in Durham during *nighttime* hours?

Overall, residents of Durham feel more concerned about many of the situations during the night versus the day, but many of the same concerns continue. Residents however report they are less concerned about many of these situations compared to 2016.

Durham residents were most concerned about "children being exposed to drugs" as 48% were "concerned" or "very concerned". (*Figure 22*)

Respondents reported being the next most concerned about "bicycling in Durham" at night with 44% responding "concerned" or "very concerned". (*Figure 22*)

The other major concern for Durham residents was "having your vehicle vandalized, broken into, or stolen" at night with 33% being "concerned" or "very concerned". (*Figure 22*)

The biggest change from 2016 was "children being exposed to drugs" at night which went from 37% responding "not concerned" to 53% in 2023, an increase of 16%. (*Figure 28*)

This was followed by "having your home burglarized" at night which went from 58% responding "not concerned" to 72% in 2023, an increase of 14%. (*Figure 23*)

Other significant changes involved concerns over "children in danger" and "driving through Durham" at night in which the percentage who are "not concerned" increased by 11% since 2016. (*Figure 27 & 26*)

Lastly, "bicycling in Durham" and "walking in Durham" at night also saw an increase of 9% and 10% respectfully of respondents saying they are "not concerned" compared to 2016. (*Figure 25 & 24*)

Section 4: To what extent do you believe the issues listed below are a problem in Durham?

Overall, Durham residents were most concerned about: "speeding cars/screeching tires", "pedestrians crossing road outside of crosswalks", "cars not yielding to pedestrians", "cars not yielding to bicyclists", "internet/computer 'scams'/crimes", "telephone 'scams'/crimes", and "scooterists and/or bicyclists not following traffic laws or driving in an unsafe manner". Durham residents were most concerned about "pedestrians crossing road outside of crosswalks" with 68% saying they felt it was a "significant" or "somewhat" of an issue in Durham. (Figure 35)

Two-thirds (67%) of respondents responded they felt "speeding cars/screeching tires" and "internet/computer "scams"/crimes" were a "significant" or "somewhat" of an issue in Durham. (*Figure 37 & 57*)

Two-thirds (66%) of Durham residents responded they felt "telephone "scams"/crimes" was a "significant" or "somewhat" of an issue in Durham. (*Figure 58*)

Sixty-five percent of respondents responded they felt "cars not yielding to pedestrians" and "cars not yielding to bicyclists", were a "significant" or "somewhat" of an issue in Durham. (*Figure 45 & 46*)

Lastly, 63% felt "scooterists and/or bicyclists not following traffic laws or driving in an unsafe manner" was a "significant" or "somewhat" of an issue in Durham. (*Figure 59*) The biggest change from 2016 was "parking and traffic problems" which saw the percent of respondents who selected "insignificant" increase by 20% from 36% in 2016 to 56% in 2023. (*Figure 43*)

The next biggest changes were for "illegal drug possession and use", and "public drinking/intoxication" with both seeing a 15% increase in respondents who selected "insignificant" compared to 2016. (*Figure 38 & 50*)

Lastly, "Skateboarding on streets, sidewalks, parking lots" saw a 14% increase from 2016 in respondents who selected "insignificant". (*Figure 56*)

The biggest growth in concern since 2016 came from "internet/computer 'scams'/crimes" which saw an 11% increase in the number of residents who responded "significant" or "somewhat" from 56% to 67%. (*Figure 57*)

Section 5: Experience with Durham Police Department

Among those who have had contact with the Durham Police Department, opinions are very positive.

Just over half (54%) of respondents reported having contact with the Durham Police Department in the past 3 years. (*Figure 60*)

Nearly all (96%) of those who reported having contact with the police felt they were treated professionally, with dignity and respect. (*Figure 61*)

Lastly, nearly all (97%) responded that they felt the police responded faster than expected or the time was about right. (*Figure 62*)

Section 6: Overall perception of the Durham Police Department

The perception of the Durham Police Department remains very high with Durham residents. Durham residents in general also had very high perceptions of the police with 97% responding that the Durham Police Department is responsive to their needs and 96% would not hesitate to call the Durham Police Department. (Figure 63 & 64)

Of the 4% that would hesitate to call the police, the most common reasons were "Negative comment about police, in general" (15%), "Not responsive to concerns" (15%), "Don't want to be a burden (12%), "Negative comment about Durham police" (12%) and "Trust issues (12%). (*Figure 64 & 65*)

Durham residents are also very happy with the services and community outreach the department provides to the community with 95% responding the Durham Police Department provides "Excellent" or "Good" services to the community, and 89% saying the Durham Police Department is "Excellent" or "Good" with community outreach. (*Figure 66 & 67*)

Section 7: Topical issues

Stop signs get the most support from Durham residents for use for traffic calming methods. Overall, residents believe the Durham Police are honest and ethical, show concern for the rights of members of the community and are fair.

Three in five (61%) of residents said they "agree" or "strongly agree" with the use of stop signs for traffic calming, compared to 50% agreeing with the use of speed tables and 42% agreeing with the use of round-abouts. (*Figure 68*)

The majority of Durham residents believe the Durham Police are "honest and ethical" (83%), "show concern for your rights as a member of the community" (81%), and "show interest in being fair" (74%). (*Figure: 68*)

Durham residents are less likely to say they believe the "Town of Durham is working diligently to address the safety needs of bicyclists" with only (43%) saying they "agree" or "strongly agree", compared to 58% in 2016 However nearly half (46%) of respondents responded "neutral" compared to 29% in 2016, while those who disagree with this statement (11%) has remained constant. (*Figure 75*)

Durham residents are more likely to believe that new student apartments worsen the look and feel of the town with 43% saying worsen and only 29% saying improved compared to 33% and 50% respectively in 2016. (*Figure 76*)

Residents are far more likely to receive information about the Town of Durham from the "Friday Updates", (77%) than from any other source. (*Figure 78*)

A majority of respondents responded "don't know/not sure" when asked about their perception of the Durham Police Department's budget (56%) and its social media usage (55%). (*Figure* 77 & 79)

In the open-ended question where respondents were given a chance to mention something that wasn't asked that they would like the Durham Police to be aware of, the most common responses included compliments and thank-you for the Durham Police (7%), concerns over speeding (5%), issues with the department and policing (4%). followed by suggestions for speed control/traffic management and suggestions for service at both (3%). (*Figure 80*)

Section 8: Residential status

Residential status stays largely unchanged compared to 2016. Most respondents are older with few UNH students participating in the survey.

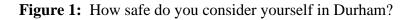
Most respondents still report owning their home (85%) however, 8% of respondents chose the new option of "other". (*Figure 82*)

Only 12% of respondents indicated that they were under the age of 40 while 61% of respondents reported being over the age of 60, and only 2% indicated they were students at the University of New Hampshire, largely unchanged from 2016. (*Figure 83 & 84*)

Three-quarters (77%) of respondents reported having no children under the age of 18 in their household. (*Figure 85*)

More respondents reported being female (54%) compared to male (42%), while 4% chose the new survey options of "Transgender", "Gender Expansive", or "Prefer not to say". (*Figure 86*)

Appendix A: Charts



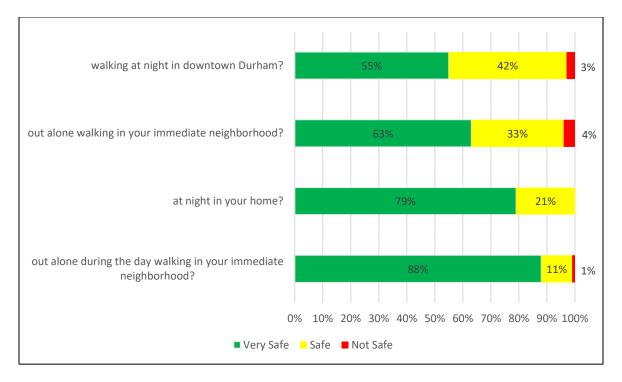
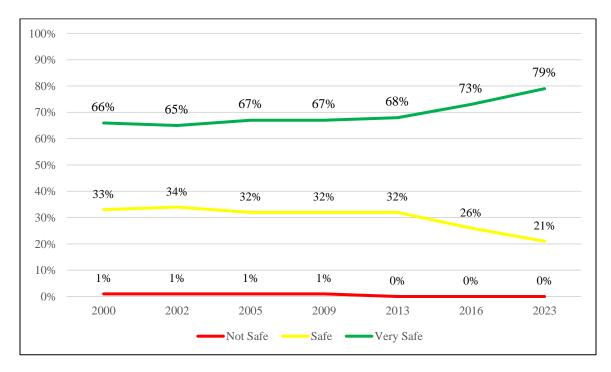


Figure 2: How safe do you feel at night in your home?



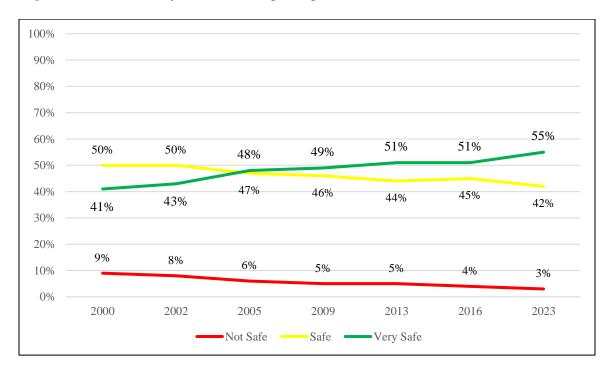


Figure 3: How safe do you feel walking at night in downtown Durham?

Figure 4: How safe do you feel out alone at night walking in your immediate neighborhood?

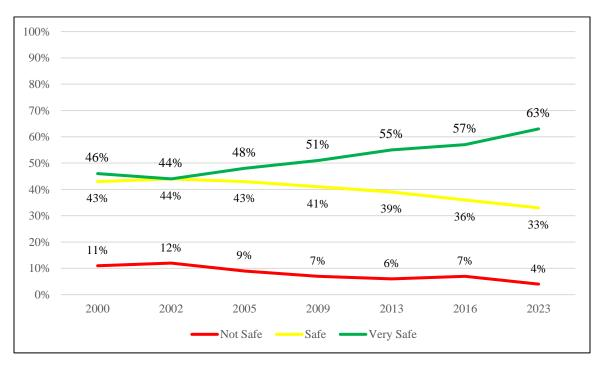




Figure 5: How safe do you feel out alone during the day walking in your immediate neighborhood?

Figure 6: Do you think crime in Durham has increased, decreased, or stayed the same over the last 12 months?

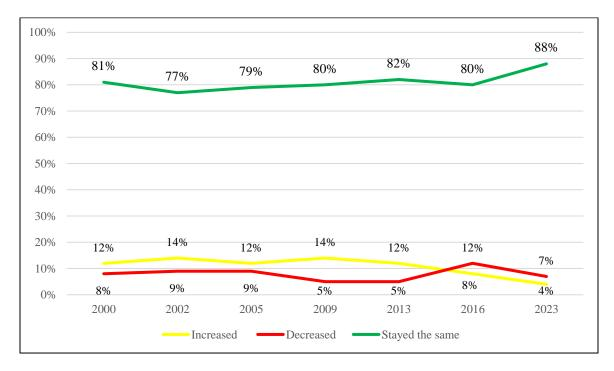


Figure 7: Have you limited, changed, or curtailed your activities in Durham because you are concerned about crime?

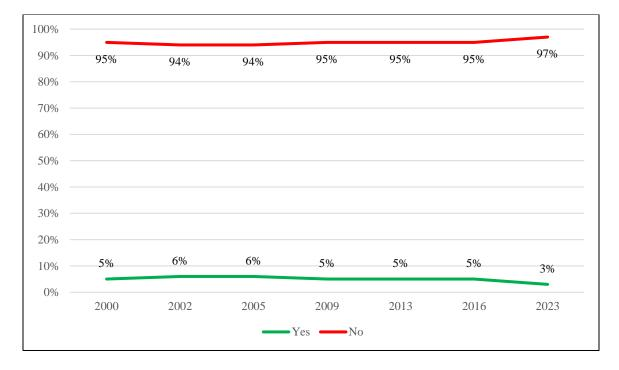


Figure 8: Do you feel that crime is such an issue in Durham that you have considered moving?

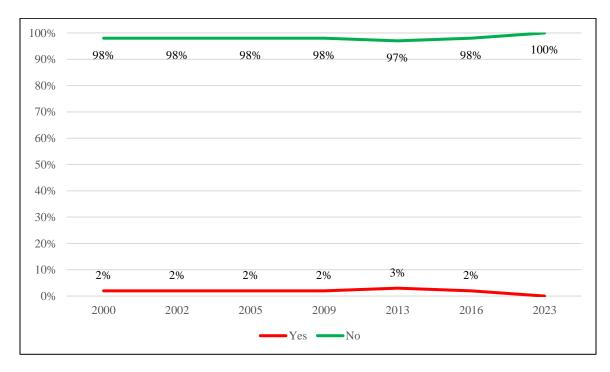


Figure 9: How concerned are you about the following situations in Durham during <u>*day-time*</u> hours?

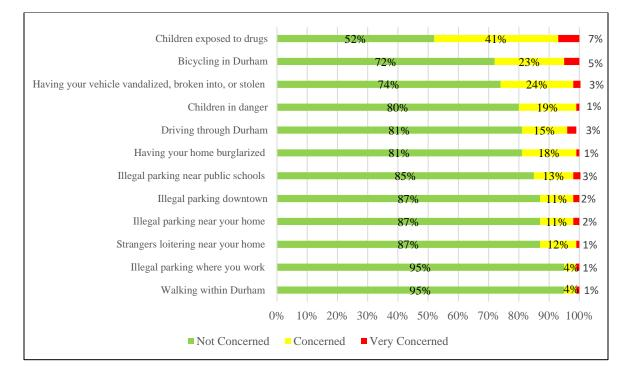
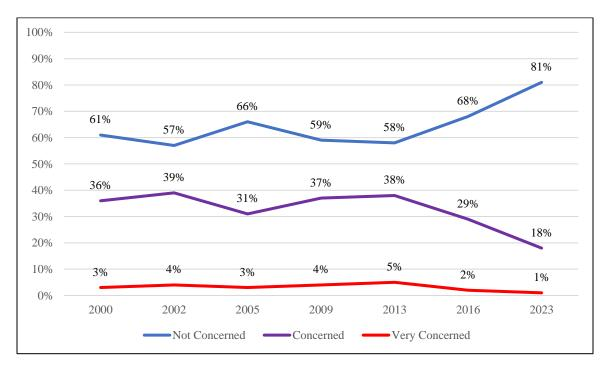


Figure 10: How concerned are you about the following situations in Durham during <u>*day-time*</u> hours? Having your home burglarized



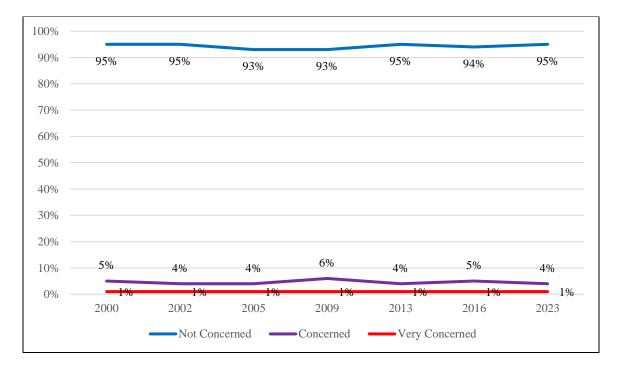
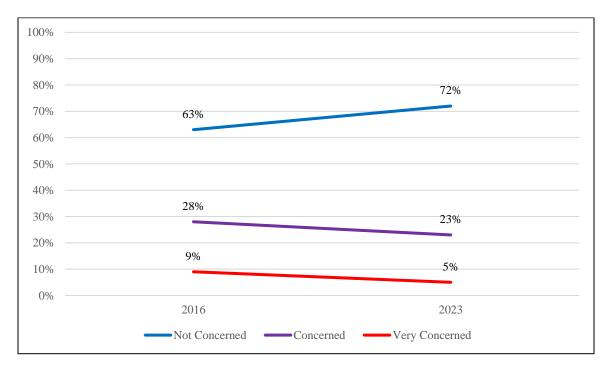


Figure 11: How concerned are you about the following situations in Durham during <u>*day-time*</u> hours? Walking within Durham

Figure 12: How concerned are you about the following situations in Durham during <u>*day-time*</u> hours? Bicycling in Durham



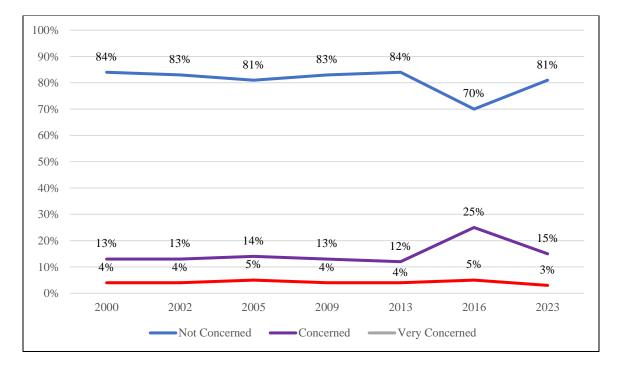
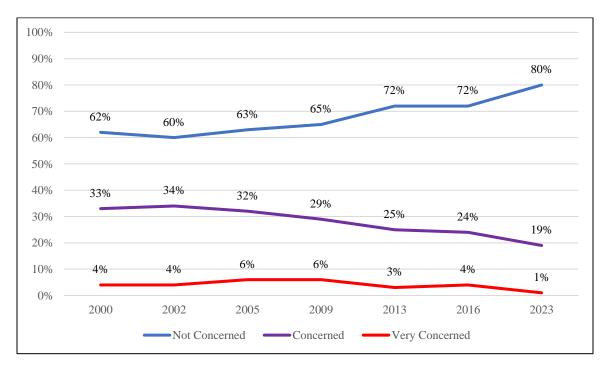


Figure 13: How concerned are you about the following situations in Durham during <u>*day-time*</u> hours? Driving through Durham

Figure 14: How concerned are you about the following situations in Durham during <u>*day-time*</u> hours? Children in danger



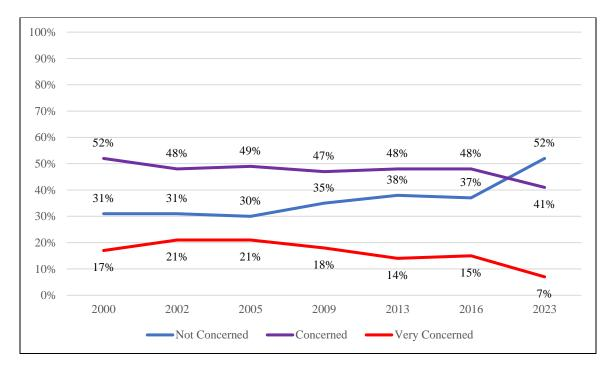
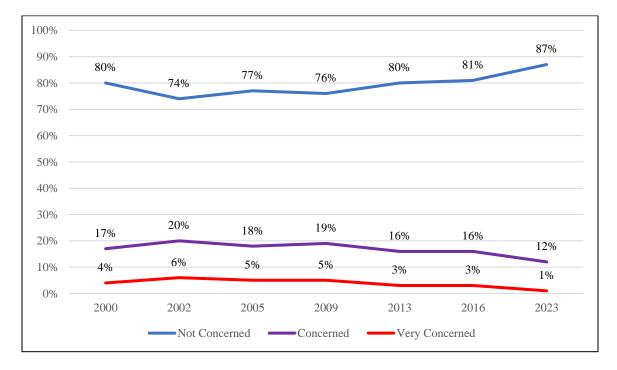


Figure 15: How concerned are you about the following situations in Durham during <u>*day-time*</u> hours? Children being exposed to drugs

Figure 16: How concerned are you about the following situations in Durham during <u>*day-time*</u> hours? Strangers loitering near your home



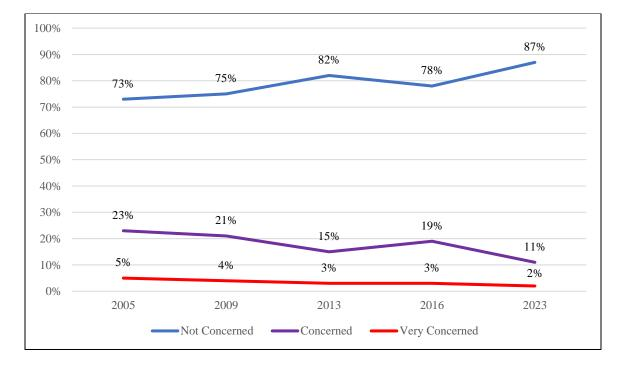


Figure 17: How concerned are you about the following situations in Durham during <u>day-time</u> hours? Illegal parking downtown

Figure 18: How concerned are you about the following situations in Durham during <u>*day-time*</u> hours? Illegal parking near your home

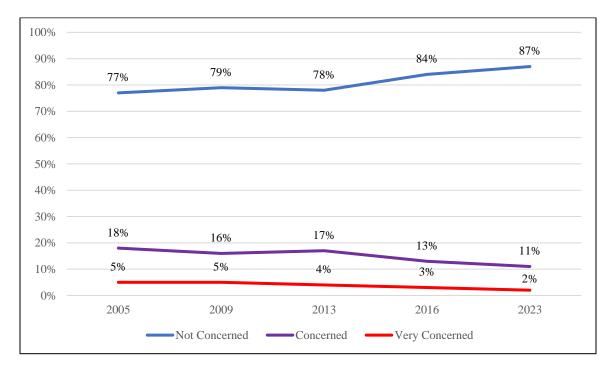


Figure 19: How concerned are you about the following situations in Durham during <u>*day-time*</u> hours? Illegal parking where you work

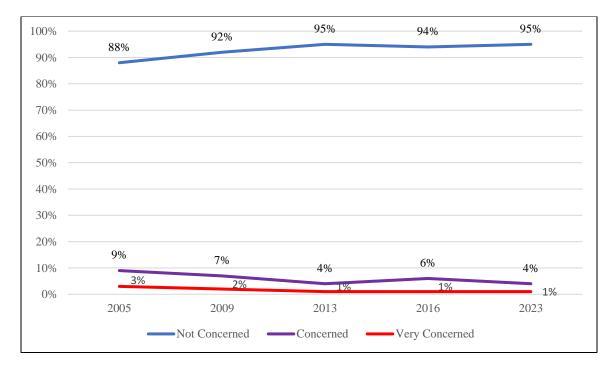
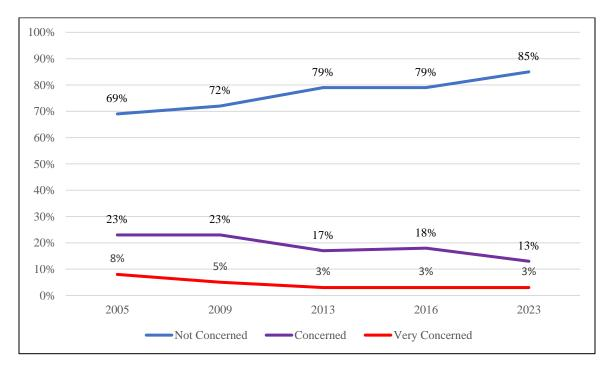


Figure 20: How concerned are you about the following situations in Durham during <u>*day-time*</u> hours? Illegal parking near public schools



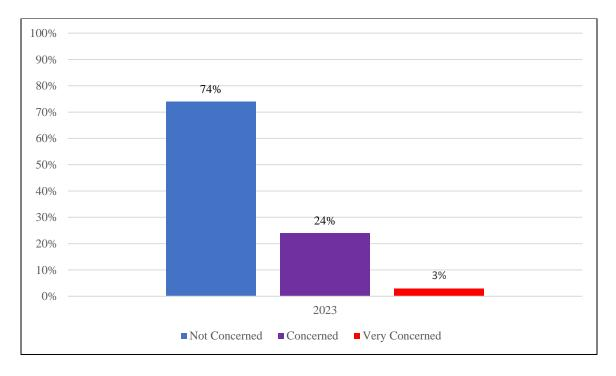
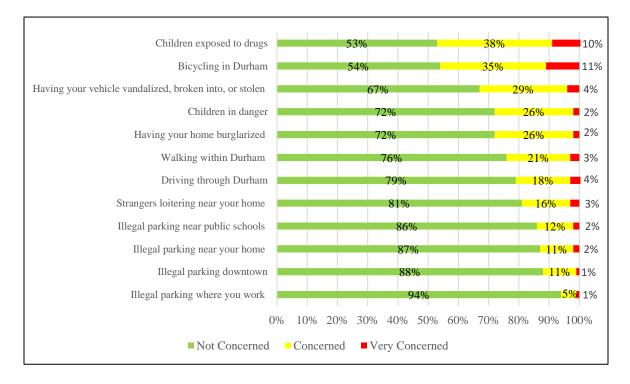


Figure 21: How concerned are you about the following situations in Durham during <u>*day-time*</u> hours? Having your vehicle vandalized, broken into, or stolen

Figure 22: How concerned are you about the following situations in Durham during <u>*night-time*</u> hours?



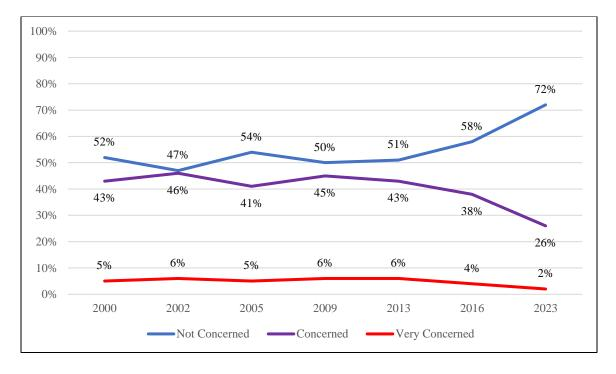
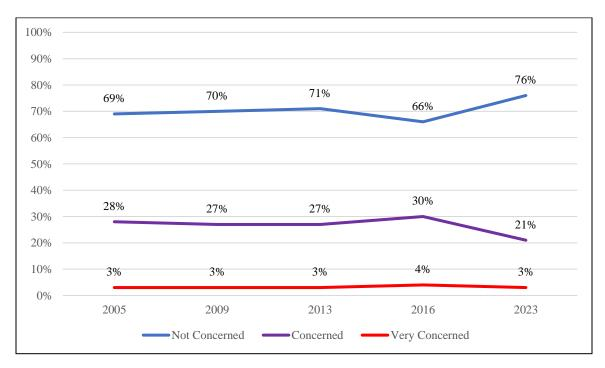


Figure 23: How concerned are you about the following situations in Durham during <u>*night-time*</u> hours? Having your home burglarized

Figure 24: How concerned are you about the following situations in Durham during <u>*night-time*</u> hours? Walking within Durham



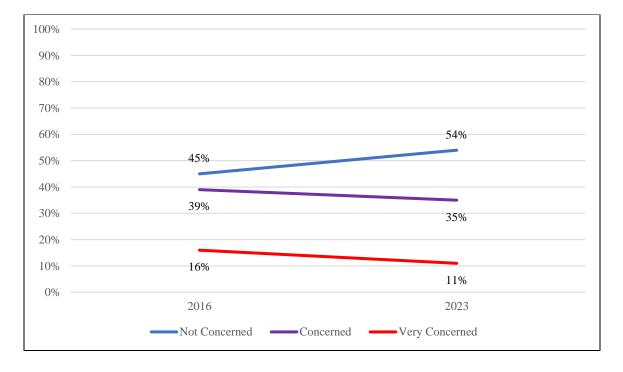
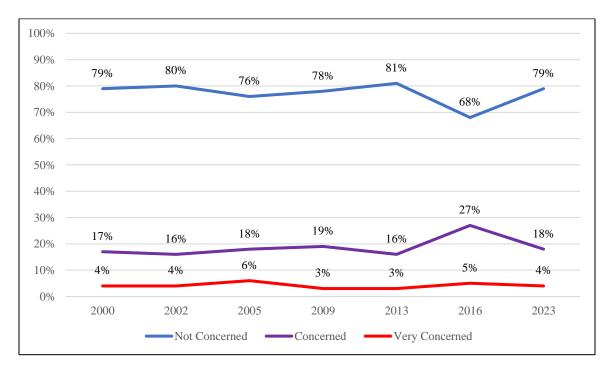


Figure 25: How concerned are you about the following situations in Durham during <u>*night-time*</u> hours? Bicycling in Durham

Figure 26: How concerned are you about the following situations in Durham during <u>*night-time*</u> hours? Driving through Durham



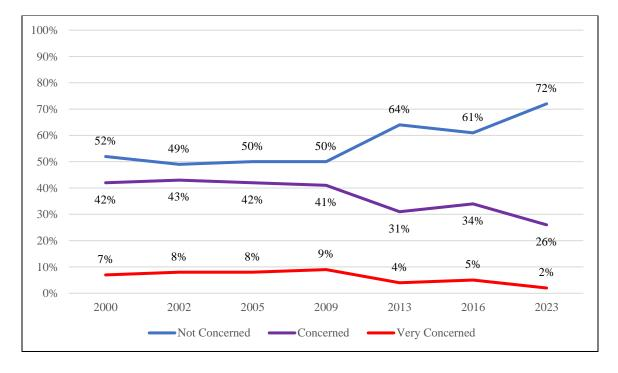
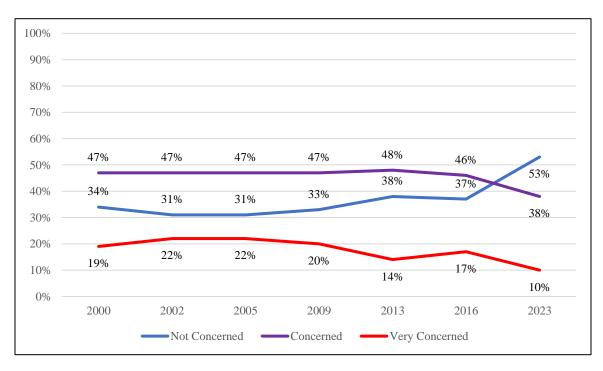


Figure 27: How concerned are you about the following situations in Durham during <u>*night-time*</u> hours? Children in danger

Figure 28: How concerned are you about the following situations in Durham during <u>*night-time*</u> hours? Children being exposed to drugs



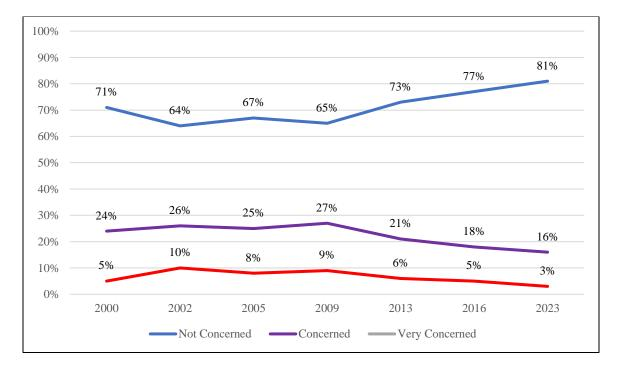


Figure 29: How concerned are you about the following situations in Durham during <u>*night-time*</u> hours? Strangers loitering near your home

Figure 30: How concerned are you about the following situations in Durham during <u>*night-time*</u> hours? Illegal parking downtown

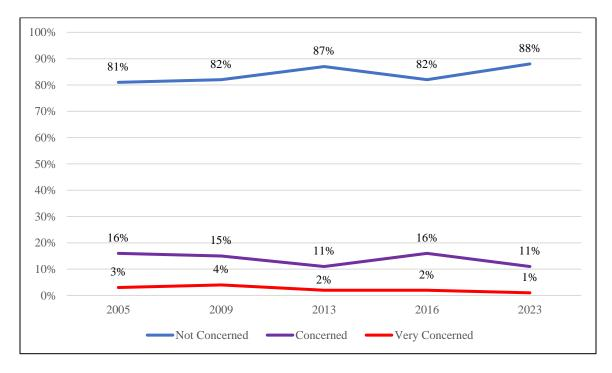


Figure 31: How concerned are you about the following situations in Durham during <u>*night-time*</u> hours? Illegal parking near your home

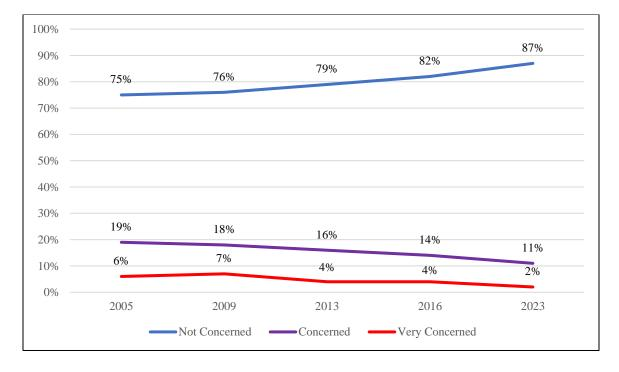


Figure 32: How concerned are you about the following situations in Durham during <u>*night-time*</u> hours? Illegal parking where you work

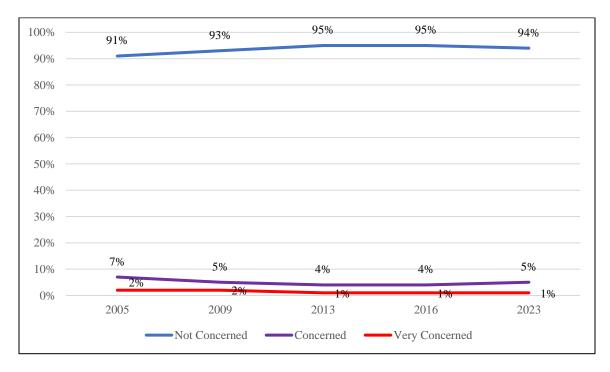


Figure 33: How concerned are you about the following situations in Durham during <u>*night-time*</u> hours? Illegal parking near public schools

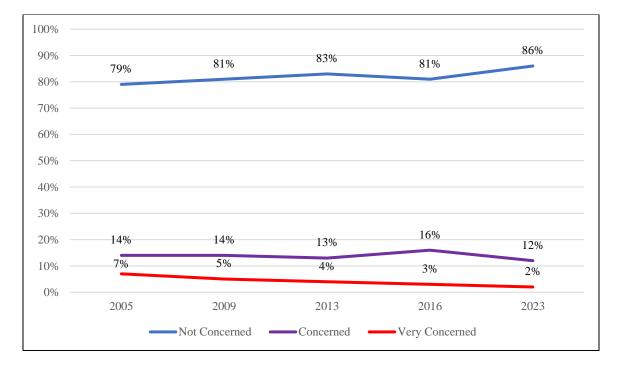
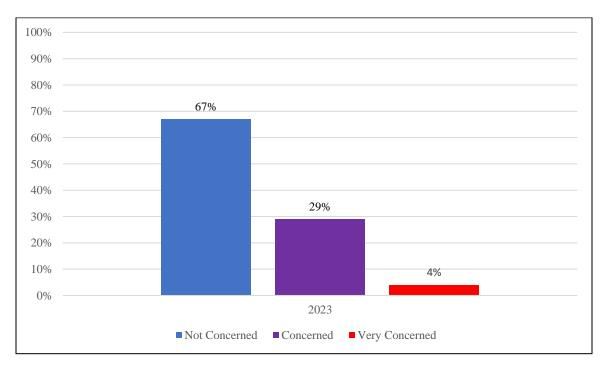
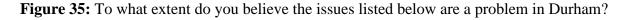


Figure 34: How concerned are you about the following situations in Durham during <u>*night-time*</u> hours? Having your vehicle vandalized, broken into, or stolen





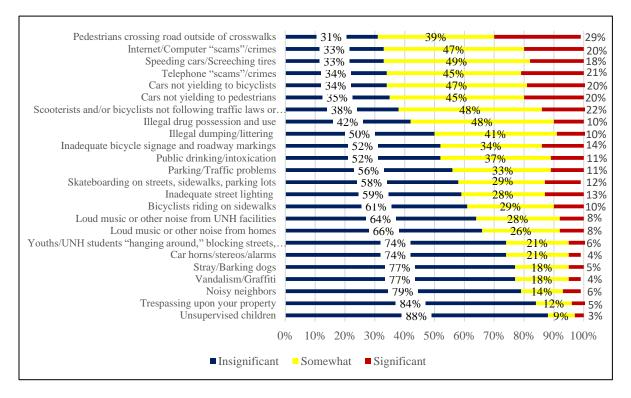
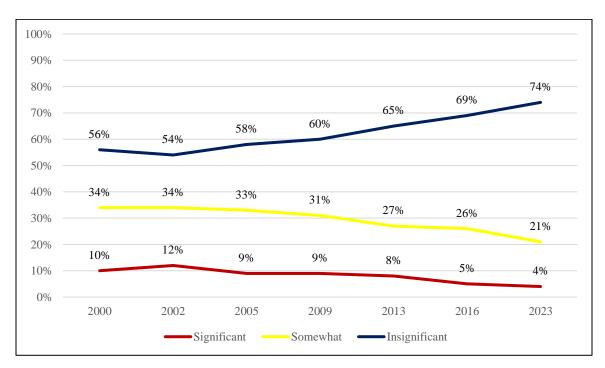


Figure 36: To what extent do you believe the issues listed below are a problem in Durham? Car horns/stereos/alarms



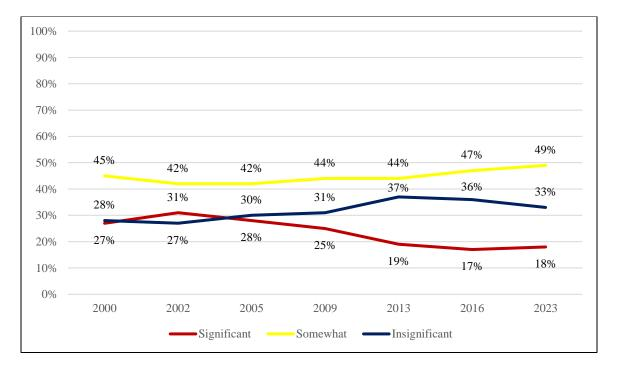
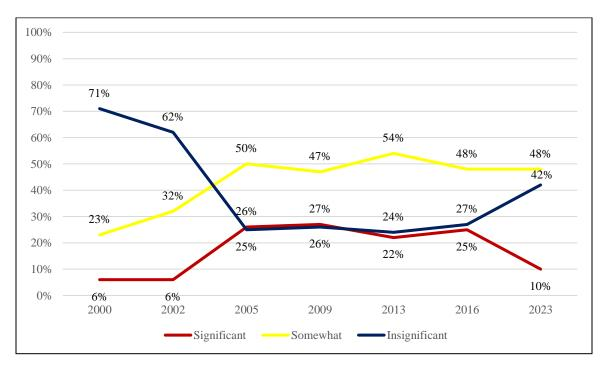


Figure 37: To what extent do you believe the issues listed below are a problem in Durham? Speeding cars/Screeching tires

Figure 38: To what extent do you believe the issues listed below are a problem in Durham? Illegal drug possession and use



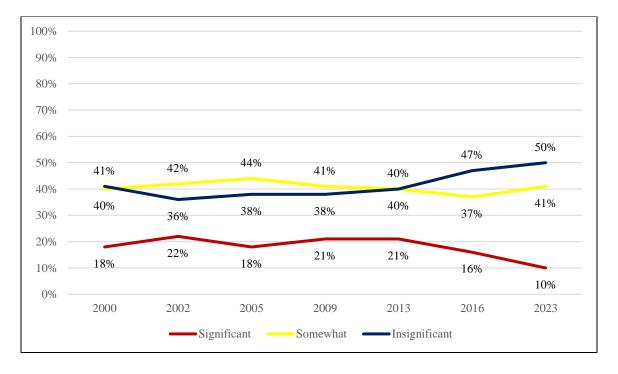
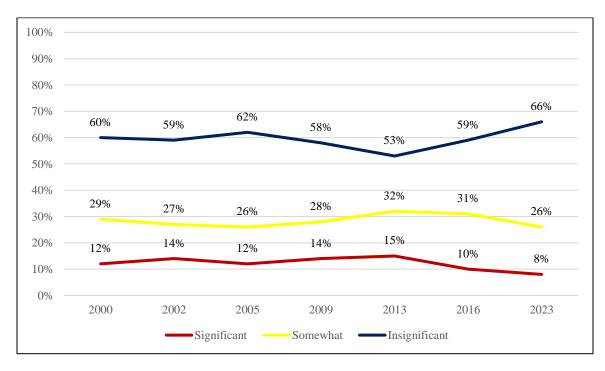


Figure 39: To what extent do you believe the issues listed below are a problem in Durham? Illegal dumping/littering

Figure 40: To what extent do you believe the issues listed below are a problem in Durham? Loud music or other noise from homes



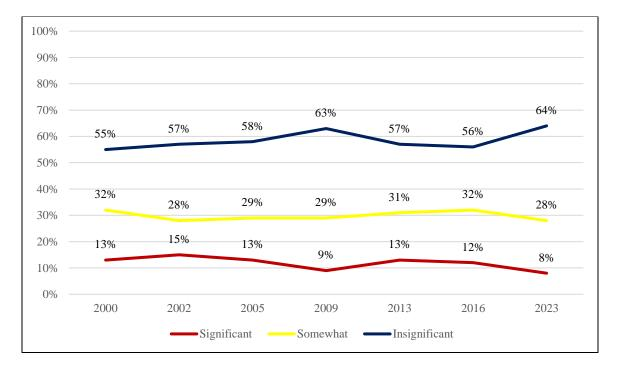
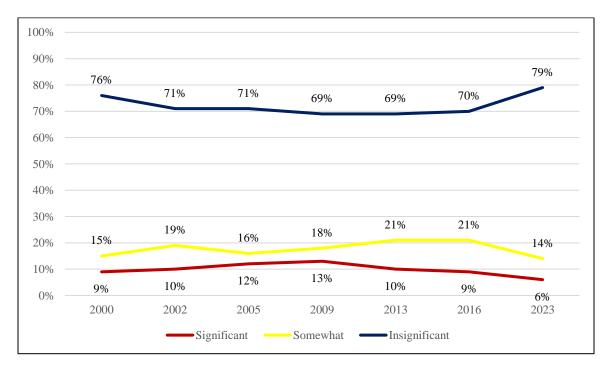


Figure 41: To what extent do you believe the issues listed below are a problem in Durham? Loud music or other noise from UNH facilities

Figure 42: To what extent do you believe the issues listed below are a problem in Durham? Noisy neighbors



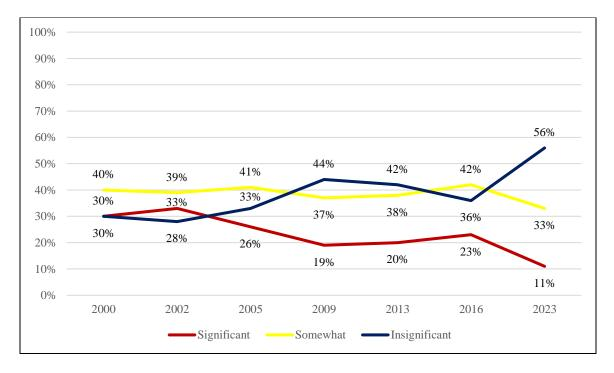
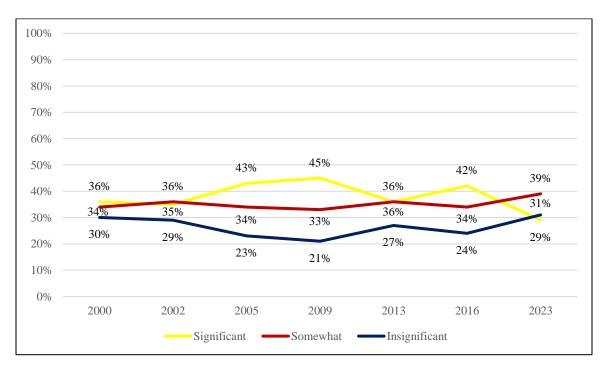


Figure 43: To what extent do you believe the issues listed below are a problem in Durham? Parking/Traffic problems

Figure 44: To what extent do you believe the issues listed below are a problem in Durham? Pedestrians crossing road outside of crosswalks



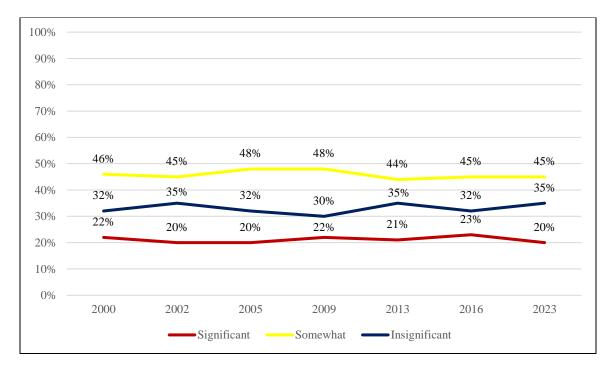
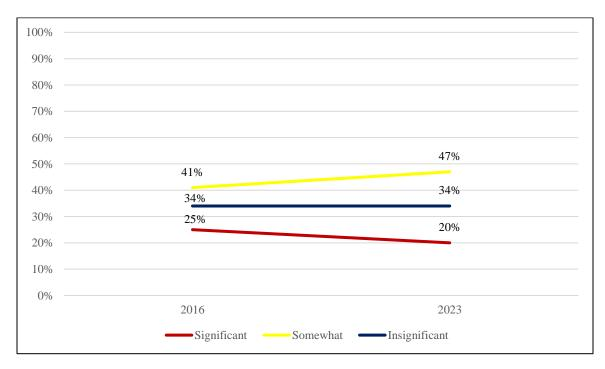


Figure 45: To what extent do you believe the issues listed below are a problem in Durham? Cars not yielding to pedestrians

Figure 46: To what extent do you believe the issues listed below are a problem in Durham? Cars not yielding to bicyclists



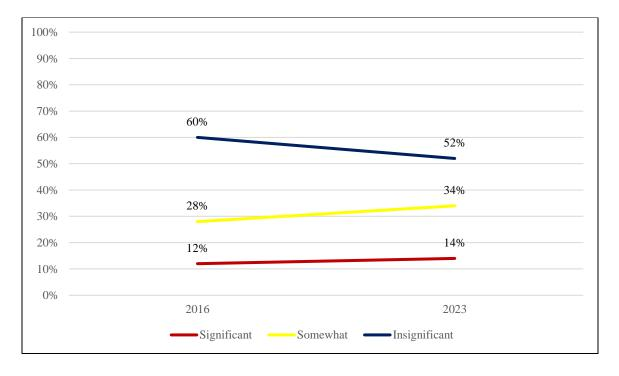
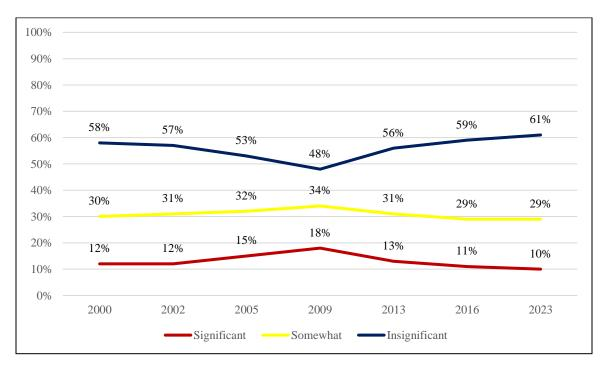


Figure 47: To what extent do you believe the issues listed below are a problem in Durham? Inadequate bicycle signage and roadway markings

Figure 48: To what extent do you believe the issues listed below are a problem in Durham? Bicyclists riding on sidewalks



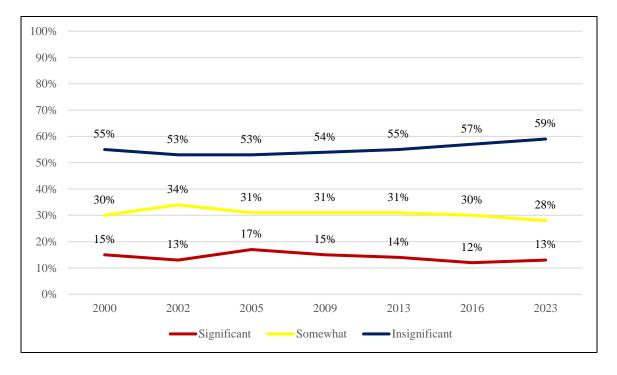
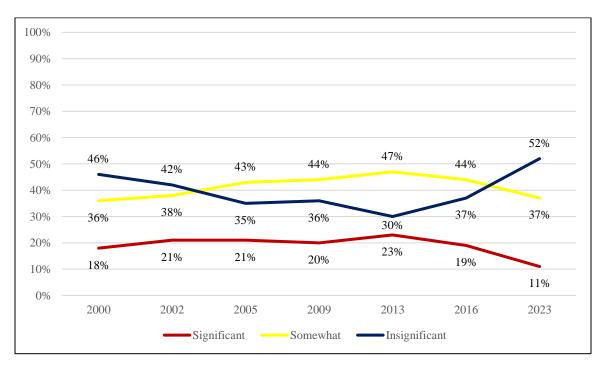


Figure 49: To what extent do you believe the issues listed below are a problem in Durham? Inadequate street lighting

Figure 50: To what extent do you believe the issues listed below are a problem in Durham? Public drinking/intoxication



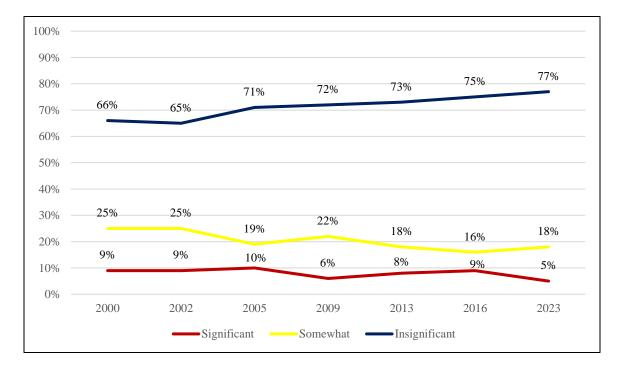
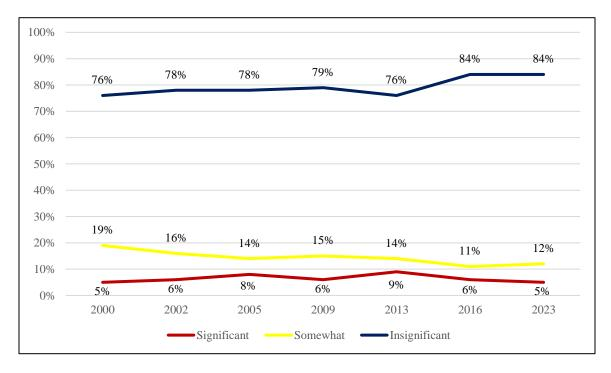


Figure 51: To what extent do you believe the issues listed below are a problem in Durham? Stray/Barking dogs

Figure 52: To what extent do you believe the issues listed below are a problem in Durham? Trespassing upon your property



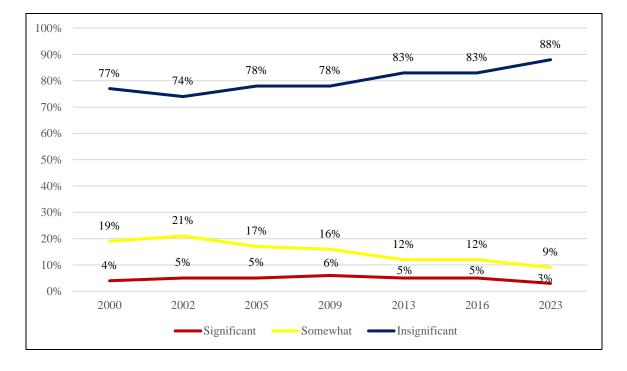
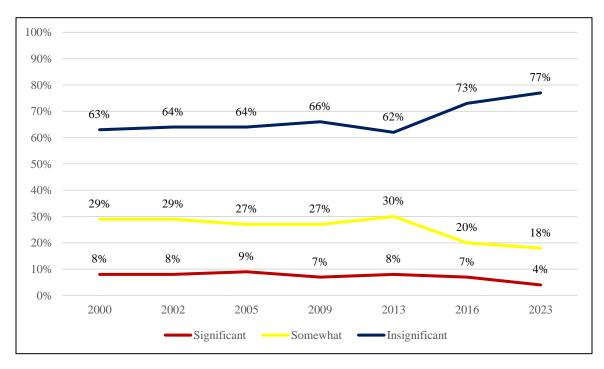


Figure 53: To what extent do you believe the issues listed below are a problem in Durham? Unsupervised children

Figure 54: To what extent do you believe the issues listed below are a problem in Durham? Vandalism/Graffiti



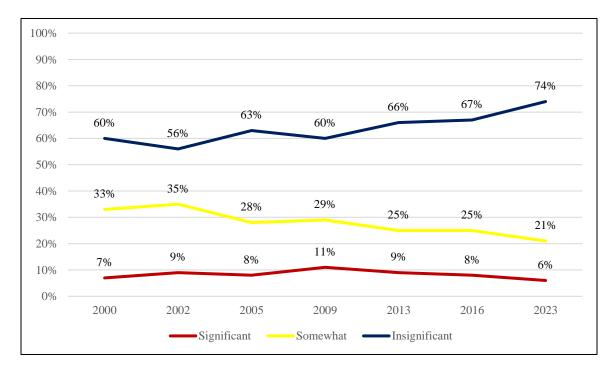
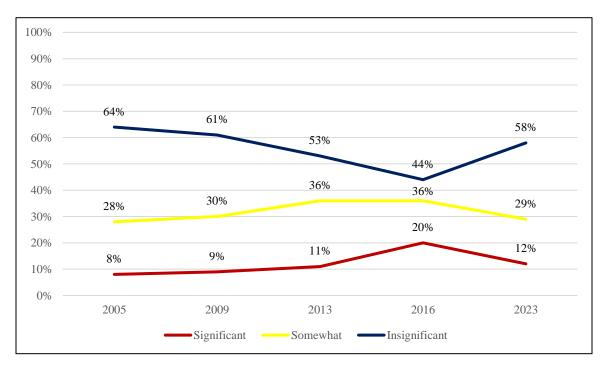


Figure 55: To what extent do you believe the issues listed below are a problem in Durham? Youths/UNH students "hanging around," blocking streets, sidewalks, businesses

Figure 56: To what extent do you believe the issues listed below are a problem in Durham? Skateboarding on streets, sidewalks, parking lots



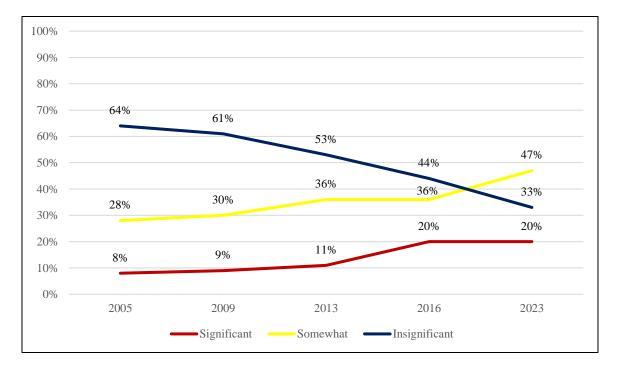
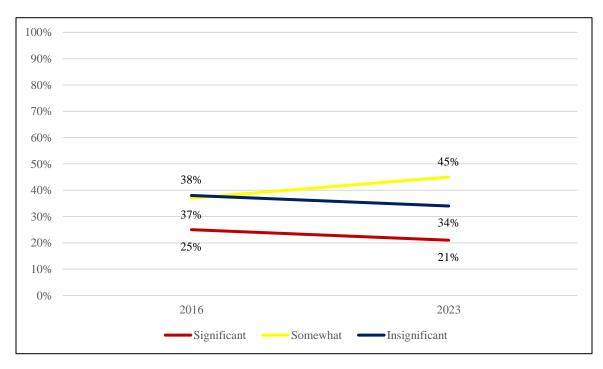


Figure 57: To what extent do you believe the issues listed below are a problem in Durham? Internet/Computer "scams"/crimes

Figure 58: To what extent do you believe the issues listed below are a problem in Durham? Telephone "scams"/crimes



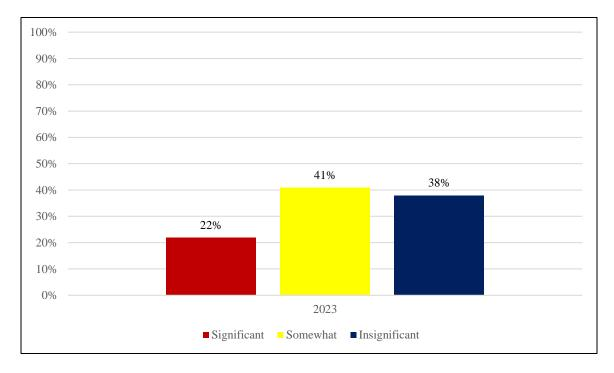
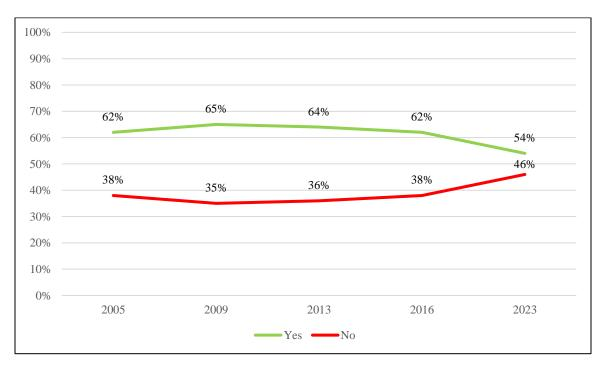
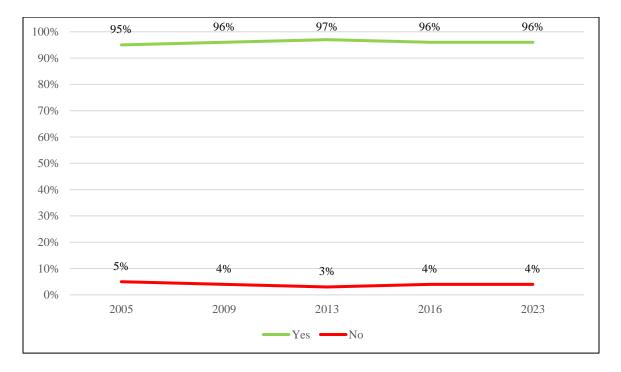


Figure 59: To what extent do you believe the issues listed below are a problem in Durham? Scooterists and/or bicyclists not following traffic laws or driving in an unsafe manner

Figure 60: Have you had any contact with the Durham Police Department in the past three years?





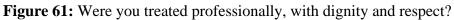
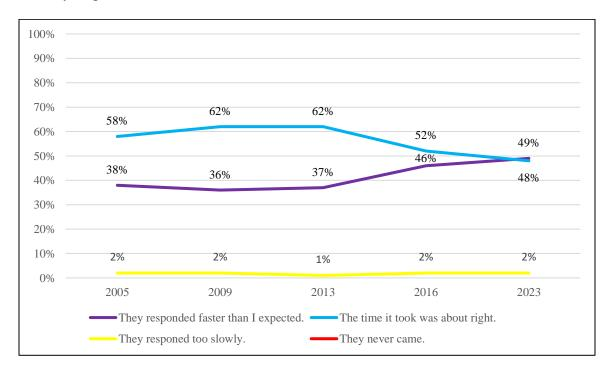


Figure 62: If you called the Durham Police for any reason in the past three years, how quickly did they respond?



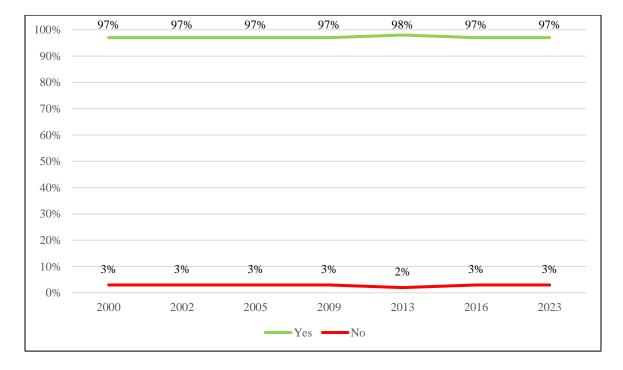
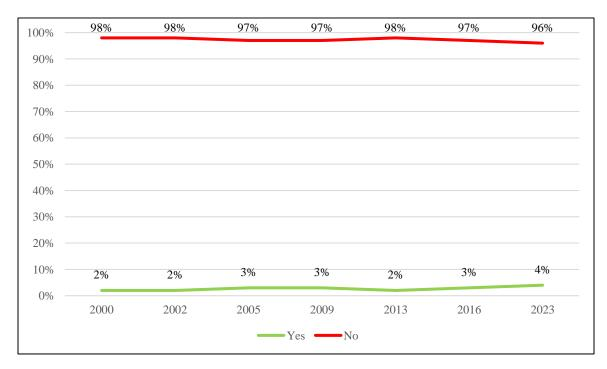


Figure 63: Is the Durham Police Department responsive to your needs?

Figure 64: Would you hesitate to call the Durham Police Department for assistance?



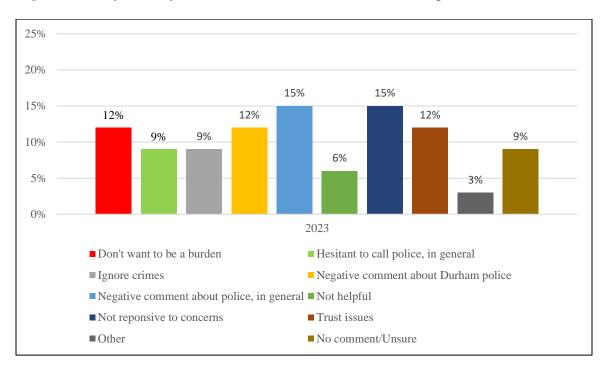
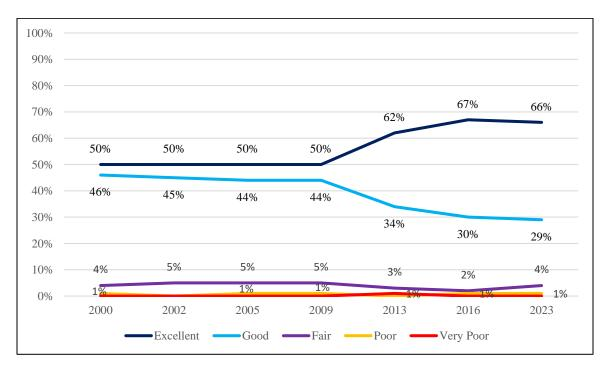


Figure 65: Why would you hesitate to call the Durham Police Department? (coded)

Figure 66: Overall, how well do you feel the Durham Police Department does in providing services to the community?



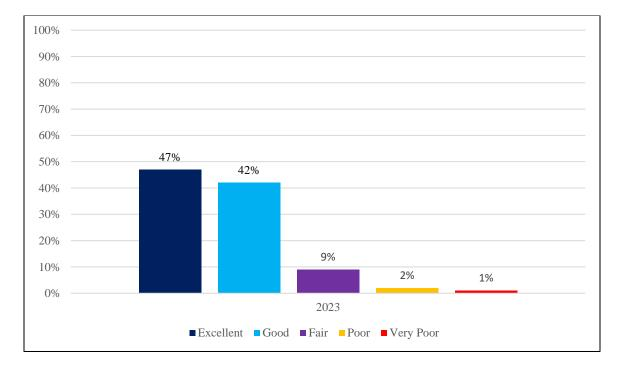
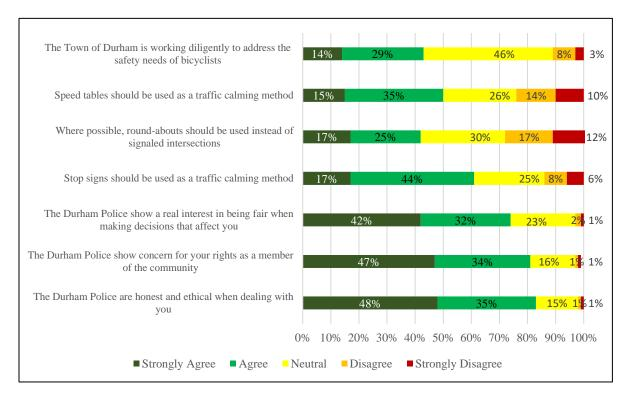


Figure 67: Overall, how do you feel the Durham Police Department does with community outreach?

Figure 68: Topical issues



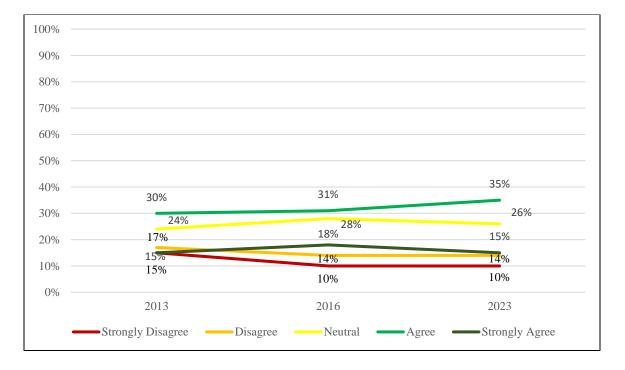
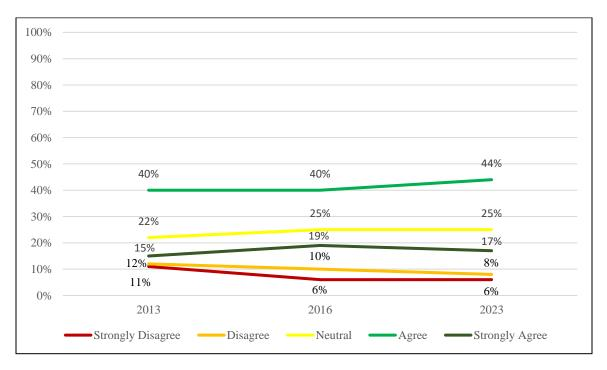


Figure 69: How much do you agree with each statement below? Speed tables should be used as a traffic calming method

Figure 70: How much do you agree with each statement below? Stop signs should be used as a traffic calming method



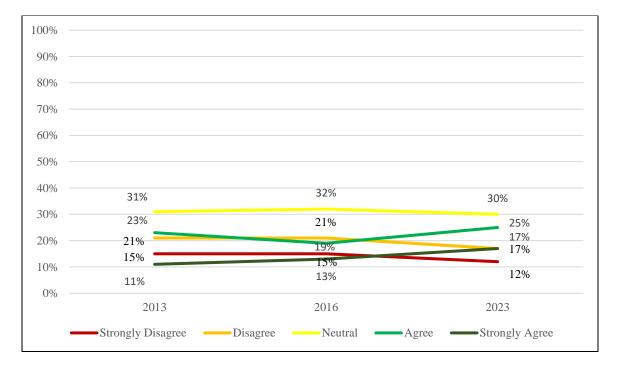
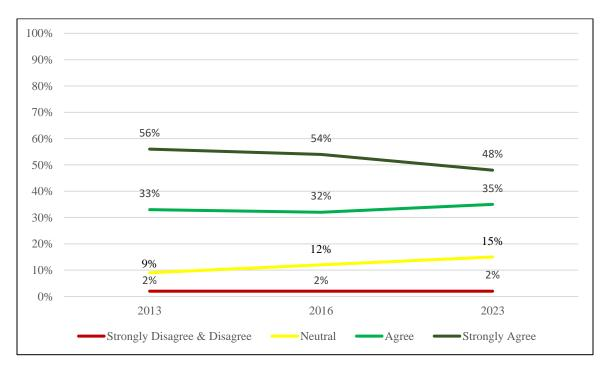


Figure 71: How much do you agree with each statement below? Where possible, round-abouts should be used instead of signaled intersections

Figure 72: How much do you agree with each statement below? The Durham Police are honest and ethical when dealing with you



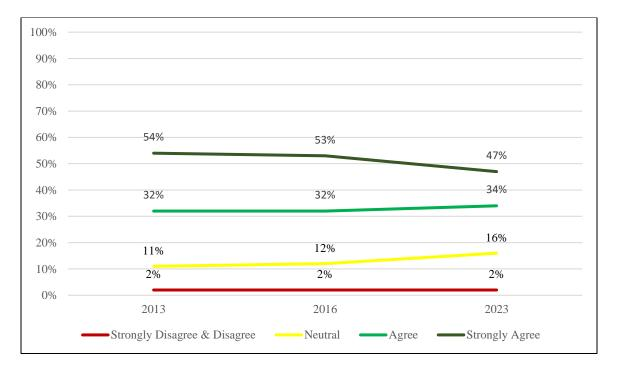
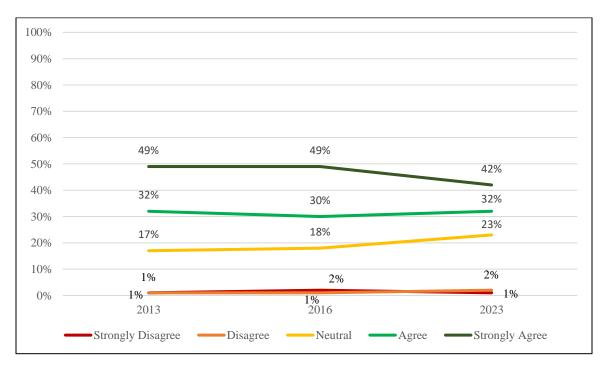


Figure 73: How much do you agree with each statement below? The Durham Police show concern for your rights as a member of the community

Figure 74: How much do you agree with each statement below? The Durham Police show a real interest in being fair when making decisions that affect you



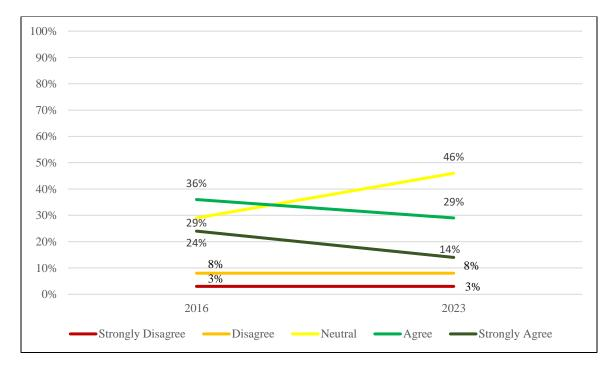
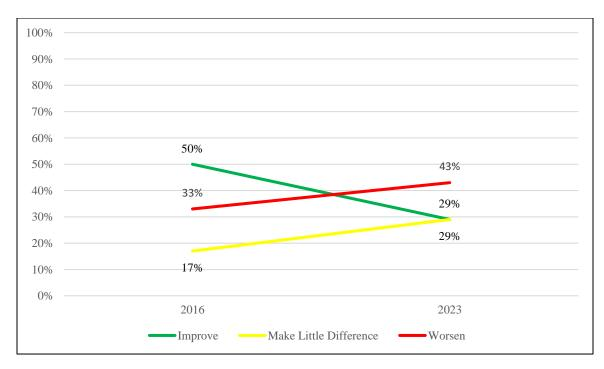


Figure 75: How much do you agree with each statement below? The Town of Durham is working diligently to address the safety needs of bicyclists

Figure 76: There are several new student apartment complexes in the community. In your opinion, did they improve the look and feel of downtown Durham, worsen the look and feel of downtown Durham, or did it make little difference?



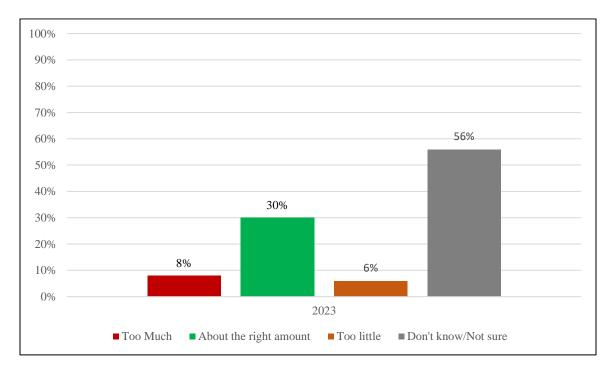
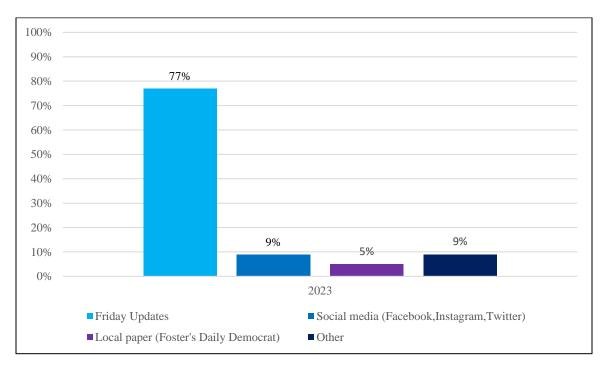
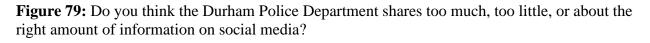


Figure 77: The Durham Police Department will receive \$3,399,265 from the Town of Durham's general fund, about 19% of the total budget. Do you feel this is too much, too little, or about the right amount?

Figure 78: Where do you most often get information about the Town of Durham?





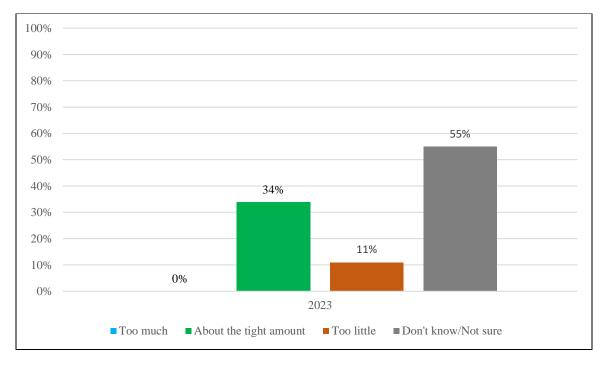


Figure 80: Is there something we did not ask you that you would like the Durham Police to be aware of? (coded)

Response		Response		Response	
		Comments about living		Comments about	
Bike/Pedestrian safety	1%	situation/Riverwoods	1%	survey	2%
0 11				DPD general	
Concerns with				compliments/Thank	
bikes/skateboards/scooters	1%	Concerns with pedestrians	1%	you	7%
		General bad driving			
Drug/Alcohol concerns	0%	concerns	1%	Gun concerns	0%
		Issues with the		Noise/Litter/Other	
Issues with parked cars	0%	DPD/policing	4%	general disturbances	2%
				Suggestions for	
Speeding concerns	5%	Street/Crosswalk lighting	2%	service	3%
Suggestions for speed					
control/traffic management	3%	Other	2%	No comment/Unsure	66%

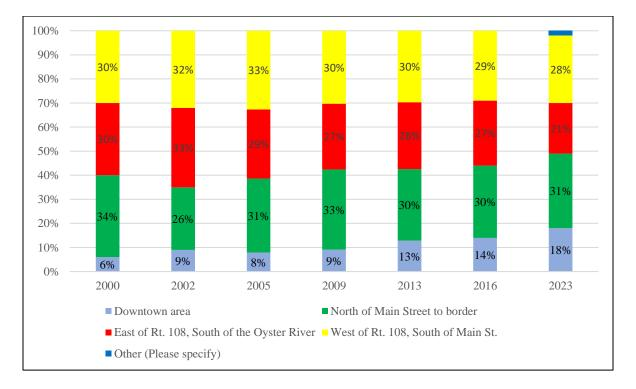
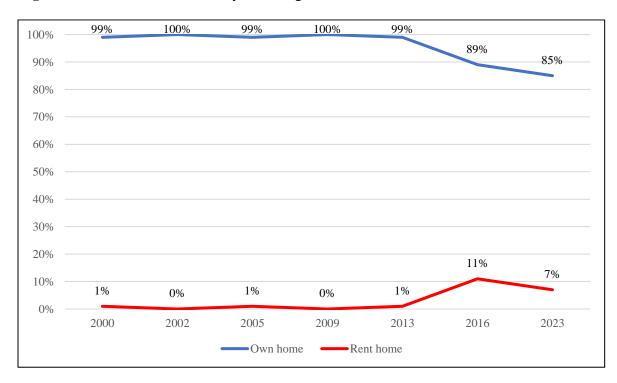


Figure 81: Where in Durham do you live?

Figure 82: Which best describes your living situation?



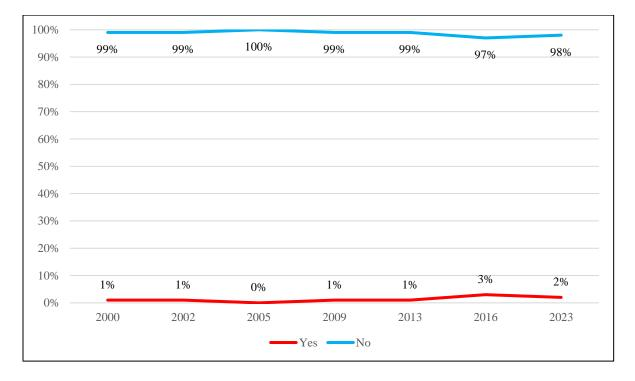
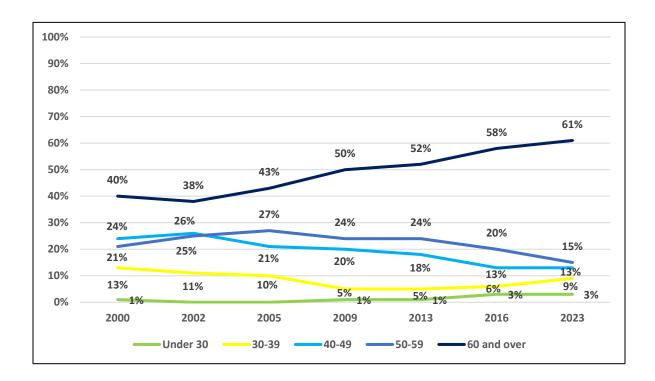


Figure 83: Are you a UNH student?

Figure 84: What is your age?



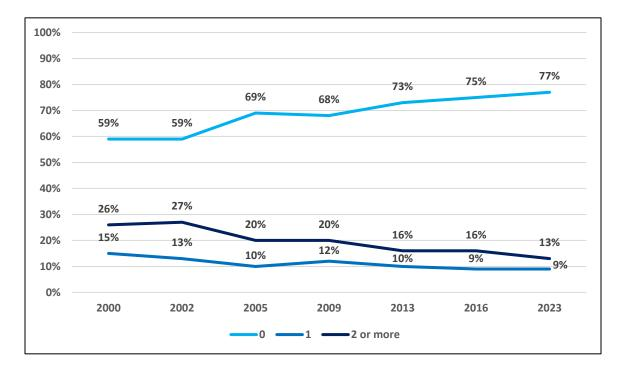


Figure 85: How many children under the age of 18 live in your household?

Figure 86: Which of the following best describes your gender?

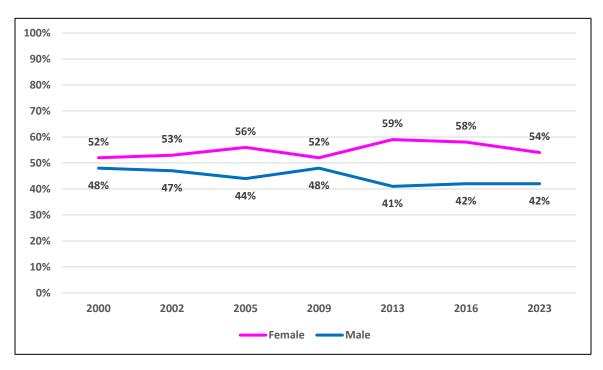
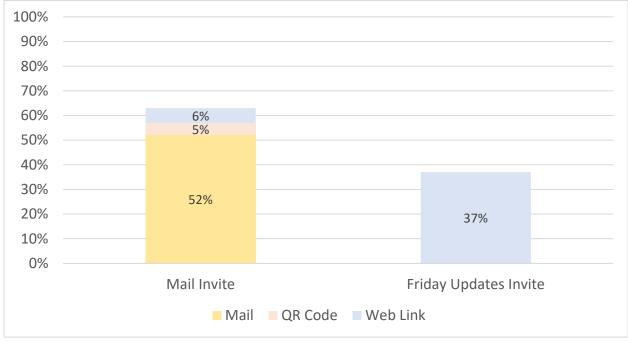


Figure 87: Sample Source



Appendix B: Detailed Tabular Results

Appendix B: Detailed Tabular Results

Q1.1_1: How safe do you feel at night in your home?

		Safe	Very Safe	N
Overall		51%	79%	915
Durham	Downtown area	18%	82%	154
Location	North of Main Street to border	20%	80%	270
	East of Rt. 108. South of the Dyster River	17%	83%	100
	West of Ht. 108, South of Main St.	23%	77%	244
	Other (Piease specify)	36%	64%	22
Dwn/Rent	Ownhome	20%	60%	762
Home	Rent home	24%	76%	66
	Other	21%	299%	67
UNH Student	Yes	40%	60%	20
	No.	20%	50%	875
Age	Under 30	43%	57%	23
	30-39	24%	76%	68
	40-49	21%	79%	92
	50-59	23%	77%	108
	60-69	16%	84%	170
	70-79	16%	84%	194
	80 and older	26%	74%	85
Children	0	20%	80%	683
	1	23%	707%	80
	2	19%	81%	- 97
	3 or more	26%	7496	19
Gender	Female	21%	2121%	480
	Mate	17%	63%	375
Source	Mailed to Households	19%	81%	574
	Tewn Emwil List	24%	7696	341

Q1.1.2: How safe do you feel walking at night in downtown Durham?

		Not Safe	Safe	Very Safe	N
Overall		2%	42%	55%	869
Durham	Downtown area	3%	39%	58%	154
Location	North of Main Street to border	.2%	42%	55%	252
	East of Rt. 108, South of the Oyster River	3%	36%	61%	184
	West of Rt. 108, South of Main St.	4%	45%	50%	224
	Other (Please specify)	5%	71%	24%	23
Deen/Rent	Ownhome	3%	43%	54%	733
Horne	Rent home	9%	35%	57%	60
	Other	7%	34%	59%	58
UNH Student	Tes	15%	45%	40%	20
	140	3%	41%	55%	829
Age	Under 30	13%	48%	39%	23
0.29	30-39	1%	42%	58%	69
	40-49	476	38%	50%	.92
	50-59	3%	46%	51%	109
	60-69	2%	36%	62%	165
	70-75	4%	45%	52%	179
	IID and older	7%	37%	56%	70
Children	0	4%	41%	56%	641
	1	2%	47%	\$2%	83
	2	3%	39%	58%	97
	3 or more	6%	44%	50%	18
Gender	Fernale	4%	47%	49%	445
	Male	2%	35%	64%	370
Source	Mailed to Households	2%	39%	58%	538
	Town Emeil List	3%	46%	50%	331

Q1.1_3: How safe do you feel out alone at night walking in your immediate neighborhood?

		Not Safe	Safe	Very Safe	N
Overall		4%	33%	63%	885
Durham Location	Downtown area	3%	30%	67%	155
	North of Main Street to border	3%	32%	65%	260
	East of Rt. 108. South of the Oyster River	4%	32%	64%	185
	West of Rt. 108, South of Main St.	6%	38%	56%	230
	Other (Please specify)		55%	4576	22
Own/Rent	Ownhome	4%	33%	63%	743
Horne	Renthome	6%	38%	55%	65
	Other	3%	35%	62%	60
UNH Student	t Yes	5%	40%	55%	20
	110	4%	33%	63%	845
Age	Under 30	4%	52%	43%	23
	30-39	6%	32%	62%	68
	40-49	5%	31%	6.3%	.93
	50-59	4%	34%	62%	109
	60-69	3%	2/5%	71%	167
	70-75	3%	32%	65%	188
	IID and older	31%	43%	45%	72
Children	0	4%	33%	63%	656
	1	5%	40%	55%	180
	2	5%	30%	65%	50
	3 or more	5%	21%	74%	2.9
Gender	Female	6%	39%	56%	455
	Male	2%	20%	72%	374
Source	Mailed to Households	4%	32%	63%	546
	Town Emeil List	4%	34%	62%	339

Q1.1_4: How safe do you feal out alone during the day walking in your immediate neighborhood?

		Not Safe	Safe	Very Safe	N
Overall		1%	11%	88%	911
Durham	Downtown area	2%	10%	89%	155
Location	North of Main Street to border		12%	88%	267
	East of Rt. 108, South of the Oyster River	1%	9%	90%	190
	West of Rt. 108, South of Main St.	2%	12%	86%	242
	Other (Piezoe specify)		27%	73%	22
Deen/Rent	Own horne	2%	31%	88%	762
Horné	Renthome		13%	87%	67
	Other		18%	82%	55
UNH Student	T Yes		20%	80%	20
	No	1%	11%	88%	872
Age	Under 30		17%	83%	23
	30.39	2%	19%	80%	69
	40-49	2%	33%	87%	.93
	50-59	2%	9%	89%	109
	60-69	1%	7%	92%	170
	70-75		10%	90%	192
	BD and older	1%	18%	80%	82
Children	0	1%	11%	88%	679
	1	2%	10%	89%	82
	1	2%	31%	00%	50
	3 or more		16%	84%	.29
Gender	Fernile	1%	10%	88%	478
	Male	1%	12%	80%	376
Source	Mailed to Households	1%	10%	09%	571
	Town Emeil List	0%	14%	86%	340

Q1.2: Do you think crime in Durham has increased, decreased, or stayed the same over the last 12 months?

		Increased	Decreased	Stayed the same	N
Overall		4%	7%	88%	860
Durham	Downtown area	1%	9%	89%	149
Location	North of Main Street to border	3%	875	88%	250
	East of Rt. 108. South of the Oyster River	6%	6%	88%	1.90
	West of Rt. 108, South of Main St.	6%	676	88%	228
	Other (Please specify)		9%	92%	32
Dwn/Rent	Ownhome	4%	7%	89%	728
Home	Renthome	2%	11%	87%	61
	Other	2%	14%	84%	56
UNH Student	Tes	3.1%	5%	84%	19
	No	4%	8%	89%	824
Age	Under 30	9%	5%	86%	22
	30.39	1%	4%	94%	.68
	40-49	1294	2%	45%	91
	50-59	6%	7%	86%	108
	60-69	4%	10%	86%	159
	70-75	35	2%	09%	174
	IID and older	1%	7%	92%	73
Children	0	4%	8%	88%	632
	1	5%	6%	89%	180
	2	3%	6/%	90%	
	3 or more	5%	16%	79%	3.9
Gender	Female	4%	5%	92%	439
	Male	3%	11%	85%	366
Source	Mailed to Households	4%	.675	90%	525
	Town Emeil List	4%	- 9%	87%	335

Q1.3: Have you limited, changed, or curtailed your activities in Durham because you are concerned about crime?

		Yes	No	N
Overall		3%	97%	916
Durham	Downtown area	4%	96%	155
Location	North of Main Street to border	2%	98%	269
	East of Rt. 108. South of the Oyster River	2%	98%	191
	West of Rt. 108, South of Main St.	3%	97%	244
	Other (Please specify)		100%	32
Deen/Rent	Ownhome	2%	50%	762
Home	Renthome	1%	99%	68
	Other	4%	96%	68
UNH Student	Yes		100%	20
	No	3%	97%	877
Age	Under 30		100%	23
	30.39	1%	99%	69
	40-49	5%	99%	.93
	50-59	4%	96%	109
	60-69	2%	98%	168
	70-79	2%	50%	193
	IID and older	5%	95%	85
Children	0	2%	98%	682
	1	2%	90%	82
	2	3%	97%	50
	3 or more	11%	89%	.29
Gender	Fernale	2%	99%	482
	Male	2%	90%	376
Source	Mailed to Households	2%	90%	575
	Town Email List	3%	97%	341

Q1.4: Do you feel that crime is such an issue in Durham that you have considered moving?

		Yes	No	N
Overall		0%	100%	927
Durham	Downtown area	1%	99%	156
Location	North of Main Street to border	0%	100%	269
	East of Rt. 108. South of the Oyster River		100%	191
	West of Ht. 108, South of Main St.	1%	99%	244
	Other (Please specify)		100%	22
Dwn/Rent	Ownhome	1%	99%	763
Home	Renthome		100%	68
	Other		100%	68
UNH Student	t Yes		100%	20
	140	0%	100%	878
Age	Under 30		100%	23
	30.39		100%	69
	40-49	3%	97%	.93
	50-59		100%	109
	60-69		100%	169
	70-75		100%	193
	BD and older		100%	85
Children	0		100%	683
	1		100%	82
	2	2%	50%	50
	3 or more	11%	89%	29
Gender	Ferraie	0%	100%	483
	Male		100%	376
Source	Mailed to Households	1%	99%	576
	Town Email List	0%	100%	341

		Not Concerned	Concerned	Very Concerned	N
Overall		81%	18%	1%	918
Durham	Downtown area	85%	15%		156
Location	North of Main Street to border	.84%	15%	1%	271
	East of Rt. 108. South of the Oyster River	76%	24%	1%	188
	West of Ht. 108, South of Main St.	80%	18%	1%	244
	Other (Please specify)	82%	10%		32
Dwn/Rent	Ownhome	79%	20%	2%	764
Home	Rent tome	90%	10%		68
	Other	91%	7%	1%	69
UNH Student	Tes	2576	15%		20
	filo	81%	18%	1%	879
Age	Under 30	87%	13%		23
	30.39	84%	10%		69
	40-49	89%	9%	1%	95
	50-53	82%	18%		109
	60-69	75%	25%		169
	70.75	81%	17%	2%	191
	HD and older	84%	15%	1%	86
Children	0	80%	19%	1%	682
	1	87%	12%		82
	2	00%	32%		100
	3 or more	74%	21%	5%	29
Gender	Ferrais	85%	15%	0%	496
	Male	77%	21%	176	374
Source	Mailed to Households	82%	17%	2%	577
	Town Emeil List	80%	19%	196	341

02_1: How concerned are you about the following situations in Durham during day time hours? Having your home burglarized

Q2_2: How concerned an	e you about the following	gsituations	in Durham durie	ig day time ho	iurs? Walking with	in Durham

		Not Concerned	Concerned	Very Concerned	N
Overall		95%	4%	1%	912
Durham	Downtown area	96%	3%	2%	156
Location	North of Main Street to border	96%	4%	0%	268
	East of Rt. 108. South of the Oyster River	96%	3%	1%	187
	West of Ht. 108, South of Main St.	94%	596	1%	245
	Other (Please specify)	95%	5%		22
Dwn/Rent	Ownhome	95%	4%	1%	762
Home	Renthome	94%	5%	2%	66
	Other	94%	4%	1%	67
UNH Student	Yes	95/16		576	20
	No	95%	4%	1%	874
Age	Under 30	96%		4%	23
	30.39	93%	7%		69
	40-49	92%	7%	1%	95
	50.53	94%	4%	2%	109
	60-69	97%	2%	176	168
	70.75	97%	29	1%	191
	IID and older	94%	5%	1%	83
Children	0	95%	4%	1%	677
	1	93%	676	1%	82
	2	95%	4%	1%	100
	3 or more	95%	5%		29
Gender	Ferraie	94%	5%	196	490
	Male	97%	2%	1%	375
Source	Mailed to Households	95%	4%	1%	574
	Town Emeil List	96%	3%	196	336

02_3 How concerned are you about the following situations in Durham during <u>day time</u> hours? Bicycl	ling in Durtiam

		Not Concerned	Concerned	Very Concerned	N
Overall		72%	23%	5%	846
Durham	Downtown area	68%	26%	596	152
Location	North of Main Street to border	74%	22%	376	241
	East of Rt. 108. South of the Oyster River	80%	14%	5%	174
	West of Ht. 108, South of Main St.	67%	27%	.7%	226
	Other (Piezoe specify)	53%	42%	5%	39
Dwn/Rent	Ownhome	71%	23%	5%	720
Home	Renthome	75%	19%	7%	60
	Other	78%	18%	4%	50
UNH Student	Yes	74%	21%	576	19
	140	72%	23%	5%	808
Age	Under 30	74%	22%	4%	23
	30.39	71%	26%	2%	69
	40-49	167%	26%	6%	- 95
	50.53	72%	22%	696	107
	60-69	68%	26%	676	164
	70-75	74%	20%	5%	168
	IID and older	83%	14%	3%	59
Children	0	72%	23%	5%	615
	1	76%	20%	5%	82
	2	67%	27%	6%	100
	3 or more	68%	26%	5%	.29
Gender	Fernale	71%	22%	7%	432
	Male	74%	23%	3%	360
Source	Mailed to Households	74%	21%	6%	525
	Town Emeil List	69%	27%	5%	321

		Not Concerned	Concerned	Very Concerned	N
Overall		81%	15%	3%	914
Durham	Downtown area	74%	23%	3%	155
Location	North of Main Street to border	83%	14%	376	220
	East of Rt. 108. South of the Oyster River	87%	8%	5%	187
	West of Rt. 108, South of Main St.	81%	17%	2%	243
	Other (Please specify)	73%	23%	5%	32
Deen/Rent	Ownhome	82%	15%	3%	764
Home	Renthome	77%	20%	3%	66
	Other	82%	13%	4%	67
UNH Student	Tes	75%	20%	576	20
	No	81%	26%	3%	875
Age	Under 30	78%	17%	4%	23
	30.39	88%	.9%	2%	69
	40-49	84%	14%	2%	95
	50-59	84%	12%	4%	109
	60-69	82%	13%	596	168
	70-75	79%	19%	2%	193
	IID and older	77%	19%	4%	83
Children	0	80%	17%	3%	681
	1	0.01%	9%	4%	82
	2	87%	10%	2%	100
	3 or more	79%	21%		29
Gender	Ferrare	79%	18%	4%	484
	Male	85%	13%	29	373
Source	Mailed to Households	81%	10%	3%	575
	TownEmailList	83%	34%	3%	339

02, 4 How concerned are you about the following situations in Durham during <u>day time</u> hours? Driving through Durham

Q2_5: How concerned are you about the fol	llowing situations is	i Durham during <u>day time</u>	hours? Children in danger

		Not Concerned	Concerned	Very Concerned	N
Overall		80%	19%	1%	867
Durham	Downtown area	83%	3.6%	1%	150
Location	North of Main Street to border	79%	20%	1%	249
	East of Rt. 108, South of the Oyster River	83%	16%	1%	184
	West of Ht. 108, South of Main St.	80%	19%	1%	230
	Other (Piezoe specify)	0.4%	16%		29
Own/Rent	Ownhome	80%	18%	1%	733
Home	Renthome	84%	16%		63
	Other	80%	18%	2%	55
UNH Student	Yes	194%	1.0%		- 19
	140	80%	19%	1%	829
Age	Under 30	91%	9%		23
	30.39	90%	10%		69
	40-49	74%	23%	2%	
	50.53	86%	12%	2%	106
	60-69	82%	18%	196	165
	70.75	76%	22%	2%	177
	IID and older	72%	29%		68
Children	0	82%	17%	1%	638
	1	103%	16%	1%	83
	2	73%	25%	2%	100
	3 or more	72%	22%	6%	18
Gender	Fernale	81%	1999	1%	443
	Male	80%	19%	1%	369
Source	Mailed to Households	79%	20%	1%	538
	Town Emeil List	82%	17%	196	329

		Not Concerned	Concerned	Very Concerned	N
Overall		52%	41%	7%	863
Durham	Downtown area	63%	33%	676	150
Location	North of Main Street to border	47%	47%	6%	249
	East of Rt. 108. South of the Oyster River	53%	39%	8%	184
	West of Rt. 108, South of Main St.	51%	42%	.7%	225
	Other (Please specify)	35%	55%	10%	20
Dwn/Rent	Ownhome	51%	42%		725
Home	Rent home	67%	27%	6%	66
	Other	48%	46%	596	56
UNH Student	Tes	74%	2596		39
	140	51%	41%	8%	826
Age	Under 30	74%	26%		23
	30-39	81%	19%		69
	40-49	60%	38%	2%	95
	50.53	51%	40%	9%	105
	60-69	52%	39%	9%	166
	70.75	39%	53%	876	174
	IID and older	38%	54%	7%	68
Children	0	50%	43%	8%	633
	1	64%	31%	576	81
	2	55%	40%	5%	100
	3 or more	53%	37%	11%	29
Gender	Fernale	52%	41%	7%	439
	Male	52%	41%	7%	369
Source	Mailed to Households	50%	41%	176	536
	Town Email List	54%	41%	676	327

02, 6: How concerned are you about the following situations in Durham during day time hours? Children being exposed to drugs

		Not Concerned	Concerned	Very Concerned	N
Overall		87%	12%	1%	908
Durham	Downtown area	87%	11%	296	156
Location	North of Main Street to border	86%	13%	1%	263
	East of Rt. 108. South of the Oyster River	90%	9%	1%	188
	West of Rt. 108, South of Main St.	87%	12%	1%	244
	Other (Please specify)	77%	23%		22
Own/Rent	Ownhome	88%	11%	1%	760
Home	Rent home	80%	20%		66
	Other	80%	37%	3%	65
UNH Student	Tes	6.0%	32%		39
	140	87%	11%	1%	871
Age	Under 30	78%	22%		23
	30-39	91%	.9%		69
	40-49	29%	9%	1%	95
	50.53	90%	10%		108
	60-69	87%	12%	1%	169
	70.75	86%	12%	3%	191
	IID and older	83%	17%		82
Children	0	87%	12%	1%	676
	1	91%	9%		82
	2	90%	2%	1%	100
	3 or more	84%	11%	5%	29
Gender	Ferrale	89%	11%	196	475
	Male	87%	12%	1%	375
Source	Mailed to Households	d7%	12%	1%	570
	Town Emeil List	88%	12%	196	338

02. 7: How concerned are you about the following situations in Durham during gay-time hours? Strangers lottering near your home

		Not Concerned	Concerned	Very Concerned	N
Overall		87%	11%	2%	889
Durham	Downtown area	87%	11%	2%	153
Location	North of Main Street to border	86%	11%	4%	256
	East of Rt. 108, South of the Oyster River	88%	11%	1%	186
	West of Ht. 108, South of Main St.	89%	10%	1%	238
	Other (Please specify)	77%	23%		22
Dwn/Rent	Ownhome	88%	10%	2%	746
Home	Rent tome	84%	16%		64
	Other	76%	19%	596	62
UNH Student	Tes	95%	576		20
	filo	87m	33%	2%	851
Age	Under 30	91%	9%		23
	30.39	94%	4%	1%	69
	40-49	85%	14%	196	94
	50.53	91%	9%		108
	60-69	86%	9%	576	168
	70-75	85%	31%	3%	184
	IID and older	78%	18%	4%	76
Children	0	87%	11%	2%	657
	1	86%	11%	2%	83
	2	95%	5%		100
	3 or more	79%	16%	5%	29
Gender	Ferrais	88%	10%	2%	459
	Male	06%	12%	2%	374
Source	Mailed to Households	88%	10%	2%	557
	Town Email List	85%	13%	2%	332

02, 8: How concerned are you about the following situations in Durham during day time hours? Illegal parking downtown

		Not Concerned	Concerned	Very Concerned	N
Overall		87%	11%	2%	698
Durham	Downtown area	81%	15%	4%	155
Location	North of Main Street to border	85%	13%	2%	258
	East of Rt. 108. South of the Oyster River	93%	7%		189
	West of Ht. 108, South of Main St.	89%	10%	1%	241
	Other (Please specify)	82%	3.0%		22
Dwn/Rent	Ownhome	88%	31%	2%	754
Home	Rent home	80%	18%	2%	65
	Other	84%	.11%	5%	62
UNH Student	Tes	90%	10%		20
	140	87m	11%	2%	850
Age	Under 30	91%	9%		23
	30-39	91%	675	2%	69
	40-49	93%	5%	2%	96
	50.53	89%	12%		107
	60-69	83%	15%	4%	169
	70.75	87%	12%	1%	186
	IID and older	84%	15%	1%	79
Children	0	86%	12%	296	665
	1	93%	7%		83
	2	93%	5%	2%	100
	3 or more	89%		11%	29
Gender	Ferrale	87%	12%	196	467
	Male	87%	11%	2%	376
Source	Mailed to Households	80%	10%	2%	561
	Town Emeil List	85%	13%	2%	337

02.9: How concerned are you about the following situations in Durham during gay time hours? Illegal parking near your home

		Not Concerned	Concerned	Very Concerned	N
Overall		95%	4%	1%	806
Durham	Downtown area	94%	5%	196	142
Location	North of Main Street to border	.95%	3%	2%	223
	East of Rt. 108. South of the Oyster River	96%	4%		176
	West of Ht. 108, South of Main St.	96%	3%	1%	213
	Other (Please specify)	90%	10%		20
Deen/Rent	Ownhorse	96%	3%	2%	685
Horné	Rent home	90%	10%		58
	Other	89%	6%	4%	48
UNH Student	Tes	9576	576		39
	fao	25%	4%	1%	769
Age	Under 30	96%	4%		23
	30-39	99%	199		69
	40-49	95%	2%	2%	94
	50-59	90%	10%		103
	60-69	94%	4%	176	156
	70-75	96%	2%	2%	158
	IID and older	96%	2%	2%	50
Children	0	94%	4%	1%	579
	1	98%	2%		82
	2	96%	2%	2%	50
	3 or more	89%	5%	5%	29
Gender	Ferrais	95%	4%	1%	404
	Male	95%	2%	2%	952
Source	Mailed to Households	96%	3%	1%	493
	Town Emeil List	93%	6%	196	315

02_10. How concerned are you about the following situations in Durham during day-time hours? Illegal parking where you work

		Not Concerned	Concerned	Very Concerned	N
Overall		85%	13%	3%	051
Durham	Downtown area	95%	14%	2%	153
Location	North of Main Street to border	91%	16%	4%	246
	East of Rt. 108. South of the Oyster River	95%	32%	1%	182
	West of Rt. 108, South of Main St.	95%	13%	3%	226
	Other (Please specify)	90%	25%		20
Dwn/Rent	Ownhome	95%	13%	2%	725
Home	Rent home	90%	21%		61
	Other	83%	24%	596	59
UNH Student	Tes	95/16	576		39
	140	94%	25%	3%	824
Age	Under 30	96%	4%		23
	30-39	100%	-4%	1%	69
	40-49	96%	16%	2%	95
	50.53	93%	17%	2%	108
	60-69	99%	14%	4%	167
	70.75	93%	3,0%	3%	174
	IID and older	83%	20%	6%	65
Children	0	92%	15%	3%	631
	1	99%	9%	296	82
	2	50%	14%	1%	100
	3 or more	89%	16%	5%	.29
Gender	Ferrale	92%	18%	2%	439
	Male	96%	11%	3%	369
Source	Mailed to Households	93%	13%	2%	536
	Town Emeil List	94%	17%	4%	325

02_11: How concerned are you about the following situations in Durham during day-time hours? Illegal parking near public schools

Q2_12 How concerned are you about the following situations in Durham during day-time hours? Having your vehicle vandalized, broken into, or stolen

		Not Concerned	Concerned	Very Concerned	N
Overall		74%	24%	2%	910
Durham	Downtownarea	78%	17%	5%	155
Location	North of Main Street to border	77%	20%	3%	269
	East of Rt. 108; South of the Oyster River	71%	20%	2%	189
	West of Ht. 100, South of Main St.	70%	29%	2%	242
	Other (Pieese specify)	62%	29%	10%	21
Dwn/Rent	Ownhome	23%	24%	.2%	758
Home	Rent home	76%	19%	4%	68
	Other	75%	19%	6%	- 67
UNH Student	Yes	75%	20%	596	20
	No	73%	24%	2%	872
Age	Under 30	78%	17%	4%	23
	30-39	83%	17%		69
	40-49	74%	24%	2%	95
	50.59	77%	23%		IOR
	60-69	70%	25%	5%	170
	70-79	74%	23%	3%	189
	BD and older	72%	20%	2%	85
Children	0	74%	23%	3%	678
	1	80%	20%		82
	2	71%	27%	2%	99
	3 or more	68%	26%	.5%	29
Gender	Female	75%	22%	3%	477
	Maie	73%	25%	2%	376
Source	Mailed to Households	74%	23%	4%	574
	Town Email List	73%	25%	2%	336

		Not Concerned	Concerned	Very Concerned	N
Overall		72%	26%	2%	905
Durham	Downtown area	78%	19%	2%	154
Location	North of Main Street to border	72%	25%	2%	269
	East of Rt. 108. South of the Oyster River	67%	30%	3%	187
	West of Ht. 108, South of Main St.	71%	27%	1%	238
	Other (Please specify)	82%	1.0%		22
Dwn/Rent	Ownhome	70%	20%	2%	755
Home	Rent tome	79%	16%	4%	67
	Other	86%	.11%	3%	66
UNH Student	Tes	65%	20%	15%	20
	140	72%	25%	2%	867
Age	Under 30	70%	22%	9%	23
	30-39	79%	21%		68
	40-49	74%	24%	2%	95
	50-53	73%	26%	1%	108
	60-69	66%	31%	3%	167
	70-75	74%	24%	3%	189
	IID and older	73%	26%	1%	82
Children	0	72%	25%	3%	674
	1	75%	25%		83
	2	71%	23%	2%	99
	3 or more	74%	16%	2.2%	29
Gender	Ferrais	76%	22%	2%	473
	Male	69%	29%	294	374
Source	Mailed to Households	74%	24%	3%	568
	Town Email List	69%	29%	2%	337

Q3_1: How concerned are you about the following situations in Durham during <u>night-time</u> hours? Having your home burglarized

		Not Concerned	Concerned	Very Concerned	N
Overall		76%	21%	3%	682
Durham	Downtown area	79%	16%	596	154
Location	North of Main Street to border	75%	22%	376	256
	East of Rt. 108. South of the Oyster River	82%	16%	2%	185
	West of Ht. 108, South of Main St.	73%	23%	3%	232
	Other (Please specify)	57%	43%		23
Own/Rent	Ownhome	76%	20%	2%	729
Home	Renthome	75%	22%	3%	67
	Other	68%	27%	5%	59
UNH Student	Tes	74%	2.6%	1.1%	39
	filo	76%	21%	3%	B44
Age	Under 30	65%	26%	9%	23
	30.39	84%	13%	2%	68
	40-49	75%	19%	.576	95
	50.53	79%	18%	4%	108
	60-69	81%	16%	3%	166
	70.75	09%	29%	2%	182
	IID and older	73%	23%	4%	74
Children	0	75%	22%	3%	654
	1	79%	16%	576	83
	2	77%	19%	476	50
	3 or more	84%	11%	5%	2.9
Gender	Ferraie	70%	26%	4%	456
	Male	34%	15%	2%	371
Source	Mailed to Households	76%	21%	3%	550
	Town Emeil List	77%	21%	3%	332

03.2: How concerned are you about the following situations in Durham during night-time hours? Walking within Durham

Q3_3: How concerned are you about the following situations in Durham during night time hours? Bicycling in Durham	urham
-------------------------------------------------------------------------------------------------------------------	-------

		Not Concerned	Concerned	Very Concerned	N
Overall		54%	35%	11%	827
Durham	Downtown area	56%	32%	13%	151
Location	North of Main Street to border	52%	39%	9%	235
	East of Rt. 108. South of the Oyster River	59%	32%	9%	176
	West of Ht. 108, South of Main St.	52%	35%	14%	214
	Other (Piezoe specify)	50%	39%	11%	3.8
Dwn/Rent	Ownhome	53%	35%	11%	609
Home	Renthome	64%	25%	11%	61
	Other	57%	30%	8%	53
UNH Student	Yes	50%	32%	1.1%	19
	140	54%	35%	11%	792
Age	Under 30	61%	30%	9%	23
	30.39	62%	28%	10%	68
	40-49	53%	34%	1.3%	94
	50.59	51%	37%	12%	105
	60-69	53%	34%	14%	160
	70-75	53%	37%	10%	166
	IID and older	59%	31%	9%	54
Children	0	55%	35%	10%	601
	1	60%	25%	15%	180
	2	53%	35%	12%	- 99
	3 or more	47%	42%	11%	.19
Gender	Fernale	50%	37%	13%	420
	Male	61%	31%	0%	356
Source	Mailed to Households	56%	32%	12%	509
	Town Emeil List	51%	38%	10%	318

		Not Concerned	Concerned	Very Concerned	N
Overall		79%	18%	4%	891
Durham	Downtown area	74%	23%	3%	151
Location	North of Main Street to border	79%	17%	376	265
	East of Rt. 108. South of the Oyster River	83%	12%	5%	186
	West of Rt. 108, South of Main St.	78%	19%	3%	236
	Other (Please specify)	81%	10%	10%	23
Dwn/Rent	Ownhome	79%	18%	2%	750
Home	Renthome	77%	17%	676	64
	Other	79%	16%	5%	62
UNH Student	Tes	80%	10%	10%	20
	No	78%	18%	4%	854
Age	Under 30	78%	13%	9%	23
	30.39	85%	12%	2%	68
	40-49	80%	17%	3%	- 95
	50-59	81%	17%	2%	106
	60-69	81%	15%	4%	166
	70.75	78%	18%	5%	187
	IID and older	77%	18%	5%	77
Children	0	78%	18%	4%	662
	1	0.4%	12%	4%	82
	2	81%	37%	210	- 99
	3 or more	68%	26%	5%	19
Gender	Ferrais	76%	19%	4%	468
	Male	82%	15%	3%	371
Source	Mailed to Households	78%	18%	4%	558
	Town Emeil List	79%	17%	3%	333

03, 4 How concerned are you about the following situations in Durham during night-time hours? Driving through Durham

Q3_5: How concerned are you about the follow	ring situations in Durhan	n during <u>night-time</u> hours? (hildren in danger

		Not Concerned	Concerned	Very Concerned	N
Overall		72%	26%	2%	839
Durham	Downtown area	26%	22%	3%	148
Location	North of Main Street to border	69%	29%	2%	240
	East of Rt. 108. South of the Oyster River	74%	23%	3%	180
	West of Ht. 108, South of Main St.	72%	27%	1%	220
	Other (Piezoe specify)	68%	32%		39
Dwn/Rent	Ownhome	72%	26%	2%	732
Home	Renthome	79%	19%	2%	62
	Other	67%	27%	6%	52
UNH Student	Yes	6.0%	32%		39
	No	72%	25%	2%	802
Age	Under 30	74%	26%		23
	30.39	91%	9%		68
	40-49	71%	27%	2%	.93
	50.53	76%	21%	2%	104
	60-69	71%	20%	3%	160
	70-75	67%	29%	416	106
	HD and older	58%	38%	3%	65
Children	0	71%	27%	291	615
	1	75%	24%	1%	79
	2	74%	24%	2%	. 99
	3 or more	78%	11%	11%	18
Gender	Ferraie	70%	27%	3%	422
	Male	74%	24%	2%	363
Source	Mailed to Households	72%	20%	3%	516
	Town Emeil List	72%	27%	2%	323

		Not Concerned	Concerned	Very Concerned	N
Overall		53%	39%	10%	B47
Durham	Downtown area	60%	34%	676	148
Location	North of Main Street to border	48%	42%	10%	245
	East of Rt. 108, South of the Oyster River	55%	39%	10%	182
	West of Rt. 108, South of Main St.	53%	37%	10%	221
	Other (Piezoe specify)	33%	50%	1.1%	3.0
Deen/Rent	Ownhome	52%	38%	9%	714
Home	Renthome	68%	24%	8%	62
	Other	45%	41%	14%	56
UNH Student	Yes	6.0%	32%		39
	No	52%	38%	10%	811
Age	Under 30	74%	26%		23
	30.39	76%	22%	1%	67
	40-49	59%	36%	5%	95
	50.53	52%	36%	12%	103
	60-69	58%	33%	9%	162
	70.75	-80%	43%	12%	166
	IID and older	34%	51%	14%	70
Children	0	51%	39%	10%	621
	1	60%	31%	9%	180
	2	56%	30%	0%	50
	3 or more	58%	32%	11%	2.9
Gender	Ferraie	52%	37%	11%	427
	Male	55%	32%	876	365
Source	Mailed to Households	51%	22%	10%	526
	Town Emeil List	55%	39%	8%	321

03_6: How concarmed are you about the following situations in Durham during night-time hours? Children being exposed to drugs

		Not Concerned	Concerned	Very Concerned	N
Overall		81%	16%	3%	889
Durham	Downtown area	81%	14%	596	155
Location	North of Main Street to border	80%	17%	2%	258
	East of Rt. 108, South of the Oyster River	84%	14%	2%	186
	West of Ht. 108, South of Main St.	94%	13%	3%	236
	Other (Please specify)	62%	32%	5%	21
Dwn/Rent	Ownhome	82%	15%	2%	745
Home	Renthome	75%	22%	3%	63
	Other	79%	18%	3%	61
UNH Student	Yes	50%	37%	5%	39
	No	82%	15%	3%	853
Age	Under 30	65%	30%	4%	23
	30-39	91%	.9%		68
	40-49	84%	13%	3%	94
	50.53	81%	18%	1%	107
	60-69	83%	14%	3%	168
	70.75	79%	16%	5%	184
	IID and older	72%	29%		76
Children	0	81%	16%	3%	657
	1	0.01%	12%		82
	2	84%	15%	2%	99
	3 or more	74%	16%	11%	29
Gender	Ferraie	81%	16%	3%	459
	Male	83%	14%	2%	374
Source	Mailed to Households	81%	10%	3%	555
	Town Emeil List	83%	14%	3%	334
	Town Emeil List	83%	14%	3%	

03_7: How concerned are you about the following situations in Durham during night-time hours? Strangers loitering near your home

.Q3_8: How concerned are you about the following	ng situations in Durham durin	ng night-time hours? Illegal parkin	g downtown

		Not Concerned	Concerned	Very Concerned	N
Overall		88%	11%	1%	682
Durham	Downtown area	80%	10%	1%	154
Location	North of Main Street to border	86%	10%	3%	257
	East of Rt. 108. South of the Oyster River	91%	9%		187
	West of Ht. 108, South of Main St.	88%	10%	1%	232
	Other (Piezoe specify)	2016	11%		.29
Dwn/Rent	Ownhome	129%	10%	1%	741
Home	Renthome	84%	14%	2%	64
	Other	79%	18%	3%	61
UNH Student	Yes	95%	576		20
	No	88%	11%	2%	845
Age	Under 30	91%	9%		23
	30.39	94%	4%	1%	68
	40-49	20%	9%	196	95
	50.53	91%	9%		107
	60-69	90%	8%	2%	167
	70.75	85%	12%	3%	182
	IID and older	79%	21%		76
Children	0	87%	.11%	291	652
	1	90%	9%	196	82
	2	94%	5%	1%	99
	3 or more	84%	16%		29
Gender	Ferraie	89%	11%	196	454
	Male	88%	10%	2%	373
Source	Mailed to Households	89%	10%	2%	554
	Town Emeil List	87%	12%	196	328

Overall Durham		87%			
Durham			11%	2%	682
	Downtown area	06%	10%	576	152
Location	North of Main Street to border	86%	12%	2%	259
	East of Rt. 108. South of the Oyster River	91%	9%	1%	186
	West of Ht. 108, South of Main St.	89%	9%	3%	231
	Other (Please specify)	76%	24%		23
Deen/Rent	Ownhome	87%	10%	2%	738
Home	Rent home	81%	15%	4%	67
	Other	85%	.11%	3%	61
UNH Student	Tes	90%	20%		20
	fao	87%	11%	2%	845
Age	Under 30	91%	9%		23
	30-39	96%	199	2%	68
	40-49	92%	676	3%	95
	50-59	91%	8%	1%	106
	60-69	84%	13%	3%	165
	70-75	86%	11%	3%	183
	HD and older	75%	23%	1%	73
Children	0	85%	13%	291	653
	1	99%	156		83
	2	94%	4%	2%	99
	3 or more	84%	5%	11%	29
Gender	Ferrais	87%	11%	2%	459
	Male	87%	11%	2%	370
Source	Mailed to Households	80%	10%	2%	552
	Town Emeil List	85%	12%	3%	330

03,9: How concerned are you about the following situations in Durham during night-time hours? Illegal parking near your home

		Not Concerned	Concerned	Very Concerned	N
Overall		94%	5%	1%	818
Durham	Downtown area	95%	4%	196	149
Location	North of Main Street to border	94%	675		231
	East of Rt. 108. South of the Oyster River	96%	4%	1%	178
	West of Ht. 108, South of Main St.	96%	4%		213
	Other (Piezoe specify)	94%	676		3.0
Deen/Rent	Ownhome	95%	4%	0%	694
Home	Renthome	93%	7%		60
	Other	96%	10%	4%	50
UNH Student	Yes	95/16	576		39
	No	95%	5%	1%	783
Age	Under 30	95%	5%		22
	30.39	100%			68
	40-49	93%	676	1%	94
	50.53	93%	7%		105
	60-69	95%	4%	176	156
	70.75	96%	3%	1%	159
	IID and older	84%	14%	2%	58
Children	0	94%	6%	1%	592
	1	100%			82
	2	57%	2%		50
	3 or more	84%	16%		29
Gender	Ferraie	95%	5%	0%	409
	Male	95%	5%	0%	358
Source	Mailed to Households	94%	5%	1%	504
	Town Emeil List	94%	5%	196	314

Q3_10. How concerned are you about the following situations in Durham during night-time hours? Illegal parking where you work

		Not Concerned	Concerned	Very Concerned	N
Overall		86%	12%	2%	856
Durham	Downtown area	90%	8%	196	153
Location	North of Main Street to border	84%	14%	2%	248
	East of Rt. 108, South of the Oyster River	89%	9%	2%	182
	West of Ht. 108, South of Main St.	87%	12%	1%	224
	Other (Please specify)	83%	17%		3.8
Dwn/Rent	Ownhome	87%	31%	2%	724
Home	Renthome	87%	11%	2%	62
	Other	74%	21%	596	57
UNH Student	Yes	95%	576		39
	No	86%	12%	2%	821
Age	Under 30	95%	5%		22
	30-39	99%	1%		68
	40-49	93%	2%	1%	.95
	50.53	86%	12%	2%	107
	60-69	80%	10%	2%	164
	70.75	82%	3.4%	4%	172
	IID and older	70%	26%	4%	69
Children	0	84%	13%	296	628
	1	95%	5%		82
	2	91%	7%	2%	99
	3 or more	84%	16%		29
Gender	Ferraie	84%	14%	2%	436
	Male	89%	9%	2%	367
Source	Mailed to Households	86%	13%	1%	536
	Town Emeil List	86%	31%	3%	320

Q3_11: How concerned are you about the following situations in Durham during night-time hours? Illegal parking near public schools

03.12 How concerned are you about the following situations in Durham during night time hours? Having your vehicle vandalized, broken into, or stolen

		Not Concerned	Concerned	Very Concerned	N
Overall		67%	29%	416	890
Durham	Downtown area	68%	26%	7%	152
Location .	North of Main Street to border	69%	29%	3%	267
	East of Rt. 108, South of the Oyster River	66%	30%	416	186
	West of Ht. 100, South of Main St.	66%	30%	4%	234
	Other (Pieece specify)	58%	32%	12%	19
Own/Rent	Ownhome	66%	30%	4%	743
Home	Rent home	72%	21%	296	68
	Other	69%	27%	5%	64
UNH Student	Yes	60%	25%	15%	20
	No	67%	29%	476	854
Age	Under 30	65%	22%	13%	23
	30-39	84%	16%		68
	40-49	66%	27%	696	95
	50-59	60%	37%	3%	107
	60-69	63%	32%	5%	166
	70-79	70%	26%	4%	185
	90 and older	65%	31%	4%	100
Children	0	67%	28%	5%	664
	1	75%	25%		81
	2	63%	33%	4%	90
	3 or more	58%	37%	5%	19
Gender	Female	68%	27%	4%	461
	Main	67%	30%	3%	376
Source	Mailatto Households	6.7%	20%	5%	563
	Town Email List	67%	29%	4%	327

Q4_1: To what extent do you believe the issues listed below are a problem in Durham? Car horns/stereos/alarms

		Significant	Somewhat	Insignificant	N
Overall		4%	21%	74%	894
Durham	Downtown area	5%	26%	69%	155
Location	North of Main Street to border	4%	26%	70%	265
	East of Rt. 108. South of the Oyster River	3%	17%	80%	187
	West of Rt. 108, South of Main St.	4%	16%	80%	235
	Other (Please specify)	10%	19%	73%	21
Deen/Rent	Ownhome	3%	21%	76%	751
Home	Renthome	14%	30%	55%	.66
	Other	5%	25%	70%	61
UNH Student	Yes	25%	30%	45%	20
	No	3%	21%	75%	855
Age	Under 30	23%	14%	64%	22
	30.39	3%	13%	84%	69
	40-49	5%	14%	82%	34
	50-53	4%	22%	74%	109
	60-69	740	25%	74%	163
	70-75	5%	21%	74%	187
	BD and older	4%	29%	68%	81
Children	0	4%	23%	73%	662
	1	2%	3.8%	79%	82
	2	4%	16%	80%	- 99
	3 or more	5%	11%	84%	.29
Gender	Fernale	4%	25%	71%	468
	Male	3%	10%	80%	370
Source	Mailed to Households	5%	22%	73%	559
	Town Emeil List	2%	21%	77%	335

Q4, 2: To what extent do you believe the issues listed below are a problem in Durham? Speeding cars/Screeching times

		Significant	Somewhat	Insignificant	н
Overall		18%	49%	33%	903
Durham	Downtown area	18%	51%	31%	156
Location	North of Main Street to border	29%	50%	31%	265
	East of Rt. 108. South of the Oyster River	14%	46%	40%	186
	West of Rt. 108, South of Main St.	20%	49%	32%	241
	Other (Please specify)	3.8%	41%	41%	22
Deen/Rent	Ownhome	37%	50%	33%	755
Home	Renthome	29%	38%	32%	68
	Other	16%	50%	34%	64
UNH Student	Yes	35%	45%	20%	20
	No	18%	49%	33%	865
Age	Under 30	36%	36%	27%	22
	30.39	23%	49%	29%	69
	40-49	2,9%	52%	22%	95
	50-59	17%	55%	29%	108
	60-69	18%	47%	35%	167
	70-75	15%	45%	40%	189
	BD and older	34%	54%	31%	83
Children	0	17%	49%	34%	670
	1	20%	43%	30%	82
	2	21%	51%	29%	100
	3 or more	5%	58%	37%	.29
Gender	Fernale	18%	52%	30%	474
	Male	17%	45%	37%	374
Source	Mailed to Households	20%	47%	33%	566
	Town Emeil List	15%	52%	34%	337

Q4_3 To what extent do you belie	eve the issues listed below are a proble	em in Durham? Illegal drug possession and use

		Significant	Somewhat	Insignificant	ы
Overall		10%	48%	42%	861
Durham	Downtown area	7%	43%	45%	148
Location	North of Main Street to border	8%	52%	40%	250
	East of Rt. 108. South of the Oyster River	3196	44%	45%	185
	West of Rt. 108, South of Main St.	9%	49%	42%	225
	Other (Please specify)	3.5%	60%	25%	20
Dwn/Rent	Ownhome	10%	49%	42%	725
Home	Renthome	6%	40%	53%	62
	Other	12%	54%	33%	57
UNH Student	Yes	5%	57%	42%	19
	No	10%	49%	42%	824
Age	Under 30	5%	50%	45%	22
	30.39		25%	75%	69
	40-49	- 6%	45%	48%	.93
	50-53	14%	50%	36%	106
	60-69	12%	45%	44%	164
	70-75	9%	50%	32%	171
	BD and older	12%	59%	33%	69
Children	0	10%	50%	40%	631
	1	9%	43%	40%	83
	2	6%	46%	47%	99
	3 or more	5%	42%	53%	29
Gender	Fernale	10%	50%	40%	434
	Male	9%	40%	45%	371
Source	Mailed to Households	10%	40%	41%	535
	Town Emeil List	9%	48%	43%	326

Q4_4: To what extent do you believe the issues listed below are a problem in Durham? Illegal dumping/littering

		Significant	Somewhat	Insignificant	N
Overall		10%	42%	50%	885
Durham	Downtown area	10%	42%	40%	153
Location	North of Main Street to border	10%	37%	53%	258
	East of Rt. 108. South of the Oyster River	6%	44%	49%	186
	West of Rt. 108, South of Main St.	10%	39%	52%	236
	Other (Please specify)	9%	55%	36%	22
Deen/Rent	Ownhome	9%	40%	51%	746
Home	Renthome	10%	46%	44%	63
	Other	13%	41%	46%	63
UNH Student	Yes	10%	55%	35%	20
	No	9%	41%	50%	850
Age	Under 30	4%	61%	35%	23
	30.39	2%	33%	64%	69
	40-49	12%	31%	50%	- 95
	50-59	13%	35%	52%	107
	60-69	20%	42%	49%	168
	70.75	0%	40%	43%	180
	IID and older	8%	50%	42%	78
Children	0	9%	44%	47%	655
	1	7%	37%	60%	82
	2	12%	30%	58%	100
	3 or more	16%	26%	58%	.29
Gender	Female	11%	44%	45%	457
	Male	2%	36%	57%	376
Source	Mailed to Households	10%	40%	50%	551
	Town Email List	9%	43%	49%	338

		Significant	Somewhat	Insignificant	N
Overall		8%	26%	66%	884
Durham	Downtown area	3.3%	34%	53%	155
Location	North of Main Street to border	2%	28%	64%	259
	East of Rt. 108. South of the Oyster River	4%	20%	75%	182
	West of Rt. 108, South of Main St.	5%	22%	72%	236
	Other (Please specify)	10%	24%	67%	23
Dwn/Rent	Ownhome	6%	26%	68%	744
Home	Renthome	19%	31%	50%	64
	Other	8%	22%	70%	60
UNH Student	Yes	40%	15%	45%	20
	No	. 2%	26%	67%	846
Age	Under 30	27%	14%	59%	22
	30.39	6%	25%	70%	69
	40-49	10%	257%	65%	
	50-59	5%	29%	66%	107
	60-69	7%	29%	64%	168
	70.75	2%	25%	67%	181
	IID and older	9%	18%	73%	78
Children	0	7%	27%	65%	656
	1	4%	24%	73%	180
	2	20%	23%	67%	100
	3 or more	11%	26%	63%	29
Gender	Ferrale	9%	28%	63%	458
	Male	0%	23%	73%	371
Source	Mailed to Households	0%	24%	67%	553
	Town Emeil List	6%	29%	65%	331

Q4_5: To what extent do you believe the issues listed below are a problem in Durham? Loud music or other noise from homes

		Significant	Somewhat	Insignificant	N
Overall		8%	29%	64%	673
Durham	Downtown area	31%	30%	59%	155
Location	North of Main Street to border	9%	34%	57%	251
	East of Rt. 108. South of the Oyster River	6%	23%	71%	180
	West of Rt. 108, South of Main St.	8%	26%	67%	235
	Other (Please specify)	30%	15%	75%	20
Dwn/Rent	Ownhome	8%	20%	64%	735
Home	Renthome	29%	29%	52%	63
	Other	5%	31%	64%	59
UNH Student	Yes	25%	20%	55%	20
	No	8%	28%	64%	835
Age	Under 30	18%	23%	59%	22
	30.39	7%	29%	64%	69
	40-49	6%	24%	0.046	94
	50.53	7%	33%	60%	106
	60-69	7%	29%	63%	164
	70.75	11%	20%	61%	178
	IID and older	7%	23%	71%	75
Children	0	8%	29%	62%	642
	1	174	23%	70%	180
	2	7%	21%	72%	100
	3 or more	5%	.47%	47%	29
Gender	Ferraie	10%	31%	59%	448
	Male	0%	25%	69%	370
Source	Mailed to Households	10%	20%	64%	540
	Town Email List	6%	30%	64%	333

Q4_6: To what extent do you believe the issues listed below are a problem in Durham? Loud music or other noise from UNH facilities

Q4, 7. To what extent do you believe the issues listed below are a problem in Durham? Noisy neighbors

		Significant	Somewhat	Insignificant	N
Overall		6%	14%	79%	687
Durham	Downtown area	10%	22%	67%	153
Location	North of Main Street to border	7%	11%	82%	261
	East of Rt. 108. South of the Oyster River	3%	13%	84%	183
	West of Rt. 108, South of Main St.	5%	12%	64%	239
	Other (Please specify)	10%	20%	70%	20
Deen/Rent	Ownhome	5%	13%	82%	748
Home	Renthome	22%	17%	62%	64
	Other	2%	23%	70%	60
UNH Student	Tes	45%	5%	50%	20
	140	5%	15%	80%	850
Age	Under 30	32%	9%	59%	22
	30-39	6%	12%	83%	69
	40-49	676	17%	77%	
	50-53	4%	20%	76%	106
	60-69	3%	19%	78%	166
	70.75	9%	11%	80%	380
	IID and older	4%	11%	85%	81
Children	0	7%	14%	80%	655
	1	2%	15%	83%	82
	2	2%	16%	76%	100
	3 or more	5%	11%	84%	29
Gender	Ferraie	8%	15%	77%	458
	Male	5%	13%	0.3%	374
Source	Mailed to Households	2%	13%	80%	552
	Town Emeil List	4%	17%	79%	335

Q4_8. To what extent do you believe the issues listed below are a problem in Durham? Parking/Traffic problems

		Significant	Somewhat	Insignificant	N
Overall		11%	33%	56%	885
Durham	Downtown area	24%	30%	56%	151
Location	North of Main Street to border	11%	33%	56%	262
	East of Rt. 108. South of the Oyster River	6%	30%	64%	179
	West of Rt. 108, South of Main St.	12%	34%	54%	239
	Other (Please specify)	23%	36%	42%	22
Deen/Rent	Ownhome	10%	32%	57%	740
Home	Renthome	18%	33%	49%	67
	Other	15%	37%	48%	62
UNH Student	Tes	20%	30%	50%	20
	140	11%	33%	56%	647
Age	Under 30	1.8%	27%	55%	22
	30-39	13%	28%	59%	68
	40-49	12%	28%	60%	.93
	50-59	12%	35%	53%	107
	60-69	9%	32%	59%	164
	70.75	13%	33%	54%	183
	IID and older	13%	34%	5,3%	-85
Children	0	1199	34%	55%	656
	1	10%	25%	6.5%	83
	2	11%	30%	59%	99
	3 or more	16%	21%	53%	.29
Gender	Female	12%	35%	53%	460
	Male	9%	29%	63%	371
Source	Mailed to Households	11%	33%	55%	555
	Town Emeil List	11%	32%	52%	330

		Significant	Somewhat	Insignificant	N
Overall		29%	29%	91%	903
Durham	Downtown area	31%	30%	31%	154
Location	North of Main Street to border	30%	41%	29%	262
	East of Rt. 108. South of the Oyster River	24%	41%	35%	189
	West of Rt. 108, South of Main St.	31%	38%	32%	242
	Other (Please specify)	41%	23%	36%	22
Deen/Rent	Ownhome	30%	38%	31%	756
Home	Renthome	26%	37%	37%	65
	Other	28%	40%	32%	65
UNH Student	Yes	30%	35%	35%	20
	No	BOW	39%	32%	865
Age	Under 30	23%	36%	41%	22
	30.39	26%	26%	48%	69
	40-49	34%	31%	35%	34
	50-59	38%	35%	27%	108
	60-69	28%	37%	34%	166
	70.75	20%	47%	25%	190
	IID and older	24%	46%	30%	84
Children	0	29%	41%	30%	670
	1	31%	35%	35%	83
	2	30%	32%	37%	99
	3 or more	26%	42%	32%	29
Gender	Female	30%	45%	25%	471
	Male	.27%	32%	41%	377
Source	Mailed to Households	28%	40%	31%	563
	Town Email List	31%	37%	31%	340

Q4_9 To what extent do you believe the issues listed below are a problem in Durham? Pedestrians crossing road outside of crosswalks

Q4, 10. To what extent do you believe the	iccuss listed ballow are a nerthlast	in Durtham? Cars out visitin	in the market rises
104, 20. TO INTRUENDENCIO YOU DERIVALINE	closues roced below are a problem	in opmanic cars not yieron	ill co benestr istus

		Significant	Somewhat	Insignificant	ы
Overall		20%	45%	35%	899
Durham	Downtown area	25%	45%	31%	155
Location	North of Main Street to border	24%	44%	32%	263
	East of Rt. 108. South of the Oyster River	2196	44%	45%	186
	West of Rt. 108, South of Main St.	19%	45%	36%	240
	Other (Please specify)	24%	64%	23%	22
Deen/Rent	Ownhome	19%	45%	36%	757
Home	Renthome	26%	42%	32%	66
	Other	27%	38%	35%	63
UNH Student	Yes	45%	25%	30%	20
	No	20%	45m	36%	861
Age	Under 30	32%	36%	32%	22
	30.39	25%	33%	42%	69
	40-49	24%	42%	34%	95
	50-53	21%	44%	35%	109
	60-69	19%	45%	37%	167
	70-75	10%	49%	33%	185
	BD and older	16%	47%	37%	81
Children	0	19%	45%	35%	666
	1	22%	41%	37%	82
	2	25%	40%	35%	100
	3 or more	11%	47%	42%	29
Gender	Fernale	21%	49%	30%	472
	Male	17%	39%	44%	372
Source	Mailed to Households	20%	43%	37%	559
	Town Emeil List	21%	46%	33%	340

Q4, 11: To what extent do you believe the issues listed below are a problem in Durham? Ca	rs not yielding to bicyclists
-------------------------------------------------------------------------------------------	-------------------------------

		Significant	Somewhat	Insignificant	п
Overall		20%	47%	34%	874
Durham	Downtown area	27%	42%	32%	152
Location	North of Main Street to border	21%	49%	31%	251
	East of Rt. 108. South of the Oyster River	12%	45%	43%	183
	West of Rt. 108, South of Main St.	19%	49%	31%	235
	Other (Please specify)	18%	\$5%	27%	22
Dwn/Rent	Ownhome	19%	47%	33%	741
Home	Renthome	21%	-64%	35%	62
	Other	19%	44%	37%	67
UNH Student	Yes	25%	30%	45%	20
	No	29%	47%	33%	836
Age	Under 30	14%	38%	48%	21
	30.39	23%	41%	36%	69
	40-49	24%	43%	3.3%	95
	50-59	20%	51%	29%	108
	60-69	25%	42%	33%	166
	70-75	16%	52%	32%	180
	BD and older	10%	47%	43%	72
Children	0	18%	48%	34%	644
	1	25%	43%	72%	83
	2	27%	39%	34%	100
	3 or more	5%	58%	37%	29
Gender	Fernale	19%	51%	30%	447
	Male	19%	42%	40%	372
Source	Mailed to Households	18%	45%	36%	539
	Town Emeil List	22%	49%	29%	335

94

		Significant	Somewhat	Insignificant	N
Overall		14%	34%	52%	670
Durham	Downtown area	20%	30%	50%	151
Location	North of Main Street to border	12%	35%	53%	251
	East of Rt. 108. South of the Oyster River	10%	30%	60%	187
	West of Rt. 108, South of Main St.	13%	37%	50%	231
	Other (Please specify)	20%	40%	40%	20
Dwn/Rent	Ownhome	13%	34%	53%	736
Home	Renthome	31%	26%	43%	61
	Other	12%	31%	57%	58
UNH Student	Tes	40%	25%	35%	20
	140	13%	34%	53%	833
Age	Under 30	32%	23%	45%	22
	30-39	25%	25%	52%	69
	40-49	29%	29%	52%	- 95
	50-59	11%	40%	49%	106
	60-69	13%	38%	49%	160
	70.75	12%	31%	56%	181
	IID and older	7%	39%	54%	74
Children	0	13%	33%	54%	640
	1	32%	35%	53%	83
	2	21%	29%	50%	100
	3 or more	11%	26%	53%	29
Gender	Ferraie	14%	34%	52%	447
	Male	12%	33%	54%	369
Source	Mailed to Households	13%	32%	56%	542
	Town Emeil List	16%	37%	47%	328

Q4_32. To what extent do you believe the issues listed below are a problem in Durham? Inadequate bicycle signage and roadway markings

Q4_13. To what extent do you believe the issues listed below are a problem in Durham? Bicyclists riding o	n sidewalks

		Significant	Somewhat	Insignificant	N
Overall		10%	29%	61%	673
Durham	Downtown area	31%	26%	63%	153
Location	North of Main Street to border	9%	31%	60%	251
	East of Rt. 108. South of the Oyster River	10%	24%	65%	184
	West of Rt. 108, South of Main St.	10%	31%	59%	234
	Other (Please specify)	30%	45%	45%	20
Dwn/Rent	Ownhome	9%	29%	62%	741
Home	Rent home	18%	29%	53%	62
	Other	13%	30%	57%	56
UNH Student	Yes	30%	25%	45%	20
	No	9%	29%	62%	836
Age	Under 30	36%	14%	50%	22
	30.39	6%	30%	58%	69
	40-49	13%	27%	61%	
	50.53	14%	27%	59%	105
	60-69	7%	24%	68%	165
	70.75	7%	33%	62%	176
	IID and older	6%	35%	59%	78
Children	0	10%	28%	61%	642
	1	7%	26%	67%	83
	2	2%	34%	58%	100
	3 or more	11%	21%	68%	29
Gender	Fernale	10%	29%	61%	447
	Male	9%	29%	6296	372
Source	Mailed to Households	10%	29%	60%	541
	Town Emeil List	10%	28%	62%	332

Q4_14. To what extent do you believe the issues listed below are a problem in Durham? Inadequate street lighting

		Significant	Somewhat	Insignificant	N
Overall		13%	29%	59%	881
Durham	Downtown area	13%	26%	62%	151
Location	North of Main Street to border	13%	30%	57%	258
	East of Rt. 108. South of the Oyster River	15%	24%	61%	185
	West of Rt. 108, South of Main St.	12%	28%	60%	234
	Other (Please specify)	24%	41%	45%	22
Deen/Rent	Ownhome	13%	20%	58%	740
Home	Renthome	20%	17%	53%	65
	Other	5%	22%	73%	60
UNH Student	Yes	25%	30%	45%	20
	No	13%	28%	60%	643
Age	Under 30	18%	32%	50%	22
	30.39	13%	25%	62%	69
	40-49	15%	35%	52%	- 95
	50-59	14%	31%	54%	105
	60-69	15%	27%	59%	164
	70.75	11%	30%	59%	178
	IID and older	.9%	23%	68%	82
Children	0	12%	26%	61%	652
	1	16%	29%	55%	82
	2	14%	31%	55%	50
	3 or more	16%	26%	58%	2.9
Gender	Female	14%	30%	56%	454
	Male	33%	24%	64%	372
Source	Mailed to Households	13%	24%	63%	547
	Town Emeil List	13%	33%	54%	334

Q4_15: To what extent do you believe the issues listed below are a problem in Durham? Public drinking/intoxication

		Significant	Somewhat	Insignificant	ы
Overall		11%	37%	52%	877
Durham	Downtown area	12%	30%	50%	154
Location	North of Main Street to border	11%	41%	48%	256
	East of Rt. 108. South of the Oyster River	7%	36%	57 %	183
	West of Rt. 108, South of Main St.	12%	32%	55%	233
	Other (Please specify)	35%	25%	50%	20
Deen/Rent	Ownhome	11%	37%	53%	7.29
Home	Renthome	17%	34%	49%	65
	Other	.9%	40%	53%	67
UNH Student	Yes	25%	30%	45%	20
	No	11%	37%	52%	839
Age	Under 30	23%	27%	50%	22
	30.39	- 6%	30%	64%	69
	40-49	2.7%	27%	56%	95
	50-59	14%	42%	43%	106
	60-69	9%	40%	52%	162
	70.75	12%	41%	47%	182
	IID and older	4%	35%	61%	75
Children	0	10%	39%	51%	647
	1	3.1%	34%	55%	82
	2	14%	29%	57%	100
	3 or more	16%	37%	47%	.29
Gender	Female	13%	39%	49%	448
	Male	2%	36%	56%	374
Source	Mailed to Households	12%	34%	54%	546
	Town Email List	9%	42%	49%	331

Q4_16. To what extent do you believe the issues listed below are a problem in Durham! Stray/Barking dogs

		Significant	Somewhat	Insignificant	N
Overall		5%	18%	77%	687
Durham	Downtown area	6%	17%	77%	156
Location	North of Main Street to border	5%	17%	78%	258
	East of Rt. 108. South of the Oyster River	3%	19%	77%	185
	West of Rt. 108, South of Main St.	6%	18%	76%	236
	Other (Please specify)		27%	73%	22
Deen/Rent	Ownhome	5%	19%	76%	247
Home	Renthome	8%s	13%	80%	64
	Other	5%	13%	82%	60
UNH Student	Tes	5%	20%	75%	20
	140	5%	18%	22%	849
Age	Under 30	9%	5%	82%	22
	30-39	4%	17%	78%	69
	40-49	5%	22%	73%	
	50-59	4%	16%	80%	106
	60-69	7%	15%	78%	166
	70-75	415	20%	76%	183
	IID and older	4%	19%	77%	79
Children	0	5%	17%	78%	655
	1	5%	16%	79%	82
	2	4%	24%	72%	100
	3 or more	11%	11%	79%	.19
Gender	Female	5%	19%	76%	458
	Male	5%	17%	78%	374
Source	Mailed to Households	6%	18%	76%	551
	Town Emeil List	4%	18%	78%	336

04 17: To what extent do you believe the	issues listed below are a problem	in Durham? Trispassing upon your property
of a line of the second s	Consideration and the second sec	the state of the s

		Significant	Somewhat	Insignificant	N
Overall		5%	12%	84%	895
Durham	Downtown area	4%	10%	85%	156
Location	North of Main Street to border	4%	10%	86%	262
	East of Rt. 108. South of the Oyster River	3%	10%	87%	184
	West of Rt. 108, South of Main St.	6%	12%	82%	241
	Other (Please specify)	9%	3,0%	73%	22
Dwn/Rent	Ownhome	4%	11%	64%	753
Home	Renthome	9%	12%	78%	65
	Other	7%	31%	82%	61
UNH Student	Yes	20%	5%	75%	20
	No	4%	12%	84%	857
Age	Under 30	14%	5%	82%	22
	30.39		17%	83%	69
	40-49	- 6%	11%	8296	95
	50-59	5%	12%	83%	107
	60-69	2%	11%	87%	168
	70.75	6%	12%	82%	184
	IID and older	4%	11%	85%	82
Children	0	5%	11%	84%	664
	1	2%	10%	89%	82
	2	5%	11%	84%	100
	3 or more	11%	26%	63%	29
Gender	Fernale	5%	12%	82%	465
	Male	4%	9%	87%	376
Source	Mailed to Households	6%	12%	83%	558
	Town Email List	4%	31%	85%	337

100

Q4_18. To what extent do you believe the issues listed below are a problem in Durham? Unsupervised children

		Significant	Somewhat	Insignificant	н
Overall		3%	2%	88%	880
Durham	Downtown area	2%	6%	92%	154
Location	North of Main Street to border	2%	12%	86%	258
	East of Rt. 108. South of the Oyster River	2%	9%	90%	185
	West of Rt. 108, South of Main St.	5%	7%	88%	232
	Other (Please specify)			100%	22
Dwn/Rent	Ownhome	2%	2%	89%	743
Home	Renthome	9%	5%	86%	.64
	Other	5%	10%	84%	58
UNH Student	Yes	15%	10%	75%	20
	No	3%	2%	89%	642
Age	Under 30	14%	5%	82%	22
	30.39		495	96%	69
	40-49	294	9%	87%	95
	50-59	2%	13%	85%	107
	60-69	4%	8%	88%	165
	70-75	2%	7%	91%	179
	IID and older	4%	12%	84%	76
Children	0	3%	7%	90%	649
	1		10%	90%	82
	2	3%	12%	85%	100
	3 or more	5%	11%	84%	29
Gender	Female	3%	9%	88%	454
	Male	2%	7%	90%	372
Source	Mailed to Households	2%	0%	89%	545
	Town Emeil List	2%	11%	87%	335

Q4,19: To what extent do you believe the issues listed below are a problem in Durham? Vandalism/Graffiti

		Significant	Somewhat	Insignificant	ы
Overall		4%	18%	77%	678
Durham	Downtown area	5%	19%	26%	155
Location	North of Main Street to border	4%	20%	76%	254
	East of Rt. 108. South of the Oyster River	4%	14%	82%	183
	West of Rt. 108, South of Main St.	4%	17%	78%	235
	Other (Please specify)		30%	70%	20
Deen/Rent	Ownhome	4%	18%	75%	743
Home	Renthome	10%	6%	84%	63
	Other	7%	27%	66%	56
UNH Student	Yes	20%	576	75%	20
	No	4%	18%	78%	840
Age	Under 30	14%	5%	82%	22
	30.39		12%	88%	69
	40-49	- 6%	14%	80%	95
	50-59	4%	24%	72%	107
	60-69	4%	19%	77%	166
	70.75	35	21%	76%	176
	IID and older	1%	20%	79%	80
Children	0	4%	18%	78%	647
	1	2%	17%	80%	82
	2	5%	17%	75%	100
	3 or more	16%	5%	79%	29
Gender	Ferraie	4%	17%	79%	451
	Male	4%	20%	77%	373
Source	Mailed to Households	5%	10%	78%	546
	Town Emeil List	3%	21%	76%	332

04. 20. To what extent do you believe the issues listed below are a problem in Durham? Youths/UNH students "hanging around," blocking streets, sidewalks, businesses

		Significant	Somewhat	Insignificant	N
Overall		0%	22%	74%	880
Durham	Downtown area	6%	16%	78%	154
Location	North of Main Street to border	7%	20%	73%	257
	East of Rt. 108, South of the Oyster River	2%	21%	78%	179
	West of Ht. 108, South of Main St.	7%	24%	69%	237
	Other (Pieese specify)	5%	33%	62%	21
Own/Rent	Ownhome	5%	23%	74%	738
Home	Rent home	17%	18%	65%	66
	Other	5%	22%	73%	60
UNH Student	Yes	35%	5%	60%	20
	No	5%	21%	74%	842
Age	Under 30	27%	5%	68%	22
	30-39	4%	10%	85%	68
	40-49	11%	20%	69%	95
	50-59	3%	24%	24%	106
	60-69	3%	18%	79%	163
	70-79	5%	25%	70%	178
	H0 and older	4%	27%	6995	19
Children	0	5%	22%	73%	652
	1	4%	15%	81%	81
	2	30%	17%	73%	99
	3 or more	.11%	16%	74%	29
Gender	Female	7%	22%	72%	453
	Maie	4%	18%	77%	372
Source	Mailed to Households	6%	20%	74%	552
	Town Email List	5%	22%	72%	328

		Significant	Somewhat	Insignificant	N
Overall		12%	29%	58%	886
Durham	Downtown area	34%	21%	65%	155
Location	North of Main Street to border	12%	34%	54%	259
	East of Rt. 108. South of the Oyster River	8%	27%	65%	182
	West of Rt. 108, South of Main St.	14%	31%	56%	235
	Other (Please specify)	24%	36%	50%	22
Deen/Rent	Ownhome	11%	29%	60%	742
Home	Renthome	26%	24%	50%	66
	Other	8%	40%	52%	62
UNH Student	Yes	20%	15%	05%	20
	No	12%	30%	58%	849
Age	Under 30	9%	18%	73%	22
	30.39	9%	34%	77%	69
	40-49	2.4%	20%	6676	- 95
	50-53	11%	27%	62%	107
	60-69	10%	25%	64%	163
	70-75	13%	43%	44%	182
	BD and older	15%	35%	49%	79
Children	0	13%	32%	55%	651
	1	9%	16%	75%	83
	2	20%	20%	70%	100
	3 or more	16%	16%	68%	29
Gender	Fernale	12%	32%	56%	457
	Male	11%	20%	63%	375
Source	Mailed to Households	13%	28%	59%	552
	Town Email List	11%	31%	57%	334

Q4, 21: To what extent do you believe the issues listed below are a problem in Durham? Skateboarding on streets, sidewalks, parking lots

		Significant	Somewhat	Insignificant	N
Overall		20%	47%	33%	894
Durham	Downtown area	1646	39%	45%	154
Location	North of Main Street to border	25%	46%	29%	261
	East of Rt. 108, South of the Oyster River	18%	49%	33%	186
	West of Rt. 108, South of Main St.	21%	50%	28%	240
	Other (Please specify)	9%	64%	27%	22
Dwn/Rent	Ownhome	20%	48%	32%	751
Home	Renthome	20%	28%	52%	65
	Other	26%	50%	24%	62
UNH Student	Yes	15%	20%	0576	20
	No	20%	48%	32%	856
Age	Under 30	14%	18%	68%	22
	30.39	4%	32%	63%	68
	40-49	16%	36%	48%	94
	50.53	19%	50%	31%	107
	60-69	20%	51%	28%	167
	70.75	25%	56%	19%	188
	IID and older	29%	58%	14%	79
Children	0	22%	50%	29%	663
	1	16%	35%	49%	82
	2	14%	41%	45%	50
	3 or more	16%	32%	53%	2.9
Gender	Fernale	19%	50%	31%	464
	Male	21%	43%	36%	374
Source	Mailed to Households	22%	43%	35%	555
	Town Emeil List	17%	54%	28%	339

Q4_22: To what extent do you believe the issues listed below are a problem in Durham? Internet/Computer "scams"/orimes

Q4,23: To what extent do you believe the issues listed below are a problem in Durham? Telephone "scams"/crimes

		Significant	Somewhat	Insignificant	н
Overall		21%	45%	34%	899
Durham	Downtown area	16%	30%	47%	154
Location	North of Main Street to border	26%	43%	32%	262
	East of Rt. 108. South of the Oyster River	19%	47%	34%	189
	West of Rt. 108, South of Main St.	21%	48%	31%	241
	Other (Please specify)	24%	59%	27%	22
Deen/Rent	Ownhome	20%	46%	34%	755
Home	Renthome	26%	27%	47%	66
	Other	29%	44%	27%	62
UNH Student	Tes	15%	15%	70%	20
	140	21%	45m	33%	861
Age	Under 30	14%	18%	68%	22
	30-39	4%	28%	68%	69
	40-49	1.6%	33%	52%	
	50-59	16%	52%	32%	107
	60-69	19%	43%	33%	164
	70-75	20%	55%	17%	188
	IID and older	28%	58%	15%	80
Children	0	23%	48%	29%	665
	1	35%	29%	56%	82
	2	12%	43%	45%	100
	3 or more	16%	26%	58%	.19
Gender	Female	21%	46%	34%	468
	Male	21%	44%	36%	374
Source	Mailed to Households	24%	42%	35%	561
	Town Emeil List	17%	50%	33%	338

04.24. To what extent do you believe the issues listed below are a problem in Durham? Scooterists and/or bicyclists not following traffic laws or driving in an unsafe manner

		Significant	Somewhat	Insignificant	N
Overall		22%	41%	30%	892
Durham	Downtown area	24%	38%	38%	154
Location .	North of Main Street to border	21%	44%	35%	262
	East of Rt. 108, South of the Oyster River	19%	36%	44%	187
	West of Rt. 100, South of Main St.	23%	40%	37%	237
	Other (Please specify)	19%	52%	29%	21
Own/Rent	Ownhome	21%	41%	38%	751
Home	Rent home	32%	29%	40%	65
	Other	18%	51%	31%	61
UNH Student	Yes	25%	35%	40%	20
	No	.22%	41%	30%	055
Age	Under 30	27%	27%	45%	22
	30-39	20%	29%	51%	69
	40-49	19%	38%	43%	93
	50.59	26%	35%	29%	108
	60-63	18%	45%	38%	165
	70-79	21%	51%	28%	185
	BD and older	24%	46%	30%	83
Children	0	22%	44%	34%	661
	1	17%	38%	45%	82
	2	26%	22%	52%	90
	3 or more	11%	42%	47%	19
Gender	Ferrale	22%	49%	35%	465
	Main	20%	38%	41%	374
Source	Mailed to Households	23%	40%	37%	556
	Town Email List	20%	43%	38%	336
Source					

Q5.1: Have you had any contact with the Durham Police Department in the past three years?

		Yes	No	74
Overall		54%	46%	692
Durham	Downtown area	59%	41%	151
Location	North of Main Street to border	56%	44%	258
	East of Rt. 108. South of the Oyster River	51%	49%	187
	West of Rt. 108, South of Main St.	51%	49%	235
	Other (Piezoe specify)	45%	55%	22
Dwn/Rent	Owinhoma	55%	45%	740
Home	Renthome	48%	52%	66
	Other	43%	5796	68
UNH Student	Tes	50%	42%	39
	No	54%	46%	854
Age	Under 30	68%	32%	22
	30.39	64%	36%	66
	40-49	66%	34%	94
	50-53	64%	36%	105
	60-69	52%	49%	165
	70-79	46%	5-9%	191
	IID and older	36%	64%	81
Children	0	529	48%	662
	1	58%	42%	79
	2	64%	30%	96
	3 or more	63%	37%	29
Gender	Ferrare	48%	52%	466
	Male	60%	40%	370
Source	Mailed to Households	55%	45%	550
	Town Email List	53%	47%	342

Q5.2: Were you treated professionally, with dignity and respect?

		Yes	No	N
Overall		96%	4%	474
Durham	Downtown area	95%	5%	88
Location	North of Main Street to border	94%	6%	140
	East of Rt. 108. South of the Oyster River	98%	2%	96
	West of Rt. 108, South of Main St.	9678	4%	118
	Other (Pieze specify)	90%	10%	10
Deen/Rent	Ownhome	97%	4%	400
Horné	Renthome	94%	6%	31
	Other	90%	10%	29
UNH Student	t Yes	91%	9%	11
	No	96%	4%	452
Age	Under 30	93%	7%	35
1711	30.39	98%	2%	42
	40-49	97%	3%	60
	50-59	94%	6%	66
	60-69	96%	495	85
	70-79	90%	2%	87
	IID and older	93%	7%	29
Children	0	96%	4%	338
	1	95%	5%	-44
	1	97%	3%	61
	3 or more	92%	8%	12
Gender	Ferrille	95%	5%	221
	Male	97%	2%	218
Source	Mailed to Households	95%	5N	296
	Town Emeil List	96%	2%	178

		They responded faster than I expected.	The time it took was about right.	They responded too slowly.	They never come.	N
Overall		49%	48%	2%	2%	376
Durham	Downtown area	34%	65%	195		68
Location	North of Main Street to border	47%	50%	- 2%	2%	110
	East of Rt. 108. South of the Oyster River	56%	40%	5%		81
	West of Rt. 108, South of Main St.	50%	47%	395	2%	94
	Other (Please specify)	43%	57%			7
Own/Rent	Ownhome	42%	50%	2%	2%	324
Home	Renthome	46%	38%	13%	4%	24
	Other	50%	50%			38
UNH Student	Tes	30%	6.0%		10%	10
	file	49%	48%	29	2%	357
Age	Under 30	29%	64%		7%	34
	30.39	29%	53%	5%	2%	38
	40-49	62%	38%			53
	50-59	46%	50%	4%		56
	60-69	30%	60%		2%	65
	70.75	52%	47%	-2%		62
	IID and older	65%	35%			17
Children	0	49%	47%	3%	-2%	260
	1	40%	58%		2%	43
	2	40%	52%			50
	3 or more	67%	33%			- 5
Gender	Ferrals	47%	50%		3%	171
	Male	50%	47%	2%	2%	176
Source	Mailed to Households	52%	45%	2%	2%	224
	Town Emeil List	43%	5.9%	3%	2%	152

Q5.3: If you called the Durham Police for any reason in the past three years, how quickly did they respond?

Q6.1: is the Durham Police Department responsive to your needs?

		Yes	No	N
Overall		97%	3%	846
Durham	Downtown area	97%	2%	147
Location	North of Main Street to border	98%	2%	247
	East of Rt. 108. South of the Oyster River	98%	2%	184
	West of Rt. 108, South of Main St.	96%	4%	219
	Other (Pieze specify)	90%	10%	20
Dwn/Rent	Ownhome	97%	3%	715
Home	Renthome	93%	7%	54
	Other	96%	2%	62
UNH Student	t Yes	89%	11%	19
	fao	98%	2%	810
Age	Under 30	90%	10%	21
	30-39	1941%	676	65
	40-49	0.7%	3%	91
	50-59	95%	5%	101
	60-69	30%	2%	161
	70-79	99%	2%	173
	IID and older	97%	3%	76
Children	0	97%	3%	627
	1	95%	5%	76
	2	99%	2%	97
	3 or more	94%	6%	36
Gender	Ferright	99%	2%	435
	Male	96%	4%	360
Source	Mailed to Households	36%	2%	528
	Town Email List	97%	3%	318

Q6.2: Would you hesitate to call the Durham Police Department for assistance?

		Yes	No	N
Overall		4%	90%	920
Durham	Downtown area	4%	96%	152
Location	North of Main Street to border	3%	97%	268
	East of Rt. 108. South of the Oyster River	5%	95%	189
	West of Rt. 108, South of Main St.	4%	96%	243
	Other (Please specify)		100%	22
Dwn/Rent	Ownhome	3%	97%	757
Home	Renthome	10%	90%	67
	Other	3%	97%	69
UNH Student	Tes	15%	65%	20
	No	4%	96%	873
Age	Under 30	9%	91%	22
	30.39	13%	87%	69
	40-49	7%	93%	95
	50-59	4%	96%	109
	60-69	2%	98%	166
	70-75	2%	50%	187
	IID and older	2%	98%	86
Children	0	3%	97%	677
	1	8%	93%	180
	2	2%	90%	100
	3 or more	11%	89%	29
Gender	Ferrure	2%	99%	479
	Male	5%	95%	375
Source	Mailed to Households	4%	96%	568
	Town Emeil List	3%	97%	342

Q6.2.1: Why would you hesitate to call the Durham Police Department? (coded)

		Don't want to be a burden	Hesitant to call police, in general	Ignore crimes	Negative comment about Durham police	Negative comment about police, in general
Overall		12%	9%	9%	12%	15%
Durham	Downtown area	17%	17%	17%	17%	27%
Location	North of Main Street to border		25%	13%	13%	13%
	East of Rt. 108. South of the Oyster River	11%		11%		11%
	West of Rt. 108, South of Main St. Other (Pieace specify)	22%			11%	22%
Own/Rent	Ownhome	0%	4%	0%	12%	20%
Home	Rent home	29%	29%	14%		
	Other				50%	
UNH Student	Tes		33%		23%	
	filo.	1.9%	6%	10%	10%	16%
Age	Under 30		50%			
	30.39	22%	22%	11%		22%
	40-49				29%	14%
	50.53	25%			25%	
	60-69			33%		67%
	70-75	25%			25%	
	IID and older					
Children	0	9%	9%	13%	13%	17%
	1	17%	17%			17%
	2	50%				
	3 or more				50%	
Gender	Fernale	27%	27%			9%
	Male	676		32%	10%	12%
Source	Mailed to Households	17%	13%	4%	2%	.0%
	Town Emeil List			20%	20%	30%

Q6.2.1: Why would you hesitate to call the Durham Police Department? (coded)

		Not helpful	Net responsive to concerns	Trust issues	Other	No comment/ Unsure	N
Overall		6%	15%	12%	3%	9%	34
Durham	Downtown area					1,7%	6
Location	North of Main Street to border		25%	13%			8
	East of Rt. 108, South of the Oyster River		22%	33%		11%	9
	West of Rt. 108, South of Main St.	22%	11%			11%	.9
	Other (Piezoe specify)						
Own/Rent	Ownhome	4%	20%	16%		0%	25
Home	Renthome	14%				14%	7
	Other				.50%		2
UNH Student	Yes	32%					- 1
	No	3%	16%	13%	2%	10%	31
Age	Under 30	50%					2
	30.39		1196			11%	.9
	40-49	24%	.14%	2294			7
	50.53		50%				- 4
	60-69						- 3
	70.75			25%		25%	- 4
	IID and older			50%		50%	2.
Children	0	496	13%	9%		13%	23
	1		27%	33%			.6
	2	50%					.2
	3 or more		50%				2
Gender	Ferrale		9%	18%		9%	-11
	Male	676	1.0%	1.2%	616	12%	17
Source	Mailed to Households	2%	1.9%	17%	4%	6%	24
	Town Emeil List		20%			10%	20

		Excellent	Good	Fair	Poor	Very Poor	N
Overall		66%	29%	4%	1%	0%	693
Durham	Downtown area	60%	34%	3%	1%	1%	154
Location	North of Main Street to border	70%	23%	5%	1%	0%	261
	East of Rt. 108. South of the Oyster River	67%	29%	4%	1%		189
	West of Rt. 108, South of Main St.	65%	30%	4%		299	234
	Other (Please specify)	73%	2.8%	5%	5%		22
Dwn/Rent	Ownhome	67%	20%	5%	3%	0%	745
Home	Renthome	54%	35%	3%	3%	5%	63
	Other	65%	35%				95
UNH Student	Yes	30%	40%	15%	516	10%	20
	No	67%	28%	4%	1%	0%	856
Age	Under 30	32%	45%	9%	5%	5%	22
	30.39	43%	40%	13%	3%		67
	40-49	61%	34%	2%	2%		.93
	50-53	62%	33%	6%			107
	60-69	67%	28%	4%	196	1%	166
	70-75	79%	19%	1%		2%	185
	IID and older	74%	24%	2%			84
Children	0	68%	27%	3%	396	199	660
	1	56%	34%	9%	1%		82
	2	67%	29%	4%			97
	3 or more	47%	47%		5%		.19
Gender	Fernale	68%	29%	.2%	0%	0%	468
	Male	66%	26%	5%	1%	196	370
Source	Mailed to Households	66%	30%	4%	1%	2%	555
	Town Email List	66%	28%	5%	1%	0%	338

Q6.3: Overall, how well do you feel the Durham Police Department does in providing services to the community?

Q6.4: Overall, how do you feel the Durham Police Department does with community outreach?

		Excellent	Good	Far	Poor	Very Poor	N
Overall		47%	42%	9%	2%	2%	673
Durham	Downtown area	17%	49%	13%	2%		150
Location	North of Main Street to border	47%	42%	9%	- 2%	0%	257
	East of Rt. 108. South of the Oyster River	53%	33%	11%	3%	1%	187
	West of Rt. 108, South of Main St.	46%	45%	7%	1%	299	230
	Other (Please specify)	55%	32%	9%		5%	22
Dwn/Rent	Ownhome	47%	42%	10%	. 1%	0%	737
Home	Renthome	42%	39%	13%	5%	3%	62
	Other	44%	51%	5%			59
UNH Student	Tes .	20%	30%	25%	20%	5%	20
	file .	47%	.42%	9%	1%	0%	837
Age	Under 30	18%	41%	23%	14%	5%	22
	30-39	32%	40%	28%	45		66
	40-49	42%	49%	5%	3%		.92
	50-59	40%	47%	13%	2%		106
	60-69	42%	44%	12%	196	2%	163
	70-75	56%	39%	4%	3%	2%	180
	IID and older	65%	33%	3%			80
Children	0	47%	41%	9%	2%	1%	644
	1	40%	42%	16%	2%		83
	2	40%	45%	6%			36
	3 or more	26%	63%	5%	5%		29
Gender	Female	49%	43%	8%	1%		457
	Male	45%	42%	9%	2%	196	364
Source	Mailed to Households	48%	-40%	10%	- 2%	2%	536
	Town Emeil List	45%	45%	8%	196	0%	337

		Strongly Disagree	Disagree	Neutral	Agree	Strongly Agree	N
Overall		10%	14%	26%	35%	15%	698
Durham	Downtown area	10%	9%	26%	37%	13%	152
Location	North of Main Street to border	10%	13%	21%	32%	17%	269
	East of Rt. SDB. South of the Oyster River	9%	20%	29%	31%	12%	185
	West of Rt. 108, South of Main St.	10%	14%	30%	31%	15%	240
	Other (Please specify)	18%	9%	27%	30%	9%	22
Dwn/Rent	Ownhome	11%	14%	26%	34%	15%	752
Home	Renthome	9%	2196	28%	34%	18%	65
	Other	4%	10%	27%	43%	15%	67
UNH Student	Tes	10%	20%	45%	15%	10%	20
	No	10%	14%	26%	35%	15%	863
Age	Under 30	9%	18%	36%	27%	9%	22
	30.39	28%	13%	21%	32%	26%	68
	40-49	9%	14%	2014	29%	20%	94
	50-59	13%	54%	22%	38%	14%	110
	60-69	8%	20%	29%	30%	13%	168
	70.75	9%	13%	21%	42%	15%	190
	IID and older	9%	11%	36%	36%	8%	80
Children	0	10%	15%	27%	34%	14%	669
	1	7%	12%	27%	-64%)	10%	82
	2	0%	20%	22%	23%	25%	96
	3 or more		5196	26%	32%	32%	2.9
Gender	Ferrais	- 8%	13%	29%	38%	13%	473
	Male	12%	5.496	24%	3199	15%	375
Source	Mailed to Households	11%	1.9%	24%	34%	19%	559
	Town Emell List	9%	1598	30%	35%	10%	339

07.1.1: How much do you agree with each statement below? Speed tables should be used as a traffic calming method

		Strongly Disagree	Disagree	Neutral	Agree	Strongly Agree	N
Overall		6%	8%	25%	44%	17%	889
Durham	Downtown area	576	7%	25%	45%	18%	152
Location	North of Main Street to border	5%	9%	22%	43%	20%	267
	East of Rt. 108. South of the Oyster River	7%	6%	31%	43%	13%	185
	West of Rt. 108, South of Main St.	6%	9%	23%	46%	16%	234
	Other (Please specify)		9%	27%	50%	14%	22
Deen/Rent	Ownhome	6%	0%	26%	43%	17%	744
Home	Renthome	5%	6%	20%	48%	20%	64
	Other	3%	10%	24%	49%	13%	67
UNH Student	Tes	576	20%	30%	35%	10%	20
	No	6%	8%	25%	45%	17%	854
Age	Under 30	9%	23%	23%	36%	9%	22
	30.39	6%	10%	21%	43%	21%	68
	40-49	3%	576	33%	43%	25%	.93
	50-59	8%	9%	Z2%	46%	15%	109
	60-69	7%	10%	31%	39%	14%	166
	70.75	3%	D%	1995	49%	22%	189
	IID and older	4%	5%	24%	52%	15%	79
Children	0	5%	9%	24%	44%	18%	662
	1	9%	2%	35%	43%	11%	83
	2	4%	20%	25%	43%	10%	36
	3 or more		5%	16%	53%	25%	2.9
Gender	Ferrale	.4%	676	24%	48%	17%	467
	Male	114	10%	26%	29%	17%	372
Source	Mailed to Households	7%	0%	23%	42%	21%	555
	Town Email List	3%	8%	28%	50%	12%	334

07.1.2: How much do you agree with each statement below? Stop signs should be used as a traffic calming method

		Strongly Disagree	Disagree	Neutral	Agree	Strongly Agree	N
Overall		12%	17%	30%	25%	17%	902
Durham	Downtown area	12%	11%	35%	22%	22%	153
Location	North of Main Street to border	9%	14%	30%	30%	17%	220
	East of Rt. 108. South of the Oyster River	12%	29%	23%	27%	18%	188
	West of Ht. 108, South of Main St.	14%	21%	31%	22%	\$3%	239
	Other (Please specify)	9%	9%	55%	14%	1.4%	22
Own/Rent	Ownhome	20%	17%	30%	26%	17%	754
Home	Rent tome	25%	34%	32%	15%	14%	65
	Other	16%	1.7%	28%	23%	1.6%	-69
UNH Student	Tes	20%	2.5%	15%	30%	20%	20
	No	12%	16%	32%	25%	16%	867
Age	Under 30	22%	13%	22%	35%	9%	23
	30.39	13%	19%	29%	25%	13%	68
	40-49	10%	14%	35%	24%	17%	94
	50-59	11%	13%	32%	24%	20%	109
	60-69	10%	1.3%	29%	32%	1.8%	165
	70-75	13%	18%	32%	23%	14%	193
	IID and older	12%	54%	32%	25%	17%	83
Children	0	13%	26%	29%	26%	2696	674
	1	12%	18%	32%	20%	10%	82
	2	6%	3.4%	37%	24%	19%	95
	3 or more		16%	47%	11%	26%	29
Gender	Ferrais	12%	21%	32%	21%	13%	476
	Male	10%	1106	28%	29%	22%	374
Source	Mailed to Households	12%	16%	29%	20%	2.8%	564
	Town Email List	3,2%	1796	33%	23%	15%	338

Q7.1, 3: How much do you agree with each statement below? Where possible, round-abouts should be used instead of signaled intersections

		Strongly Disagree	Disagree	Neutral	Agree	Strongly Agree	N
Overall		2%	1%	15%	35%	48%	885
Durham	Downtown area	2%	1%	23%	34%	40%	154
Location	North of Main Street to border	2%	1%	12%	35%	50%	262
	East of Rt. 108. South of the Oyster River	1%	196	14%	31%	54%	185
	West of Rt. 108, South of Main St.	1%	1%	1,4%	38%	45%	235
	Other (Please specify)	5%		11%	50%	26%	29
Dwn/Rent	Ownhome	1%	1%	15%	34%	49%	750
Home	Renthome	5%		20%	36%	39%	61
	Other	2%		13%	44%	41%	61
UNH Student	Tes	20%		30%	30%	20%	20
	fao	1%	1%	15%	35%	49%	850
Age	Under 30	14%		36%	32%	18%	22
	30.39	3%		23%	50%	24%	66
	40-49	216	2%	10%	34%	53%	94
	50-59		2%	20%	36%	42%	109
	60-69	2%	3%	19%	33%	46%	164
	70.75	1%		0%	30%	60%	184
	IID and older			13%	33%	54%	78
Children	0	2%	0%	15%	35%	49%	655
	1	2%	4%	1296	39%	43%	82
	2			18%	32%	53%	97
	3 or more		1195	33%	32%	47%	19
Gender	Ferrale	-1%	096	2496	39%	45%	458
	Male	2%	0%	1.4%	32%	52%	373
Source	Mailed to Households	2%	1%	15%	34%	49%	553
	Town Emeil List	1%	1%	14%	37%	47%	392

07.1_4 How much do you agree with each statement below? The Durham Police are honest and ethical when dealing with you

		Strongly Disagree	Disagree	Neutral	Agree	Strongly Agree	N
Overall		1%	1%	16%	34%	47%	881
Durham	Downtown area	2%	1%	21%	36%	40%	154
Location	North of Main Street to border	2%	1%	12%	34%	51%	258
	East of Rt. 108. South of the Oyster River	1%	2%	16%	31%	51%	184
	West of Rt. 108, South of Main St.	1%	255	17%	34%	45%	237
	Other (Please specify)		576	15%	55%	25%	20
Dwn/Rent	Ownhome	1%	1%	16%	23%	45%	747
Home	Renthome	5%	2%	20%	36%	37%	59
	Other	2%		11%	44%	44%	62
UNH Student	Tes	15%		40%	25%	20%	20
	No	1%	1%	15%	35%	48%	846
Age	Under 30	9%		45%	23%	23%	22
	30.39	214	2%	24%	41%	30%	66
	40-49	3%	2%	15%	34%	45%	94
	50-59		2%	20%	36%	42%	109
	60-69	1%	2%	18%	33%	45%	166
	70-75	2%	1%	9%	32%	57%	183
	IID and older			12%	30%	58%	76
Children	0	1%	196	16%	34%	47%	651
	1	2%	2%	1.5%	29%	4196	82
	2		1%	20%	29%	53%	97
	3 or more	-5%	5%	21%	21%	47%	19
Gender	Ferrais	1%	1%	16%	38%	44%	454
	Male	2%	2%	14%	30%	53%	373
Source	Mailed to Households	2%	1%	16%	33%	45%	547
	Town Email List	1%	1%	17%	36%	45%	334

07.1, 5: How much do you agree with each statement below? The Durham Police show concern for your rights as a member of the community

07.1. 6: How much do you agree with each statement below? The Durham Police show a real interest in being fair when making decisions that affect you

		Strongly Disagree	Disagree	Neutral	Agree	Strongly Agree	N
Overall		1%	2%	23%	32%	42%	806
Durham	Operatiown area	1%	3%	28%	33%	34%	151
Location .	North of Main Street to border	1%	0%	19%	34%	46%	251
	East of Rt. 108. South of the Oyster River	196	195	22%	31%	45%	184
	West of Ht. 108, South of Main St.	1%	3%	23%	31%	42%	232
	Other (Please specify)		596	32%	4795	15%	19
Own/Rent	Ownhome	1%	2%	23%	33%	42%	735
Home	Rent home	3%	276	24%	31%	39%	59
	Other		2%	22%	36%	41%	59
UNH Student	Yes	10%	596	40%	25%	20%	20
	No	1%	2%	22%	33%	43%	831
Age	Under 30	5%	5%	50%	23%	1.9%	22
	30-39	3%	255	32%	38%	26%	66
	40-49	3%	296	19%	37%	39%	93
	50.59		2%	20%	36%	35%	108
	60-69		4%	25%	29%	43%	161
	70-79	2%	1%	16%	30%	51%	181
	BD and older			20%	30%	50%	74
Children	0	.1%	2%	22%	33%	43%	641
	1	4%	3%	23%	35%	36%	80
	2		296	26%	27%	45%	96
	3 or more	5%	5%	21%	3296	37%	29
Gender	Female	0%	195	25%	35%	39%	444
	Main	1%	3%	19%	31%	46%	370
Source	Mailed to Households	1%	2%	23%	32%	43%	543
	Town Email List	1%	2%	25%	33%	40%	323

		Strongly Disagree	Disagree	Neutral	Agree	Strongly Agree	N
Overall		3%	6%	46%	29%	14%	858
Durham	Downtown area	6%	3,2%	40%	2096	9%	151
Location	North of Main Street to border	1%	5%	44%	31%	16%	249
	East of Rt. 108. South of the Oyster River	3%	5%	51%	27%	14%	183
	West of Rt. 108, South of Main St.	2%	7%	46%	30%	14%	229
	Other (Please specify)		6%	44%	-6430	676	3.8
Dwn/Rent	Ownhome	3%	0%	46%	30%	1.4%	728
Home	Renthome	3%	9%	48%	22%	±7%	58
	Other		2%	54%	34%	10%	59
UNH Student	Tes	576	576	70%	10%	10%	20
	No	3%	0%	46%	30%	14%	823
Age	Under 30	9%	5%	68%	14%	5%	22
	30.39	0%	19%	55%	14%	6%	66
	40-49	3%	10%	42%	23%	25%	94
	50-59	3%	10%	45%	32%	10%	107
	60-69	3%	10%	43%	33%	1196	159
	70.75	.1%	2%	45%	34%	18%	180
	IID and older		1%	35%	39%	24%	74
Children	0	2%	6%	45%	32%	15%	630
	1	4%	15%	51%	2139	10%	82
	2	5%	11%	47%	25%	11%	36
	3 or more		5%	68%	21%	5%	2.9
Gender	Ferrais	3%	7%	50%	28%	13%	641
	Male	2%	0%	42%	33%	15%	365
Source	Mailed to Households	3%	7%6	48%	29%	13%	531
	Town Email List	2%	9%	44%	30%	15%	327

Q7.1.,7: How much do you agree with each statement below? The Town of Durham is working diligently to address the safety needs of bicyclists

07.2: There are several new student apartment complexes in the community. In your opinion, did they improve the look and feel of downtown Durham, worsen the look and feel of downtown Durham, or did it make little difference?

		Improve	Worsen	Make little difference	N
Overall		29%	29%	43%	878
Durham	Opentown area	35%	26%	39%	153
Location	North of Main Street to border	29%	26%	45%	256
	East of Rt. 108, South of the Oyster River	29%	30%	42%	185
	West of Ht. 100, South of Main St.	24%	31%	45%	234
	Other (Please specify)	27%	36%	36%	22
Dwn/Rent	Ownhome	29%	29%	42%	740
Home	Rent home	29%	20%	45%	65
	Other	22%	24%	54%	- 99
UNH Student	t Yes	35% 15% 90%	50%	20	
	No	29%	29%	42%	643
Age	Under 30	27%	9%	64%	22
	30-39	24%	24%	S2%	67
	40-49	33%	18%	40%	93
	50.59	36%	22%	4291	108
	60-69	35%	31%	34%	161
lge	70-79	27%	31%	42%	180
	B0 and older	21%	.36%	43%	100
Children	0	20%	33%	41%	650
	1	27%	21%	52%	82
	2	36%	15%	49%	96
	3 or more	2:1%	21%	58%	29
Gender	Fertale	25%	30%	46%	458
	Main	33%	26%	41%	367
Source	Mailed to Households	30%	27%	43%	549
	Town Email List	26/%	31%	43%	329

Q7.3: The Durham Police Department will receive \$3.399,265 from the Town of Durham's general fund, about 19% of the total budget. Do you feel this is too much, too little, or about the right amount?

		Too much	About the right amount	Toolittle	Don't know/Not sure	N
Overall		2%	30%	6%	56%	912
Durham	Downtown area	12%	23%	5%	61%	155
Location .	North of Main Street to border	6%	3296	6%	55%	269
	East of Rt. 108, South of the Oyster River	3.0%	31%	670	50% 50%	186
	West of Ht. 100, South of Main St.	6%	3196	6%	56%	248
	Other (Pieece specify)	14%	3696	996	50% 50% 53% 53% 50% 41% 57% 30% 65% 20% 57% 19% 52% 55% 56% 56% 56% 56% 56% 56% 56% 56% 56	22
Own/Rent	Ownhome	2%	30%	6%	57%	764
Home	Renthane	25%	36%	9%	30%	66
	Other	1%	26%	7%	50% 50% 55% 55% 55% 55% 55% 57% 20% 57% 57% 57% 55% 55% 55% 55% 55% 55% 55	68
UNH Student	Yes	32%	42%		20%	19
	No	. 7%	30%	016	57%	678
	Under 30	24%	5.7%		19%	21
	30-39	26%	22%	7%	44%	68
	40-49	1.4%	23%	7%	55%	.94
	50-59	6%	37%	5%	51%	110
	60-69	7%	32%	5%	56%	169
	70.79	5%	33%	6%	56%	192
	80 and older	286	24%	876	66%	106
Children	0	6%	31%	676	57%	680
	1	18%	28%	296	51%	82
	2	3.0%	31%	9%	50%	90
	3 or more	21%	21%		58%	29
Gender	Fertale	6%	25%	5%	SUPE 50% 51% 55% 53% 50% 41% 57% 57% 55% 55% 55% 55% 55% 55% 55% 55	479
	Maie	9%	39%	7%		378
Source	Mailatto Households	6%	29%	616	58%	572
	TownEmailUst	11%	32%	616	51%	340

Q7.4: Where do you most often get information about the Town of Durham?

		Friday Updates	Social modia (Facebook, Instagram, Twitter)	Local paper (Foster's Daily Democrat)	Other	N
Overall		27%	9%	5%	2%	B40
Durham	Downtown area	73%	1.2%	3%	32%	139
Location	North of Main Street to border	80%	579	676	9%	250
	East of Rt. 108. South of the Oyster River	80%	10%	.3%	7%	176
	West of Ht. 108, South of Main St.	79%	10%	4%	.7%	225
	Other (Please specify)	22%	1.076		5%	22
Deen/Rent	Ownhome	82%	0%	4%	6%	705
Home	Renthome	52%	26%	3%	19%	61
	Other	52%	6%	18%	24%	62
UNH Student	Tes	20%	50%		30%	20
	140	75m	8%	5%	2%	807
Age	Under 30	13%	61%		26%	23
	30.39	70%	1.9%	5%	6%	64
	40-49	79%	1,796	1%	295	90
	50-59	76%	8%	4%	1296	100
	60-69	84%	576	3%	8%	164
	70.75	83%	3%	6%	8%	180
	IID and older	72%	3%	1295	13%	75
Children	0	78%	7%	6%	10%	627
	1	29%	1,296	4%	5%	75
	2	76%	20%	2%	2%	91
	3 or more	72%	22%		6%	18
Gender	Female	79%	10%	- 415	2%	440
	Male	76%	0%	5%	11%	355
Source	Mailed to Households	66%	1.9%	8%	13%	503
	Town Emeil List	94%	4%	1%	296	337

		Too much	About the right amount	Toolittie	Don't know/Not sure	N
Overall		0%	34%	11%	55%	908
Durham	Downtown area		32%	1499	55%	154
Location	North of Main Street to border	0%	32%	9%	58%	268
	East of Rt. 108, South of the Oyster River		40%	31%	55% 55%	190
	West of Ht. 108, South of Main St.	296	3296	11%		242
	Other (Please specify)		50%	50%		22
	Ownhome	0%	34%	11%	54%	760
Home	Renthome		38%	11%	52%	66
	Other		25%	6%	8479 55% 55% 55% 55% 57% 52% 52% 70% 45% 52% 43% 43% 43% 43% 43% 55% 55% 55% 52% 52% 52% 52% 52%	-69
UNH Student	Yes	5%	30%	20%	45m	20
	No	0%	34%	12%		874
Age	Under 30		35%	22%	43%	23
	30.39		38%	21%	41%	68
	40-49		46%	18%	35%	94
	50.53	1%	45%	11%	44%	110
	60-69		29%	12%	59%	170
	70-75	2%	37%	676	57%	189
	IID and older		10%	4%	79%	-85
Children	0	0%	31%	8%	51%	678
	1	2%	45%	23%	29%	82
	2		46%	18%	35%	97
	3 or more		37%	21%	42%	19
Gender	Ferrais	.0%	32%	10%	sure 55% 55% 55% 53% 43% 52% 52% 70% 45% 52% 52% 52% 52% 52% 52% 52% 52% 52% 5	478
	Male	196	37%	12%		377
Source	Mailed to Households	0%	29%	. 9%	62%	569
	Town Emeil List	2%	42%	14%	43%	339

Q7.5: Do you think the Durham Police Department shares too much, too little, or about the right amount of information on social media?

		Bike/Pedestrian safety	Comments about living situation/ Riverwoods	Comments about survey	Concerns with bikes/ skateboards/ scooters	Concerns with pedestrians
Overall		1%	1%	2%	1%	2%
Durham	Downtown area	296		3%	3%	2%
Location	North of Main Street to border	0%	1%	2%	2%	
	East of Rt. 108. South of the Oyster River		1%	3%	1%	1%
	West of Rt. 108, South of Main St.	2%	1%	2%	1%	2%
	Other (Please specify)		5%			
Home	Ownhome	2%	0%	2%	1%	1%
	Renthome	1%		1%		1%
	Other		-7%			
UNH Student	Yes					
	No	1%	296	2%	1%	1%
Age	Under 30					
	30.39	3%		196	1%	1%
	40-49	2%			1%	2%
	50.53	1%	1%	2%	1%	3%
	60-69	294		496	146	
	70.75		2%	2%	2%	-1%
	BD and older		3%	2%	196	
Children	0	0%	.1%	296	1%	1%
	1	2%		1%	1%	2.96
	2	3%				2%
	3 or more	5%				5%
Gender	Fernale	1%	1%	2%	1%	1%
	Male	1%	3.%	2%	746	1%
Source	Mailed to Households	1%	1%	1%	2%	1%
	Town Emeil List	196	196	416	2%	196

Q7.6: Is there something we did not ask you that you would like the Durham Police to be aware of? (coded)

		DPD general compliments/ Thank you	Drug/Alcohol concerns	General bad driving concerns	Gun concerns	Issues with parked cars
Overall		7%	0%	2%	0%	0%
Durham	Downtown area	6%		296		
Location	North of Main Street to border	5%	1%	2%	0%	
	East of Rt. 108. South of the Oyster River	11%				195
	West of Rt. 108, South of Main St.	6%	0%	291	0%	0%
	Other (Please specify)	5%				
	Ownhome	296	0%	2%	0%	0%
Home	Renthome	3%			196	
	Other	399				
UNH Student	Tes	5%				
	No	2%	0%	1%	0%	0%
Age	Under 30	4%				
	30.39	4%		2%		
	40-49	6%		2%		195
	50-59	5%	1%	3%		
	60-69	9%	1%	1%	1%	1%
	70-75	676		2%	2%	
	IID and older	7%				
Children	0	7%	0%h	-196	0%	0%
	1	10%	2%	4%		2.96
	2	5%		2%		
	3 or more					
Gender	Ferrais	7%	0%	.1%	0%	0%
	Male	7%	0%	2%		0%
Source	Mailed to Households	6%		2%	0%	
	Town Email List	7%	196	198		198

Q7.6: Is there something we did not ask you that you would like the Durham Police to be aware of? (coded)

		issues with the DPD/policing	Noise/Litter/ Other general disturbances	Speeding concerns	Street/ Crosswalk lighting	Suggestions for service
Overall		4%	2%	5%	2%	3%
Durham	Downtown area	676	4%	496	3%	3%
Location	North of Main Street to border	2%	2%	6%	1%	3%
	East of Rt. 108, South of the Oyster River	3%	1%	2%	196	4%
	West of Rt. 108, South of Main St.	4%	09h	8%	2%	3%
	Other (Piezoe specify)	14%	5%		5%	576
	Ownhome	416	2%	5%	2%	3%
Home	Renthome	6%		3%	4%	4%
	Other	1%		3%		3%
UNH Student	Yes	1,0%			2.0%	10%
	No	4%	2%	5%	2%	3%
Age	Under 30	4%			.9%	13%
	30.39	7%	1%	7%	1%	67%
	40-49	59%	2%	.5%	216	
	50.59	3%	1%	5%	2%	4%
	60-69	576	4%	4%		2%
	70-75	3%	2%	6%	3%	5%
	IID and older	1%	2%	6%	3%	1%
Children	0	3%	295	6%	2%	3%
	1	5%	4%	4%	1%	2%
	2	416	2%	416	2%	3%
	3 or more	5%				
Gender	Ferrals	2%	2%	3%	2%	3%
	Male	576	2%	7%	2%	3%
Source	Mailed to Households	3%	2%	6%	2%	2%
	Town Emeil List	4%	3%	4%	2%	415

Q7.6: Is there something we did not ask you that you would like the Durham Police to be aware of? (coded)

07.6: Is there somethin	we did not ask you that y	you would like the Durh	am Police to be aware of? (coded)

		Suggestions for speed control/traffic management	Other	No comment/Unsure	N
Overall		3%	1%	66%	929
Durham	Downtown area	2%		62%	156
Location	North of Main Street to border	4%	1%	6/975	272
	East of Rt. 108, South of the Oyster River	1%		72%	190
	West of Rt. 108, South of Main St.	2%	.196	62%	248
	Other (Please specify)	9%		55%	22
Own/Rent	Ownhome	3%	2%	64%	771
Home	Rent home			74%	68
	Other	.1%		82%	71
UNH Student	Tes			0.5%	20
	No	2%	2%	66%	889
Age	Under 30			70%	23
	30-39	2%		59%	69
	40-49	2%		6.3%	- 96
	50-59	4%		66%	110
	60-69	2%	196	63%	169
	70.75	2%	2%	65%	194
	IID and older	2%		70%	88
Children	0	2%	295	67%	690
	1	2%		61%	82
	2	6%		67%	100
	3 or more	2.1%		74%	29
Gender	Fernals	2%	1%	69%	490
	Male	2%	0%	63%	379
Source	Mailed to Households	3%	2%	68%	586
	Town Emeil List	2%	296	62%	337

08.1: Where in Durham do you live?

		Downtown area	North of Main Street to border	East of Rt. 108, South of the Oyster River	West of Rt. 108. South of Main St.	Other (Please specify)	N
Overall		18%	31%	21%	28%	2%	889
Home	Ownhome	17%	20%	23%	29%	2%	756
	Renthome	28%	34%	12%	26%		65
	Other	18%	60%	5%	10%	7%	60
UNH Student	Yes	\$5%	30%	5%	10%		20
	No	17%	31%	4755	20%	3%	860
Age	Linder 30	45%	23%	9%	18%	5%	22
	30-39	28%	19%	16%	36%	2%	69
	40-49	14%	30%	23%	32%	2%	- 94
	50-59	21%	24%	30%	22%	3%	108
	60.65	21%	25%	26%	27%	2%	167
	70-79	12%	38%	16%	29%	.5%	188
	80 and older	. 9%	40%	20%	2996	2%	82
Children	0	17%	31%	22%	27%	2%	664
	1	22%	26%	19%	30%	4%	81
	2	16%	27%	22%	33%	296	100
	3 or more	21%	32%	21%	20%		19
Gender	Famalo	17%	31%	20%	2,8%	3%	475
	Male	17%	30%	23%	27%	2%	368
Source	Mailed to Households	17%	33%	21%	20%	256	554
	Town Email List	19%	26%	22%	27%	5%	335

Q8.2: Which best describes your living situation?

		Own home	Rent home	Other	N
Overall		85%	7%	0%	911
Durham	Downtown area	8194	12%	7%	156
Location	North of Main Street to border	78%	8%	13%	269
	East of Rt. 108. South of the Oyster River	94%	4%	2%	188
	West of Rt. 108, South of Main St.	9196	7%	2%	245
	Other (Piezze specify)	82%		18%	22
UNH Student	Yes	15%	75%	10%	20
	No	86%	6%	8%	883
Age	Under 30	17%	70%	13%	-23
	30-39	83%	14%	3%	69
	40-45	96%	2%	2%	- 54
	50-59	94%	5%	2%	110
	60-69	95%	3%	2%	109
	70-79	0.3%	6%	11%	191
	80 and older	67%	6%	27%	85
Children	ů.	81%	9%	9%	685
	1	95%	2%	2%	32
	2	58%	1%	2%	99
	3 or more	100%			19
Gender	Famala	42%	9%	9%	487
	Maie	67%	5%	2%	375
Source	Mailed to Households	80%	10%	10%	574
	Town Email List	93%	4%	4%	337

Q8.3: Are you a UNH student?

		Yes	No	N
Overall		2%	98%	910
Durham	Downtown area	7%	93%	354
Location	North of Main Street to border	2%	98%	270
	East of Rt. 108. South of the Oyster River	1%	99%	189
	West of Rt. 108, South of Main St.	199	99%	245
	Other (Please specify)		100%	22
Own/Rent	Ownhome	0%	100%	765
Home	Rent home	22%	78%	68
	Other	3%	97%	70
Age	Under 30	70%	30%	23
	30-39	1%	99%	69
	40-49		100%	95
	50-59		100%	109
	60-69		1,00%	167
	70-79	1%	99%	191
	80 and older	1%6	99%	86
Children	0	3%	97%	682
	1	195	99%	82
	2		100%	100
	3 or more		100%	19
Gender	Fertale	2%	98%	485
	Main	3%	97%	376
Source	Mailed to Households	3%	97%	576
	Town Email List	1%	99%	334

Q8.4: What is your age?

		Under 30	30-39	40-49	50-59	60-69	70-79	80 and older	N
Overall		3%	9%	13%	15%	23%	26%	12%	749
Durham	Downtown area	8%	15%	10%	10%	27%	17%	5%	129
Location	North of Main Street to border	2%	676	13%	12%	19%	33%	15%	218
	East of Rt. 108, South of the Oyster River	2%	7%	14%	21%	28%	1996	10%	156
	West of Rt. 108, South of Main St.	296	12%	14%	12%	22%	27%	12%	207
	Other (Please specify)	594	5%	-5%	15%	10%	50%	20%	20
Own/Rent	Ownhome	2%	9%	14%	16%	26%	25%	9%	631
Home	Renthome	30%	19%	4%	9%	9%	20%	9%	54
	Other	596	4%	4%	4%	5%	38%	41%	56
UNH Student	Tes	80%	57%				10%	5%	20
	No	2%	016	13%	15%	23%	26%	12%	720
Ovildren	0	4%	4%	3%	12%	29%	33%	15%	563
	1	1%	29%	32%	30%	. 7%	1%		73
	2		25%	52%	16%	1%	. 5%	1%	87
	3 or more		11%	63%	21%	5%			19
Gender	Fernale	3%	11%	12%	15%	20%	28%	13%	398
	Male	4%	6%	13%	14%	26%	26%	10%	325
Source	Mailed to Households	5%	6%	10%	14%	19%	27%	17%	437
	Town Email List	396	10%	16%	16%	28%	25%	4%	312

08.5: How many children under the age of 18 live in your household?

		0	1	2	3 or more	N
Overall		77%	516	33%	2%	892
Durham	Downtown area	75%	12%	20%	3%	153
Location	North of Main Street to border	79%	8%	10%	2%	263
	East of Rt. 108. South of the Oyster River	78%	8%	12%	2%	185
	West of Rt. 108, South of Main St.	74%	10%	3.4%	2%	243
	Other (Please specify)	75%	15%	20%		20
Dwn/Rent	Ownhome	74%	10%	13%	3%	751
Home	Renthome	96%	3%	1%		67
	Other	96%	3%	1%		67
UNH Student	Tes	95%	576			20
	No	77%	9%	12%	2%	863
Age	Under 30	96%	4%			23
	30-39	35%	30%	32%	2%	69
	40-49	36%	24%	47%	13%	.95
	50-59	64%	20%	13%	4%	110
	60-69	96%	3%	1%	1%	168
	70.75	97%	196	2%		192
	IID and older	99%		1%		85
Gender	Fernine	77%	10%	1195	196	483
	Male	78%	274	51%	3%	369
Source	Mailed to Households	01%	7%	3,1%	2%	567
	Town Email List	72%	13%	5.2%	3%	325

Q8.6: Which of the following best describes your gender?

		Female	Male	Transgender	Gender expensive	Prefer not to say	N
Overall		54%	42%	0%	0%	4%	907
Durham	Downtown area	54%	42%		176	4%	154
Location	North of Main Street to border	54%	41%			4%	270
	East of Rt. 108. South of the Oyster River	51%	46%	- 2%		3%	188
	West of Ht. 108, South of Main St.	56%	41%			3%	243
	Other (Please specify)	64%	32%			5%	22
	Ownhome	52%	43%	0%	0%	4%	761
	Rent tome	69%	30%			376	67
	Other	59%	38%			3%	71
UNH Student	Tes	50%	50%				20
	fao	54%	42%	0%	0%	-4%	878
Age	Under 30	48%	52%				23
	30-39	62%	30%		196	6%	69
	40-49	49%	45%			6%	- 94
	50.53	53%	43%			5%	110
	60-69	47%	51%			2%	168
	70-75	57%	43%				195
	IID and older	59%	39%	296		2%	87
Children	0	54%	42%	0%	0%	3%	684
	1	60%	38%			2%	82
	2	50%	42%			3%	99
	3 or more	37%	53%			11%	29
Source	Mailed to Households	55%	41%			4%	571
	Town Email List	52%	44%	0%	0%	4%	330

Appendix D: Survey Instruments Mailed Paper Version :

Durham P	olice De	partment	
Comn	unity Su	irvey	
As we conduct our eighth community sur a few minutes to complete this questionas the Town of Durham. Your input provide wishes of the community and allows us to recognize if these atti- policing services and to direct the Department as we strive to pr compassionate police services possible to the Durham communi- completely confidential, and your identity will not be known. Y need not answer every question. Please circle the response that I this paper survey or complete the online version using this link: hu QR code below. Please complete either the online or paper survey If you have any questions, please contact Captain Jack Dalton at 603-868-2324, UNH Survey Center Director Andrew Smith at Am 862-2226, or Matthew Demarest at Matthew.Demarest@unh.edu. Sincerely,	aire about your s an updated u itudes are chan ovide the mos ity. I want to a our participati best represents ps://tinyurl.cor by April 1*, 20 jdalton@ici.du	r perceptions of crim inderstanding of the aging. We use the re- t responsive, cost-ef- ssure you that your on in this survey is your opinion. You in <u>DurhamPDSurvey</u> 223.	ne and policing in perceptions and sults to enhance fficient, and answers are voluntary and you can either complete
Rene Kelley, Chief of Police			EIRGPA 47:
SECTION 1: How safe do you consider yourself in Durh	am?		
1.1 How safe do you consider yourself in Durham:	Not Sa	and a second	Very Safe
How safe do you feel at night in your home?	1	2	3
How safe do you feel walking at night in downtown Durham? How safe do you feel out alone at night walking in your immediate neighborhood?	1	2	3
How safe do you feel out alone during the day walking in your immediate neighborhood?	1	2	3
1.2 Do you think crime in Durham has increased, decreased, or stayed the same over the last 12 months?	1. Increased	2. Decreased	3. Stayed the same
1.3 Have you limited, changed, or curtailed your activities in Durham because you are concerned about crime?	1. Yes	2. No	
1.4 Do you feel that crime is such an issue in Durham	1. Yes	2. No	

	Not Concerned	Concerned	Very Concerned
Having your home burglarized	1	2	3
Walking within Durham	1	2	3
Bicycling in Durham	1	2	3
Driving through Durham	1	2	3
Children in danger	1	2	3
Children being exposed to drugs	1	2	3
Strangers lottering near your home	1	2	3
Illegal parking downtown	1	2	3
Illegal parking near your home	1	2	3
Illegal parking where you work	1	2	3
Illegal parking near public schools	1	2	3
Having your vehicle vandalized, broken into, or stolen	1	2	3



	Not Concerned		very Concerner
Having your home burglarized	l	2	3
Walking within Durham	1	2	3
Bicycling in Durham	1	2	3
Driving through Durham	1	2	3
Children in danger	1	2	3
Children being exposed to drugs	-	2	3
Strangers loitering near your home	1	2	3
Illegal parking downtown	1	2	3
Illegal parking near your home	11	2	3
Illegal parking where you work	-	2	3
Illegal parking where you work	1	2	3
Having your vehicle vandalized, broken into, or stolen	1	2	3
SECTION 4: To what extent do you believe the issues liste	d below are a pr Significant	Somewhat	ham? Insignificant
Car horns/stereos/alarms	1	2	3
Speeding cars/Screeching tires	1	2	3
llegal drug possession and use	1	2	3
Illegal dumping/littering	1	2	3
Loud music or other noise from homes	Í	2	3
Loud music or other noise from UNH facilities	1	2	3
Noisy neighbors	i	2	3
Parking/Traffic problems	1	2	3
Pedestrians crossing road outside of crosswalks	1	2	3
Cars not yielding to pedestrians	1	2	3
Cars not yielding to bicyclists	1	2	3
inadequate bicycle signage and roadway markings	1	2	3
Bicyclists riding on sidewalks	1	2	3
Inadequate street lighting	1	2	3
Public drinking/intoxication	1	2	3
Stray/Barking dogs	1	2	3
	-	2	3
Trespassing upon your property Unsupervised children	1		3
Vandalism/Graffiti	1	2 2	3
		2	3
Youths/UNH students "hanging around," blocking streets,	1 1	4	3
idewalks, businesses			3
Skateboarding on streets, sidewalks, parking lots	1	2	3
Internet/Computer "scams"/crimes Telephone "scams"/crimes	1		3
	1	2	3
Scooterists and/or bicyclists not following traffic laws or driving in in unsafe manner		4	,

The unie it look was about
 They never came.

SECTION 6: Overall perception of the Durham Police D 6.1 Is the Durham Police Department responsive to your needs?	epartment	I. Yes	2. N	o	
6.2 Would you besitate to call the Durham Police Department for a 1. Yes → Why? 2. No	issistance?				
6.3 Overall, how well do you feel the Durham Police Department of 1. Excellent 2. Good 3. Fair	loes in provi	ding service 4. Poor		munity? 5. Very	Poor
6.4 Overall, how do you feel the Durham Police Department does 1. Excellent 2. Good 3. Fair	with commu	aity outreach 4. Poor		5. Very	Poor
SECTION 7: Topical issues 7.1 How much do you agree with each statement below?	Strongly Disagree	Disagree	Neutral	Agree	Strongly Agree
Speed tables should be used as a traffic calming method	1	2	3	4	5
Stop signs should be used as a traffic calming method	1	2	3	4	5
Where possible, round-abouts should be used instead of signaled intersections	1	2	3	4	5
The Durham Police are honest and ethical when dealing with you	1	2	3	4	5
The Durham Police show concern for your rights as a member of the community	1	2	3	4	5
The Durham Police show a real interest in being fair when making decisions that affect you	1	2	3	4	5
The Town of Durham is working diligently to address the safety needs of bicyclists	1	2	3	4	5
7.3 The Durham Police Department will receive \$3,399,265 from t total budget. Do you feel this is too much, too little, or about the 1. Too much 2. About the right amount		int?	on't know/?		% of the
7.4 Where do you most often get information about the Town of D 1. Friday Updates 3. Local paper (Foster's Daily Democrat)		al media (Fr	acebook, In	stagram, '	Twitter)
7.5 Do you think the Durham Police Department shares too much,		81 m w	ht amount o	of inform	ation on
social media? 1. Too much 2. About the right amount	3. Too lit		on't know/?		
Is there something we did not ask you that you would like	the Durha	m Police to	o be aware	e of?	
3. East of Rt. 108 and South of the Oyster River 4. We		and South	of Main Stre		nd Dover
8.5 How many children under the age of 18 live in your household	?	- 72		al i	P.()
8.6 Which of the following best describes your gender? 1. Female 2. Male 3. Transgender 4. Gender expansiv	e 5. Prefer	not to say	1-5	Mar -	303

Online Qualtrics Version :

Arrest wine Fee Andrew Server Surfaces University of New Hampshire Consent **Durham Police Department Community Survey** As we conduct our eighth community survey, I would sincerely appreciate it if you could take a few minutes to complete this questionnaire about your perceptions of prime and policing in the Town of Durham. Your input provides an updated understanding of the perceptions and wishes of the community and allows us to recognize if these stilludes are changing. We use the results to enhance policing services and to direct the Department as we shive to provide the most responsive, cost-efficient, and compassionate police services possible to the Durham community. I want to assure you that your answers are completely confidential, and your identity will not be known. Your participation in this survey is voluntary and you need not answer every question. Please select the response that best represents your opinion. You can either complete this online survey or complete the paper version you may have received in the mail. Please complete either the online or paper survey by April 1st, 2023. If you have any questions, please contact Captain Jack Dalton at jdahon@ci.durham.nh.ua or at 603-868-2324, UNH Survey Center Director Andrew Smith at Andrew Smith@unh.edu or at 603-862-2226, or Matthew Demarest al Matthew Demarest@unh.edu High Farth and quadrate star-Gel All Andreas Manager Andreas Andreas Constanting and program (Constanting and Constanting and Cons 1723.438 PM Guatros Survey Software Sincerely, Rane Kelley, Chief of Police Simply click "Begin" below to start. VERSION Did you already complete the paper version of the Durham Police Department Community Survey that came in the mail and send it back to the University of New Hampshire Survey Certer? (Respondents should only complete one version of this survey) O Yes O No. SECTION 1: How safe do you consider yourself in Durham? How safe do you consider yourself in Durham: Not Safe Safe Vary Safe How safe do you feel at 0 0 0 night in your home? How safe do you feel walking at night in downtown Durtsem? 0 0 0 https://anh.apt.gaathus.com/of_athics/and/backu/Apa/Settorme/First/Fernine/Contentian-wyD-Dr., dtu/Statiof of Drivel & Content_Encer/D-UR_ased/Tetranol.Com

218

1.16

316

0703.409.7%	Guatron Survey Schwere					
		Not.Safe	Safe	Very.Safe		
	How safe do you feel out alone at night walking in your immediate neighborhood?	0	0	0		
	How safe do you feel out alone during the day waiking in your immediate resignborhood?	0	0	0		
	Do you think crime in Durh months?	m has increased, de	creased, or stayed th	e same over the last 12		
	O tecreased O Decreased O Stayed the same					
	Have you limited, changed, about crime?	or curtailed your acti	vities in Durham beca	use you are concerned		
	O Yes					
	O No					
		1000	n that way have even	fared maxima?		
	Do you feel that crime is su	ch an assue in Durhar	to crass hore counse course	manage and an the second		
	O Yes	ch an lasue in Durhar	ti tini pot rare con	and a second		

3T(25, 4:06 PM

Qualitiza Sucrey Scheare

SECTION 2: How concerned are you about the following situations in Durham during day-time hours?

How concerned are you about the following situations in Durham during day-time hours?

	Not Concerned	Concerned	Very Concerned
Having your home burglarized	0	0	0
Welking within Durham	0	0	0
Bicycling in Durham	0	0	0
Driving through Durham	0	0	0
Children in danger	0	0	0
Children being exposed to druge	0	0	0
Strangers loitering near your home	0	0	0
lilegal parking downtown	0	0	0
Illegal parking near your home	0	0	0
Regal parking where you work	0	0	0
Illegal parking near public schools	0	0	0
Having your vehicle vandalized, broken into, or stolen	0	0	0

SECTION 3: How concerned are you about the following situations in Durham during night-time hours?

High Auth and particle and Gibble Books Aper Carllon any Protifice and Content Encourse Conte

516

5723,438PM

57/23, 4.08 PM

Qualitie Survey Selfware

How concerned are you about the following aituations in Durham during night-time hours?

	Not Concerned	Concerned	Very Concerned
Having your home burglarized	0	0	0
Walking within Durthern	0	0	0
Bicycling in Durham	0	0	0
Driving through Durham	0	0	0
Children in danger	0	0	0
Children being exposed to druge	0	0	0
Strangers lotering near your home	0	0	0
Tiegal parking downtown	0	0	0
Begal parking near your home	0	0	0
Begal parking where you work	0	0	0
Regal parking near public schools	0	0	O
Having your vehicle vandalized, broken into, or stolen	0	0	0

SECTION 4: To what extent do you believe the issues listed below are a problem in Durham?

To what extent do you believe the issues listed below are a problem in Durham?

Inge Ante and gallers con GEddlander Berle AperGeberreyProfilement Contestioner/E-1/_dEDWFdTCh1EEContest_tear/E-UR_boat/MayerType

	9	unitries Survey Suffering	
	Significant	Somewhat	Insignificant
Car homs/stereos/alarms	0	0	0
Speeding cars/Screeching lires	0	0	0
llegal drug possession and use	0	0	0
Regal dumping/littering	0	0	0
Loud music or other noise from homes	0	0	0
Loud music or other noise from UNH facilities	0	0	0
	Significant	Somewhat	Insignificant
Noisy neighbors	0	0	0
Parking/Traffic problems	0	0	0
Pedestrians crossing road outside of crosswalka	0	0	0
Care not yielding to pedestrians	0	0	0
Cars not yielding to bicyclists	0	0	0
Inadequate bicycle signage and roadway markings	0	0	0
	Significant	Somewhat	Insignificant
Bicyclists riding on sidewalks	0	0	0
Inadequate street lighting	0	0	0

htps://unh.acf.guatrics.com/06/dtfsector/80c/au/GedurveyProtPreviewTconext/arwyD-5V_d5/2019/d*On/2682/anext_arwyD-6R_joint*NAva12pc

0.96

1703-494 M

		vetros Jurvey Buffeere	
	Significant	Somewhitt	Insignificant
Public drinking/intexication	0	0	0
Stray/Barking dogs	0	0	0
Trespassing upon your property	0	0	0
Unsopervised children	O	O	O
Vandalism/Graffiti	0	0	0
Youtha/UNH students "hanging around," blocking streets, aldewalks, businesses	0	0	0
Skateboarding on streets, sidewalks, parking lots	0	0	0
Internet/Computer "scame"/crimes	0	0	0
Telephone 'scams'/orimes	0	0	0
Scooterists and/or bicyclists not following traffic laws or driving in an unsafe manner	0	0	0

SECTION 5: Experience with the Durham Police Department

Have you had any contact with the Durham Police Department in the past three years?

O Yes

O No

Mps hash ant spatiates consignated on Books AperGettioneyPhothesian/ContactDuracyDettic #5129487/1701x826Context, lossy3Det31, seal 1946 or 62per

5703,408 PM

Qualities havey Software

Were you treated professionally, with dignity and respect?

O Yes O No

If you called the Durham Police for any reason in the past three years, how quickly did they respond?

O They responded faster than I expected.

- O The time it took was about right.
- O They responded too slowly.
- O They never came.

SECTION 6: Overall perception of the Durham Police Department

is the Durham Police Department responsive to your needs?

O Yes O No

Would you hesitate to call the Durham Police Department for assistance?



Hps/weart.pathscom/QEMEader/BoltsAps/SelfureyPrePreime/ContentiureyD-Br_dS2MMF470113E&ContentAraryD-LR_biol/10Aps/Spa

NT03, 4:04 PM	Qualitize Survey Surfaces
	Why would you hesitate to call the Durham Police Department?
	Overall, how well do you feel the Durham Police Department does in providing services to the community?
	O Excellent
	O Good
	O Fair
	O Poor
	O Very Poor
	Overall, how do you feel the Durham Police Department does with community outreach?
	O Excellent
	O Good
	O Fair
	O Pour
	O Very Poor

SECTION 7: Topical issues

How much do you agree with each statement below?

Hips hart and patters son OEstEactor Biolising and elisions/Professor/Contectionsy/D-Dr., dis2948F4101x0E8Contect.tearyD-CR, biol/194yac12pc

\$7.25, 4.00 PM		Guttes Survey Sufferen				
		Strongly Disagree	Disegree	Nestral	Agree	Strongly Agree
	Speed tables should be used as a traffic calming method	0	0	0	0	0
	Stop signs should be used as a traffic calming method	0	0	0	0	0
	Where possible, round- abouts should be used instead of signaled intersections	0	0	0	0	0
	The Darham Police are honest and ethical when dealing with you	0	0	0	0	0
	The Darham Police show concern for your rights as a member of the community	0	0	0	0	0
	The Duthern Police show a real interest in being fair when making decisions that affect you	0	0	0	0	0
	The Town of Durtham is working diligently to address the safety needs of bicycliste	o	0	0	0	0

There are several new student apartment complexes in the community. In your opinion, did they improve the look and feel of downtown Durham, worsen the look and feel of downtown Durham, or did it make little difference?

- O improve
- O Worser

International publics constrained and an international particular international Contestional Contesti

1016

11/16

57.23, 4.08,9%	Quatrice Survey Butware
	O Make little difference
	The Durham Police Department will receive \$3,399,265 from the Town of Durham's general
	fund, about 19% of the total budget. Do you feel this is too much, too little, or about the right
	amount?
	O Too much
	About the right amount
	O Too little
	O Don't know/Not sure
	Where do you most often get information about the Town of Durham?
	O Friday Updates
	O Social media (Facebook, Instagram, Twitter)
	O Local paper (Foster's Daily Democrat)
	O Other
	Do you think the Durham Police Department shares too much, too little, or about the right
	amount of information on social media?
	O Too much
	O About the right amount
	O Too little
	O Don't know/Not sure
htps://urb.act.guat	nn om SEddacton Biologija, Sediur ve ProPresen Contectiureg D-SV _dUDNEF (1011)EEContect, bray E-UR _beel 1Neps T2pp
5/103, 4 05 PM	Qualities Entropy Enforces

SECTION 8: Residential status

Where in Durham do you live? (See map below)



O 1. Downtown area

- O 2. North of Main Street to the border of Madbury and Dover
- O 3. East of Rt. 108 and South of the Oysler River (Durham Point Rd., Stagecoach, etc.)
- O 4. West of RI. 108 and South of Main Street (Faculty area, Packers Falls, etc.)
- 0 Other (Please specify):

Which best describes your living situation?

- O Own home O Rent home

https://activacians/0E85ectors/Books/ac5ec5ector/Indfances/Contectionary/D=5/_200244014/Contectionary/D=04_peed/%AutoTgs

1216

5/7/23, 4:08 PM	Qualities Burvey Software
	O Live in UNH dorm
	O Other
	Are you a UNH student?
	O Yes
	O No
	What is your age?
	How many children under the age of 18 live in your household?
	Which of the following best describes your gender?
	O Female
	O Male
	O Transgender
	O Gender expansive
	O Prefer not to say

End

Is there something we did not ask you that you would like the Durham Police to be aware of?

High Faith and quarters consolidation for the Aper Default of Printmeners Contraction regional Contract Line (D-UR) and Physics Con-

\$1703,456 PM

Guelrox Survey Sufeare

You have now completed this survey on the Durham Police Department. Your participation is greatly appreciated. If you wish to review or change any of your selections, please click "Back" below to return to previous pages. If you are satisfied with your responses, please click "Submit" below to record your responses. Thank you very much for your participation.

Powered by Qualities





8 Newmarket Road Durham, NH 03824 Tel: 603-868-5571 Fax: 603-868-1858 www.ci.durham.nh.us

AGENDA ITEM: **#11***TS*

DATE: September 11, 2023

COUNCIL COMMUNICATION

- **INITIATED BY:** Jim Rice, Assessor
- AGENDA ITEM: PUBLIC HEARING AND ACTION ON ORDINANCE #2023-07 AMENDING SECTION 132-1 "BLIND EXEMPTION" AND SECTION 132-2 "DISABLED EXEMPTION" AND SECTION 132-3 "ELDERLY EXEMPTION", CHAPTER 132 "TAX EXEMPTIONS AND CREDITS" OF THE DURHAM TOWN CODE RELATING TO EXEMPTION AMOUNTS, INCOME THRESHOLDS, AND ASSET LIMITS.
- **CC PREPARED BY:** Jim Rice, Assessor
- **<u>CC PRESENTED BY:</u>** Todd Selig, Town Administrator Jim Rice, Assessor

AGENDA DESCRIPTION:

At the Town Council meeting on July 17, 2023, Assessor Jim Rice gave a presentation regarding the income threshold, asset limits and exemption amounts for the Blind, Disabled and Elderly Exemptions. At the end of the presentation, the Council held a discussion on this matter and asked that Mr. Rice bring back for the Council's review and consideration an ordinance to amend Sections 132-1, 132-2, and 132-3 of the Durham Town Code relating to the blind, disabled and elderly exemptions.

As a result, the Assessor is recommending that amendments be made only for the blind exemption; the disabled income thresholds, asset limit and exemption amount; and the elderly income thresholds and exemption amounts. No amendments are recommended for the elderly asset limits as they are consistent with the overall average when compared to neighboring municipalities.

The Assessor recommends the following amendments:

Council Communication, 9/11/2023 Ordinance #2023-07 Page 2

Ordinance 132-1: Blind Exemption per RSA 72:37 – amend the following: Exemption amount from \$30,000 to \$37,000.

Ordinance 132-2: Disabled Exemption per RSA 72:37-b - amend the following: Exemption amount from \$110,000 to \$175,000.

Income Limits:

Single Person from \$38,000 to \$47,000 Married Person from \$52,000 to \$65,000

And net assets not in excess of \$200,000, excluding the value of the person's residence.

Ordinance 132-3: Elderly Exemption per RSA 72:39-a – amend the following:

Exemption Amounts:

Age 65-74 from \$125,000 to \$175,000 Age 75-79 from \$175,000 to \$225,000 Age 80+ from \$225,000 to \$275,000

Income Limits:

Single Person from \$38,000 to \$47,000 Married Person from \$52,000 to \$65,000

LEGAL AUTHORITY:

72:39-b Procedure for Adoption and Modification of Elderly Exemption. –

I. A town or city may adopt or modify elderly exemptions by the procedure in RSA 72:27-a.

II. An elderly exemption, based on assessed value for qualified taxpayers, may be granted for a different dollar amount determined by the town or city, to a person 65 years of age up to 75 years, to a person 75 years of age up to 80 years, and to a person 80 years of age or older. To qualify, the person must have been a New Hampshire resident for at least 3 consecutive years, own the real estate individually or jointly, or if the real estate is owned by such person's spouse, they must have been married to each other for at least 5 consecutive years. In addition, the taxpayer must have a net income in each applicable age group of not more than a dollar amount determined by the town or city of not less than \$13,400 or, if married, a combined net income of not more than a dollar amount determined by the town or city of not less than \$20,400; and own net assets not in excess of a dollar amount determined by the town or city of not less than \$35,000 excluding the value of the person's residence or, if married, combined net assets not in excess of a dollar amount determined by the town or city of not less than \$35,000 excluding the value of the residence. Under no circumstances shall the amounts of the exemption for any age category be less than \$5,000. The combined net asset amount for married persons shall apply to a surviving spouse until the sale or transfer of the property by the surviving spouse or until the remarriage of the surviving spouse.

Council Communication, 9/11/2023 Ordinance #2023-07 Page 3

At its meeting on August 14, 2023, the Town Council moved this ordinance on First Reading and scheduled a Public Hearing for its meeting on Monday, September 11, 2023. A Public Hearing notice was published in *Foster's/Seacoast Online* on Friday, August 25, 2023. The notice was also posted on the outside bulletin board at the Town Hall, as well as at the Durham Public Library and Department of Public Works.

LEGAL OPINION:

N/A

FINANCIAL DETAILS:

As described in the proposed ordinance.

SUGGESTED ACTION OR RECOMMENDATIONS:

MOTION #1

The Durham Town Council hereby OPENS the Public Hearing on (as proposed) (as amended) Ordinance #2023-07 amending Section 132-1 "Blind Exemption", Section 132-2 "Disabled Exemption" and Section 132-3 "Elderly Exemption", Chapter 132 "Tax Exemptions and Credits" of the Durham Town Code relating to exemption amounts, income thresholds, and asset limits.

MOTION #2

The Durham Town Council hereby CLOSES the Public Hearing on (as proposed) (as amended) Ordinance #2023-07 amending Section 132-1 "Blind Exemption", Section 132-2 "Disabled Exemption" and Section 132-3 "Elderly Exemption", Chapter 132 "Tax Exemptions and Credits" of the Durham Town Code relating to exemption amounts, income thresholds, and asset limits.

MOTION #3

The Durham Town Council hereby ADOPTS (as proposed) (as amended) Ordinance #2023-07 amending Section 132-1 "Blind Exemption", Section 132-2 "Disabled Exemption" and Section 132-3 "Elderly Exemption", Chapter 132 "Tax Exemptions and Credits" of the Durham Town Code relating to exemption amounts, income thresholds, and asset limits.

ORDINANCE #2023-07 OF DURHAM, NEW HAMPSHIRE

Amending Section 132-1 Blind Exemption, Section 132-2 "Disabled Exemption" and Section 132-3 "Elderly Exemption", Chapter 132 "Tax Exemptions and Credits" of the Durham Town Code Relating to Exemption Amounts, Income Thresholds, and asset Limits.

WHEREAS, the Town of Durham has reviewed, per RSA 72:37, the total exemption amount pertaining to Section 132-1 Blind Exemption of the Durham Town Code and determined that this section should be amended. The Ordinance was last amended on 10/8/03; and

WHEREAS, the Town of Durham has reviewed, per RSA 72:37-b, the total exemption amount, the income threshold, and asset limits pertaining to Section 132-2 **Disabled Exemption** of the Durham Town Code and determined that this section *should* be amended. The Ordinance was last amended on 04/03/2017; and

WHEREAS, the Town of Durham has reviewed, per RSA 72:39-a, the total exemption amount and the income threshold pertaining to Section 132-3 Elderly Exemption of the Durham Town Code and determined that this section <u>should</u> be amended. The asset limits pertaining to Section 132-3 Elderly Exemption <u>should not</u> be amended. The Ordinance was last amended on 04/03/2017; and

WHEREAS, at its meeting on August 14, 2023, the Town Council moved this ordinance on First Reading and scheduled a Public Hearing for its meeting on Monday, September 11, 2023. A Public Hearing notice was published in the *Foster's/Seacoast Online* on Friday, August 25, 2023. The notice was also posted on the outside bulletin board at the Town Hall, as well as at the Durham Public Library and Department of Public Works.

NOW, THEREFORE BE IT RESOLVED that the Durham Town Council, the governing and legislative body of the Town of Durham, New Hampshire does hereby adopt Ordinance #2023-07 and does hereby amend Sections 132-1 "Blind Exemption" and 132-2 "Disabled Exemption" and 132-3 "Elderly Exemption" of the Durham Town Code relating to amounts, income thresholds, and asset limits. Wording to be deleted is annotated with strikeout type. New wording is annotated with <u>underscoring</u>.

Ordinance #2023-07 – Tax Exemptions Page 2

132-1. Blind Exemption

Every inhabitant who is legally blind as determined by the Blind Services Program, Bureau of Vocational Rehabilitation, Department of Education shall be exempt each year on the assessed value, for property tax purposes, of his or her residential real estate to the value of **\$30,000.00**. **\$37,000.00**

132-2. Disabled Exemption

A. Any person who is eligible under Title II or Title XVI of the Federal Social Security Act for benefits to the disabled shall receive a yearly exemption in the amount of **\$110,000.00**. **\$175,000.00**

B. The exemption in paragraph A may be applied only to property which is occupied as the principal place of abode by the disabled person. The exemption may be applied to any land or buildings appurtenant to the residence or to manufactured housing if that is the principal place of abode.

C. To qualify for this exemption, the person must have been a New Hampshire resident for at least 5 years and own and occupy the real estate individually or jointly, or if the real estate is owned by a spouse, they must have been married for at least 5 years. In addition, the taxpayer must have a net income of not more than \$38,000.00 \$47,000.00 or, if married, a combined net income of not more than \$52,000.00 \$65,000.00; and own net assets not in excess of \$155,000.00 \$200,000.00, excluding the value of the person's residence.

132-3. Elderly Exemption

- A. Any person who is eligible under this section shall receive a yearly exemption as follows: For a person 65 years of age up to 75 years, the exemption shall be \$125,000.00 \$175,000.00 for a person 75 years of age up to 80 years, the exemption shall be \$175,000.00 \$225,000.00; for a person 80 years of age or older, the exemption shall be \$225,000.00. \$275,000.00
- B. No exemption shall be allowed unless the person applying therefore:
 - (1) Has resided in New Hampshire for at least 3 years preceding April1 in the year in which the exemption is claimed.
 - (2) Has a net income of not more than \$38,000.00 \$47,000.00 or, if married, a combined net income of less than \$52,000.00. \$65,000.00 The net income shall be determined by deducting from all moneys received, from any source including social security or pension payments, the amount of any of the following or the sum thereof:
 - (a) Life insurance paid on the death of an insured;
 - (b) Expenses and costs incurred in the course of conducting a business enterprise;
 - (c) Proceeds from the sale of assets.
 - (3) Owns net assets not in excess of \$200,000.00, excluding the value of

the person's actual residence and the land upon which it is located up to the greater of 2 acres or the minimum single family residential lot size specified in Chapter 175 of this Code. "Net assets" means the value of all assets, tangible and intangible, minus the value of any good faith encumbrances. "Residence" means the housing unit, and related structures such as an unattached garage or woodshed, which is the person's principal home, and which the person in good faith regards as home to the exclusion of any other places where the person may temporarily live. "Residence" shall exclude attached dwelling units and unattached structures used or intended for commercial or other nonresidential purposes.

- C. Additional requirements for an exemption shall be that the property is:
 - (1) Owned by the resident; or
 - (2) Owned by a resident jointly or in common with the resident's spouse, either of whom meets the age requirement for the exemption claimed; or
 - (3) Owned by a resident jointly or in common with a person not the resident's spouse, if the resident meets the applicable age requirement for the exemption claimed; or
 - (4) Owned by a resident, or the resident's spouse, either of whom meets the age requirement for the exemption claimed, and when they have been married to each other for at least 5 years.

PASSED AND ADOPTED by the Town Council of the Town of Durham this <u>11th</u> day of <u>September, 2023</u> by <u>affirmative votes</u>, <u>negative votes</u>, and <u>stentions</u>.

Sally Needell, Chair Durham Town Council

ATTEST:

Rachel Deane, Town Clerk/Tax Collector



TOWN OF DURHAM

8 Newmarket Road Durham, NH 03824 Tel: 603-868-5571 Fax: 603-868-1858 www.ci.durham.nh.us

> AGENDA ITEM: #12 TS DATE: September 11, 2023

COUNCIL COMMUNICATION

INITIATED BY: Durham Town Council

AGENDA ITEM: APPROVE THE TOWN COUNCIL MEETING MINUTES FOR AUGUST 14, 2023

<u>CC PREPARED BY:</u> Karen Edwards, Administrative Assistant

PRESENTED BY: Todd Selig, Administrator

AGENDA DESCRIPTION:

Attached for the Council's review and approval are the minutes for the meeting held on August 14, 2023. Please call or email Karen Edwards with any grammatical/spelling changes prior to the meeting. Discussion at Monday evening's meeting should be limited only to substantive changes.

LEGAL AUTHORITY:

RSA 91-A:2 (II) specifies what must be contained in minutes of public meetings:

"Minutes of all such meetings, including names of members, persons appearing before the bodies or agencies, and a brief description of the subject matter discussed and final decisions, shall be promptly recorded and open to public inspection not more than 5 business days after the public meeting, except as provided in RSA 91-A:6, and shall be treated as permanent records of anybody or agency, or any subordinate body thereof, without exception."

LEGAL OPINION:

N/A

FINANCIAL DETAILS:

N/A

SUGGESTED ACTION OR RECOMMENDATIONS:

MOTION:

The Durham Town Council does hereby approve the Town Council meeting minutes for August 14, 2023 (as presented/as amended).